

Affiliated to

DR. A.P.J. ABDUL KALAM TECHNICAL UNIVERSITY, LUCKNOW



Evaluation Scheme & Syllabus

For

Bachelor of Technology Computer Science and Engineering (Artificial Intelligence) First Year

(Effective from the Session: 2022-23)

Bachelor of Technology Computer Science and Engineering (Artificial Intelligence) <u>EVALUATION SCHEME</u>

SEMESTER-I

Sl.	Subject Subject		Periods		Evaluation Scheme			End Semester		Total	Credit		
No.	Codes	,	L	T	P	CT	TA	TOTAL	PS	TE	PE		
	3 WEEKS COMPULSORY INDUCTION PROGRAM												
1	AAS0104	Mathematical Foundations-I	3	1	0	30	20	50		100		150	4
2	AEC0101	Basic Electrical and Electronics Engineering.	3	1	0	30	20	50		100		150	4
3	ACSE0101	Problem Solving using Python	3	0	0	30	20	50		100		150	3
4	AASL0101	Professional Communication	2	0	0	30	20	50		100		150	2
5	AEC0151	Basic Electrical and Electronics Engineering Lab	0	0	2				25		25	50	1
6	ACSE0151	Problem Solving using Python Lab	0	0	2				25		25	50	1
7	AASL0151	Professional Communication Lab	0	0	2				25		25	50	1
8	AME0152	Engineering Graphics & Solid Modelling	0	0	3				25		25	50	1.5
9		MOOCs (For B.Tech. Hons. Degree)											
		TOTAL										800	17.5

List of MOOCs (Coursera) Based Recommended Courses for First Year (Semester-I) B. Tech Students

S. No.	Subject Code	Course Name	University / Industry Partner Name	No of Hours	Credits
1	AMC0001	Introduction to Artificial Intelligence (AI)	IBM	9	0.5
2	AMC0004	Python Basics	University of Michigan	36	3

Abbreviation Used:-

L: Lecture, T: Tutorial, P: Practical, CT: Class Test, TA: Teacher Assessment, PS: Practical Sessional, TE: Theory End Semester Exam., PE: Practical End Semester Exam.

Bachelor of Technology Computer Science and Engineering (Artificial Intelligence) <u>EVALUATION SCHEME</u>

SEMESTER-II

Sl.	Subject	Subject	P	Periods		Evaluation Scheme			End Semester		Total	Credit	
No.	Codes	3	L	T	P	CT	TA	TOTAL	PS	TE	PE	_ 5 0001	
1	AAS0204	Mathematical Foundations - II	3	1	0	30	20	50		100		150	4
2	AAS0201A	Engineering Physics	3	1	0	30	20	50		100		150	4
3	ACSE0203	Design Thinking-I	3	1	0	30	20	50		100		150	4
4	ACSE0202	Problem Solving using Advanced Python	3	1	0	30	20	50		100		150	4
5		Foreign Language*	2	0	0	30	20	50		50		100	2
6	AAS0251A	Engineering Physics Lab	0	0	2				25		25	50	1
7	ACSE0252	Problem Solving using Advanced Python Lab	0	0	2				25		25	50	1
8	AME0251	Digital Manufacturing Practices	0	0	3				25		25	50	1.5
9		MOOCs (For B.Tech. Hons. Degree)											
		TOTAL										850	21.5

*Foreign Language:

- 1. AASL0202 French
- 2. AASL0203 German
- 3. AASL0204 Japanese

List of MOOCs (Coursera) Based Recommended Courses for First Year (Semester-II) B. Tech Students

S. N	o. Subject Code	Course Name	University / Industry Partner Name	No of Hours	Credits
1	AMC0012	Human Centered Design for Inclusive Innovation	University of Toronto	14	1
2	AMC0013	Python for Data Science, AI & Development	IBM	17	1

PLEASE NOTE:-

• Internship (3-4 weeks) shall be conducted during summer break after II semester and will be assessed during III semester

Abbreviation Used:-

L: Lecture, T: Tutorial, P: Practical, CT: Class Test, TA: Teacher Assessment, PS: Practical Sessional, TE: Theory End Semester Exam., PE: Practical End Semester Exam.

AICTE Guidelines in Model Curriculum:

A student will be eligible to get Under Graduate degree with Honours only, if he/she completes the additional MOOCs courses such as Coursera certifications, or any other online courses recommended by the Institute (Equivalent to 20 credits). During Complete B.Tech. Program Guidelines for credit calculations are as follows.

1.	For 6 to 12 Hours	=0.5 Credit
2.	For 13 to 18	=1 Credit
3.	For 19 to 24	=1.5 Credit
4.	For 25 to 30	=2 Credit
5.	For 31 to 35	=2.5 Credit
6.	For 36 to 41	=3 Credit
7.	For 42 to 47	=3.5 Credit
8.	For 48 and above	=4 Credit

For registration to MOOCs Courses, the students shall follow Coursera registration details as per the assigned login and password by the Institute these courses may be cleared during the B. Tech degree program (as per the list provided). After successful completion of these MOOCs courses, the students shall provide their successful completion status/certificates to the Controller of Examination (COE) of the Institute through their coordinators/Mentors only.

The students shall be awarded Honours Degree as per following criterion.

- i. If he / she secures 7.50 as above CGPA.
- ii. Passed each subject of that degree program in the single attempt without any grace.
- iii. Successful completion of MOOCs based 20 credits.

B. TECH FIRST YEAR						
Course Code	AAS0104	L	T	P	Credit	
Course Title	Mathematical Foundations - I	3	1	0	4	
Convers shipsting TI 1: / Cd: : / C II: / d 1 / /d						

Course objective: The objective of this course is to familiarize the graduate engineers with techniques in linear algebra, differential calculus-I, differential calculus-II and vector space. It aims to equip the students with standard concepts and tools from intermediate to advanced level that will enable them to tackle more advanced level of mathematics and applications that they would find useful in their disciplines.

Pre-requisites: Knowledge of Mathematics upto 12th standard.

Course Contents / Syllabus

UNIT-I Matrix Algebra

8 hours

Types of Matrices: Symmetric, Skew-symmetric and Orthogonal Matrices; Complex Matrices, Inverse and Rank of matrix using elementary transformations, System of linear equations, Characteristic equation, Cayley-Hamilton Theorem and its application, Eigen values and eigenvectors, Diagonalisation of a Matrix.

UNIT-II Vector Space

10 hours

Vector spaces, basis, dimension, linear transformations, rank and nullity theorem, inner product spaces and Orthogonalization.

UNIT-III Differential Calculus-I

8 hours

Successive Differentiation (nth order derivatives), Leibnitz theorem and itsapplication, Asymptotes, Curve tracing: Cartesian and Polar co-ordinates, Partial derivatives, Total derivative, Euler's Theorem for homogeneous functions.

UNIT-IV Differential Calculus-II

8 hours

Taylor and Maclaurin's theorems for a function of one and two variables, Jacobians, Approximation of errors. Maxima and Minima of functions of several variables, Lagrange Method of Multipliers.

UNIT-V Aptitude-I

8 hours

Simplification , Percentage , Profit, loss & discount , Average, Number & Series, Coding & decoding

Course outcome: After completion of this course students are able to:

CO 1	Apply the concept of matrices to solve linear simultaneous equations and linear	K ₃
	transformation.	
CO 2	Explain the concept of vector space, linear transformation and orthogonalization.	K ₂
CO 3	Apply the concept of successive differentiation and partial differentiation to solve	K_3
	problems of Leibnitz theorems and total derivatives.	
CO 4	Apply partial differentiation for evaluating maxima, minima, series and Jacobians.	K ₃
CO 5	Solve the problems of Profit, Loss, Number & Series, Coding & decoding.	K ₃

Text books:

- (1) B. V. Ramana, Higher Engineering Mathematics, Tata Mc Graw-Hill Publishing Company Ltd..
- (2) B. S. Grewal, Higher Engineering Mathematics, Khanna Publisher.
- (3) R K. Jain & S R K. Iyenger, Advance Engineering Mathematics, Narosa Publishing House.

Reference Books:

- (1) E. Kreyszig, Advance Engineering Mathematics, John Wiley & Sons.
- (2) Peter V. O'Neil, Advance Engineering Mathematics, Thomson (Cengage) Learning.
- (3) Maurice D. Weir, Joel Hass, Frank R. Giordano, Thomas, Calculus, Eleventh Edition, Pearson.
- (4) D. Poole, Linear Algebra: A Modern Introduction, 2nd Edition, Brooks/Cole.
- (5) Ray Wylie C and Louis C Barret, Advanced Engineering Mathematics, Tata Mc-Graw-Hill; Sixth Edition.
- (6) Veerarajan T., Engineering Mathematics for first year, Tata McGraw-Hill, New Delhi.
- (7) P. Sivaramakrishna Das and C. Vijayakumari, Engineering Mathematics, 1st Edition, Pearson India Education Services Pvt. Ltd
- (8) Advanced Engineering Mathematics. Chandrika Prasad, Reena Garg.
- (9) Engineering Mathemathics I. Reena Garg.
- (10)Quantitative Aptitude by R.S. Aggrawal.
- (11) A.R. Vasishtha, J.N. Sharma, Linear Algebra, Krishna Publication.

Link:

Unit 1	https://www.youtube.com/watch?v=kcL5WWJjmIU
	https://www.youtube.com/watch?v=VTHz4gjzsKI
	https://youtu.be/56dEt9EOZ_M
	https://www.youtube.com/watch?v=njDiwB43w80
	https://www.youtube.com/watch?v=N33SOw1A5fo
	https://www.youtube.com/watch?v=yLi8RxqfowA
	www.math.ku.edu/~lerner/LAnotes/Chapter5.pdf
	http://www.math.hawaii.edu/~lee/linear/sys-eq.pdf
	https://youtu.be/41Y38WjHbtE
	https://www.youtube.com/watch?v=4jcvZmMK_28
	https://www.youtube.com/watch?v=G4N8vJpf7hM
	https://www.youtube.com/watch?v=r5dIXpssvrA
	https://youtu.be/ZX5YnDMzwbs
	http://web.mit.edu/2.151/www/Handouts/CayleyHamilton.pdf
	https://www.youtube.com/watch?v=iKQESPLDnnI
	https://math.okstate.edu/people/binegar/3013-S99/3013-l16.pdf
	https://www.youtube.com/watch?v=kGdezES-bDU
Unit 2	https://youtu.be/0gHg5X6ng_4
	https://youtu.be/zvRdbPMEMUI
	https://youtu.be/ERfbtPBEYVA
	https://youtu.be/ZFQteSfxMss
Unit 3	https://www.youtube.com/watch?v=tQxk5IX9S_8&list=PLbu_fGT0MPstS3DTIyqkUecSW

	_7axdxKe
	https://www.youtube.com/watch?v=U5sGFf0DjLs&t=34s
	https://www.youtube.com/watch?v=TCPPvRfHtXw
	https://www.youtube.com/watch?v=PkuPGKSacu0&list=PL2FUpm_Ld1Q3H00wVFuwjW
	OolgtMXkleb
	https://www.youtube.com/watch?v=QeWrQ9Fz3Wo&t=22s
	https://www.youtube.com/watch?v=5dFrWCE6bHg
	https://www.youtube.com/watch?v=WX6O9TiFYsA&t=110s
	https://www.youtube.com/watch?v=GII1ssdR2cg&list=PLhSp9OSVmeyK2yt8hdoo3Qze3O
	0Y67qaY
Unit 4	https://www.youtube.com/watch?v=6tQTRlbkbc8
	https://www.youtube.com/watch?v=McT-UsFx1Es
	https://www.youtube.com/watch?v=_1TNtFqiFQo
	https://www.youtube.com/watch?v=X6kp2o3mGtA
	https://www.youtube.com/watch?v=btLWNJdHzSQ
	https://www.youtube.com/watch?v=jiEaKYI0ATY
	https://www.youtube.com/watch?v=r6lDwJZmfGA
	https://www.youtube.com/watch?v=Jk9xMY4mPH8
	https://www.youtube.com/watch?v=fqq_UR4zhfI
	https://www.youtube.com/watch?v=G0V_yp0jz5c
	https://www.youtube.com/watch?v=9-tir2V3vYY
	https://www.youtube.com/watch?v=jGwA4hknYp4
Unit	https://www.GovernmentAdda.com
5	

Course Code	AEC0101 I	L T P	Credits
Course Title		3 1 0	4
Course obje		7 1 0	
Pre-requisit	 To provide the basics of DC and AC analysis of (Sin electrical circuits. To study the basics of transformer and calculate its ef To impart elementary knowledge of Power System Energy Consumption. To provide the knowledge of Diode, Display devices, Capplication. 	ficiency. Compone	nts, Earthing, ar
and Mathemati			
	Course Contents / Syllabus		
UNIT-I	D.C CIRCUIT ANALYSIS AND NETWORK THEOREM	MS	10
	Concept of network, Active and passive elements, voltacurrent sources, concept of linearity and linear network, unand bilateral elements, source transformation, Kirchoff's La and nodal methods of analysis, star delta transformation, theorems: Superposition theorem, Thevenin's theorem, Notheorem, maximum power transfer theorem.	nilateral w: loop network	
UNIT-II	STEADY STATE ANALYSIS OF AC CIRCUIT		10
	Single phase AC circuit : AC fundamentals, concept of phasor representation of sinusoidally varying voltage and analysis of series and parallel RLC circuits, j-notation, D types of power, power factor, resonance in series and circuits.	current, Different	
	Three phase AC circuit: Advantages of three phase voltage and current relations in star and delta connections.	circuit,	
UNIT-III	SINGLE PHASE TRANSFORMER AND ELEMENT	TS OF	09
	POWER SYSTEM Single Phase Transformer: Principle of operation, const EMF equation, equivalent circuit, losses and efficiency. Introduction to Elements of Power System: General la Power system, Components of Distribution system: Switch Unit (SFU), MCB, ELCB, MCCB, Importance of Elementary calculations for energy consumption, Battery Ba	yout of ch Fuse arthing,	

UNIT-IV	SEMICONDUCTOR DIODE AND THEIR APPLICATIONS	10
	Introduction of Semiconductors: Intrinsic and Extrinsic, P-N Junction Diode: Depletion layer, V-I characteristics, Half and Full Wave rectification, Clippers, Breakdown Mechanism: Zener and Avalanche, Zener Diode as Shunt Regulator.	
	Display Devices Liquid Crystal Display (LCD), Light Emitting Diode (LED), Organic-Light Emitting Diode (O-LED), 7- segment display.	
UNIT-V	OPERATIONAL AMPLIFIERS Introduction, Op-Amp Basic, Practical Op-Amp Circuits (Inverting Amplifier, Noninverting Amplifier, Summing Amplifier, Integrator, Differentiator). Electronic Instrumentation	09
	Digital Multimeter (DMM), Types of sensor, Introduction to IoT and its application.	

Course outcome: After successful completion of this course students will be able to

CO 1	Apply the principle of KVL/KCL and network theorems for analysis of D.C circuit.	
CO 2	Analyze the steady state behavior of single phase and three phase AC electrical circuits.	
CO 3	Illustrate and analyze the working principles of a single phase transformer, efficiency, and components of Power system, Earthing, and energy calculation.	
CO 4	Explain the construction, working principle, and application of PN junction diode, Zener diode and Display devices.	
CO 5	Explain the concept of Op-Amp, Digital multimeter, Sensors,IoT and its applications.	

Text books (Atleast3)

- 1. D. P. Kothari and I. J. Nagrath, "Basic Electrical Engineering", Tata McGraw Hill.
- 2. D. C. Kulshreshtha, "Basic Electrical Engineering", McGraw Hill.
- 3. C.L. Wadhwa, Basic Electrical Engineering, Pearson Education
- 4. J.B. Gupta, Basic Electrical Engineering, Kataria& Sons
- 5. Robert L. Boylestad / Louis Nashelsky "Electronic Devices and Circuit Theory", Latest Edition, Pearson Education.
- 6. H S Kalsi, "Electronic Instrumentation", Latest Edition, TMH Publication.

Reference Books (Atleast 3)

- 1. E. Hughes, "Electrical and Electronics Technology", Pearson, 2010.
- 2. L. S. Bobrow, "Fundamentals of Electrical Engineering", Oxford University Press.
- 3. V. D. Toro, "Electrical Engineering Fundamentals", Pearson India.
- 4. David A. Bell, "Electronic Devices and Circuits", Latest Edition, Oxford University Press.
- 5. Jacob Millman, C.C. Halkias, Stayabratajit, "Electronic Devices and Circuits", Latest Edition, TMH.

Unit 1	1.	https://youtu.be/FjaJEo7knF4
	2.	https://youtu.be/UsLbB5k9iuY
	3.	https://youtu.be/1QfNg965OyE
	4.	https://youtu.be/wWihXHCOmUc
Unit 2	5.	https://youtu.be/ulGKCeOoR88
	1.	
	2.	· · · · · · · · · · · · · · · · · · ·
	3.	https://youtu.be/LM2G3cunKp4
	6.	https://youtu.be/S5464NnKOq4
Unit 3	1.	https://youtu.be/GgckE4H5AJE
	2.	https://youtu.be/OKkOif2JYRE
	3.	https://youtu.be/qSyUFp3Qk2I
	4.	https://youtu.be/GROtUE6ILc4
	7.	https://youtu.be/k_FqhE0uNEU
Unit 4	1.	https://youtu.be/EdUAecpYVWQ?list=PLwjK_iyK4LLBj2yTYPYKFKdF6kIg0ccP
		2
	2.	https://youtu.be/MZPeRlst8rQ
	3.	https://youtu.be/qQucInufX-s
	4.	https://youtu.be/tPFI2 PdCYA
	8.	https://youtu.be/zA-UtZ-s9GA
Unit 5	1.	https://youtu.be/AuZ00cQ0UrE?list=PLwjK_iyK4LLDBB1E9MFbxGCEnmMM
		OAXOH
	2.	https://youtu.be/aU24RWIgJVs?list=PLwjK_iyK4LLDBB1E
	3.	1
	4.	https://youtu.be/KLGbPgls18k
	5.	https://youtu.be/UFJzQH3G1Ko?list=PLVrieKUj5RceFRq5MKy-f-
		EHdumStFPLt

B TECH FIRST YEAR						
Course Code	ACSE0101	1		T	P	Credit
Course Title	Problem solving using Python	3	300			3
Course object	ive:	<u>'</u>				1
1	To impart knowledge of basic building bloc	cks of Py	thon	рі	rogra	mming
2	To provide skills to design algorithms for p	roblem s	olvi	ng		
3	To impart the knowledge of implementation and debugging of basic					
	programs in Python					
4	To disseminate the knowledge of basic data	ı structui	^es			
5	To provide the knowledge of file system con	ncepts an	d its	s a	pplic	ation in
	data handling					

Pre-requisites: Students are expected to be able to open command prompt window or terminal window, edit a text file, download and install software, and understand basic programming concepts.

Course Contents / Syllabus

UNIT-I Basics of python programming 8 hours

Introduction: Introduction to computer system, algorithms, Ethics and IT policy in company, Feature of object-oriented programming, A Brief History of Python, Applications areas of python, The Programming Cycle for Python, Python IDE, Interacting with Python Programs.

Elements of Python:keywords and identifiers, variables, data types and type conversion, operators in python, expressions in python, strings.

UNIT-II Decision Control Statements

8 hours

Conditionals: Conditional statement in Python (if-else statement, its working and execution), Nested-if statement and elif statement in Python, Expression Evaluation & Float Representation.

Loops: Purpose and working of loops, while loop, For Loop, Nested Loops, Break and Continue, pass statement.

UNIT-III Function and Modules

8 hours

Introduction of Function, calling a function, Function arguments, built in function, scope rules, Passing function to a function, recursion, Lambda functions

Modules and Packages: Importing Modules, writing own modules, Standard library modules, dir() Function, Packages in Python

UNIT-IV BasicData structures in Python

8 hours

Strings: Basic operations, IndexingandSlicing of Strings, Comparing strings, Regular expressions.

Python BasicData Structure: Sequence, Unpacking Sequences, Mutable Sequences, Lists, ListComprehension, Looping in lists, Tuples, Sets, Dictionaries

UNIT-V File and Exception handling

8 hours

Files and Directories: Introduction to File Handling in Python, Reading and Writing files, Additional file methods, Working with Directories.

Exception Handling, Errors, Run Time Errors, Handling IO Exception, Try-except statement, Raise, Assert

Searching & Sorting: Simple search & Binary search, Selection Sort, Merge Sort

Course of	Course outcome: At the end of course, the student will be able to				
CO 1	Write simple python programs.	K_2 , K_3			
CO 2	Develop python programs using decision control statements	K_3 , K_6			
CO 3	Implement user defined functions and modules in python	K_2			
CO 4	Implement python data structures –lists, tuples, set, dictionaries	K_3			
CO 5	Perform input/output operations with files in python and implement searching, sorting and merging algorithms	K_3 , K_4			

Text books

- (1) Magnus Lie Hetland, "Beginning Python-From Novice to Professional"—Third Edition, Apress
- (2) Python Programming using Problem solving approach by ReemaThareja OXFORD Higher education
- (3) Kenneth A. Lambert, —Fundamentals of Python: First Programs, CENGAGE Learning, 2012.

Reference Books

- (1) John V Guttag, —Introduction to Computation and Programming Using Python", Revised and expanded Edition, MIT Press, 2013
- (2) Charles Dierbach, —Introduction to Computer Science using Python: A Computational Problem Solving Focus, Wiley India Edition, 2013.
- (3) Allen B. Downey, "Think Python: How to Think Like a Computer Scientist", 2nd edition, Updated for Python 3, Shroff/O'Reilly Publishers, 2016
- (4) Robert Sedgewick, Kevin Wayne, Robert Dondero: Introduction to Programming in Python: An Inter-disciplinary Approach, Pearson India Education Services Pvt. Ltd., 2016.
- (5) Timothy A. Budd, —Exploring Python^{II}, Mc-Graw Hill Education (India) Private Ltd.,2015.
- (6) Guido van Rossum and Fred L. Drake Jr, —An Introduction to Python Revised and updated for Python 3.2, Network Theory Ltd., 2011.

E-book and E-Content

- $(1) \qquad https://www.pdfdrive.com/hacking-hacking-practical-guide-for-beginners-hacking-with-pythn-e182434771.html$
- $(2) \qquad \textit{https://www.pdfdrive.com/python-programming-python-programming-for-beginners-}$

python-programming-for-intermediates-e180663309.html

(3) https://www.pdfdrive.com/python-algorithms-mastering-basic-algorithms-in-the-python-language-e175246184.html

(4) https://www.pdfdrive.com/python-algorithms-mastering-basic-algorithms-in-the-python-language-e160968277.html

(5) https://docs.python.org/3/library/index.html

(6) https://www.w3schools.com/python/

(7) https://www.py4e.com/materials

Reference Links

Unit-1 https://nptel.ac.in/courses/106/106/106106182/

Unit-2 https://nptel.ac.in/courses/106/106/106106212/

Unit-3 https://nptel.ac.in/courses/106/106/106106145/

Unit-4- https://nptel.ac.in/courses/106/106/106106145/

Unit-5- https://nptel.ac.in/courses/106/106/106106145/

[Unit-2]- https://www.youtube.com/watch?v=PqFKRqpHrjw

[Unit - 3] - https://www.youtube.com/watch?v=m9n2f9lhtrw https://www.youtube.com/watch?v=oSPMmeaiQ68

[Unit 4] - https://www.youtube.com/watch?v=ixEeeNjjOJ0&t=4s

[Unit-5]- https://www.youtube.com/watch?v=NMTEjQ8-AJM

After Completing Course Student may get certification in python using following links:

Link for Certification:

https://swayam.gov.in/nd1 noc19 cs41/preview

https://aktu.ict.iitk.ac.in/courses/python-programming-a-practical-approach/

		B. TECH FIRST YEAR		
Course (Code	AASL0101 I	T P	Credi
Course 7	Title	Professional Communication 2	00	02
Course o	bjectiv	e:		
1	•	The objective of the course is to ensure that the students can communicate effectively, in clear and correct English, in a sappropriate to the occasion.		
2	•	The course provides a foundation in the four basic skills LS (Listening, Speaking, Reading, Writing) of language learning aligned to an International Business English Certification.		
Pre-requ	iisites:		"	
gra • All	mmatica the stud	should be able to communicate in basic English and have l structures of English. ents must take an assessment exam to ascertain their level of rief induction course in it.		-
		Course Contents / Syllabus		
UNIT-I	I	ntroduction & Reading Skills	7 H	Iours
ReaRea	ading con ading tex	sics (skimming, scanning, churning, & assimilation) mprehension ts for paraphrasing & note making; diagram, chart, picture re ding of texts through suggested list of books	eading	
UNIT-II		Vriting Skills	1	0 Hour
ant Rec Cor pur Par	onyms; h quisites ommon enctuation ragraph v			
UNIT-II		istening Skills		5 Hour
 Tyl Ov Tip 	s for effe			
UNIT-IV		peaking Skills		8 Hour
> Ap	plied pho ess, rhytl	ective speaking onetics – phoneme, syllable, word accent nm& intonation in English ent – difficulties of non-native speakers of English		

Speaking with confidence

UNIT-V Public Speaking

10 Hours

- > Components of effective speaking in the workplace
- ➤ Public speaking Kinesics, Chronemics, Proxemics
- ➤ Voice dynamics
- ➤ Basics of Presentation, PPT support
- ➤ Online Presentations & Etiquette
- > Facing an Interview

Course outcome:

At the end of the course students will be able to

CO 1	Understand the basic objective of the course and						
	comprehend texts for professional reading tasks in						
	preparation for an International Certification in Business						
	English.						
CO 2	Write professionally in simple and correct English.						
CO 3	Interpret listening tasks for better professional competence.						
CO 4	Recognize the elements of effective speaking with emphasis						
	on applied phonetics.						
CO 5	Apply the skill of speaking at the workplace.						
Text books							

- 1. Cambridge English Business Benchmark (Pre-intermediate to Intermediate), 2nd edition, Norman Whitby, Cambridge University Press, 2006, UK.
- 2. Improve Your Writing ed. V.N. Arora and Laxmi Chandra, Oxford Univ. Press, 2001, New Delhi.
- 3. Technical Communication Principles and Practices by Meenakshi Raman & Sangeeta Sharma, Oxford Univ. Press, 2016, New Delhi.

Reference Books

- 1. Talbot, Fiona. Improve Your Global Business English Kogan Page, 2012.
- 2. Leech Geoffrey. Communicative Grammar of English Pearson Education Harlow, United Kingdom, 1994.
- 3. Sethi J. Course in Phonetics and Spoken EnglishPrentice Hall India Learning Private Limited; 2 edition (1999)
- 4. Rebecca Corfield. *Preparing the Perfect CV*. Kogan Page Publishers, 2009.
- 5. Anderson, Paul V. Technical communication. 8th ed. Cengage Learning, 2011.
- 6. IELTS 11: General Training with answers. Cambridge English

		B. TECH FIRST YEAR					
Course	Code	AEC0151	LTP	Credit			
Course '	Title	Basic Electrical And Electronics Engineering Lab	0 0 2	01			
	,	Suggested list of Experiment					
Sr. No.	Name	of Experiment		CO			
1	To Veri	fy Kirchhoff's laws of a circuit		1			
2		To Verify Superposition Theorem of a circuit					
3	To Veri	fy Thevenin's Theorem of a circuit		1			
4	To Veri	fy Norton's Theorem of a circuit		1			
5	To Veri	fy Maximum Power Transfer Theorem of a circuit		1			
6		ement of power and power factor in a single phase ac serie and study improvement of power factor using capacitor	s inductive	2			
7	frequen			2			
8	Determination of efficiency by load test on a single phase transformer having 3 constant input voltage using stabilizer.						
9	Study as	nd Calibration of single phase energy meter.		3			
10	To desig	gn half wave rectifier circuits using diode.		4			
11	To gene	erate random numbers using 7-Segment display.		4			
12	Study o using C	of Cathode Ray Oscilloscope and measurement of different RO.	parameters	4			
13		gn and perform Adder and Subtractor circuit using Op-Amp.		5			
14		erstand the concept of Wireless Home Automation System barolling lights and fans.	sed on IoT	5			
15		ulate and draw different electrical parameter using MATLA	B/Simulink	1,4			
16	Energy a	audit of labs and rooms of different blocks.		3			
Lab Co	urse Oi	utcome: After successful completion of this course studen	ts will be ab	ole to:			
CO 1	Apply th	ne principle of KVL/KCL and theorem to analysis DC Electric	circuits.				
CO 2	Demons	trate the behavior of AC circuits connected to single phase A	C supply an	d measure			
	power in	single phase as well as three phase electrical circuits.					
CO 3	Calculat	e efficiency of a single phase transformer and energy consump	tion.				
CO 4		and the concept and applications of diode, Op-Amp, sensors and					

NPTEL/ YouTube/ Faculty Video Link:

1. Virtual Lab Website"http://www.vlab.co.in/

		B. TECH FIRST YEAR			
Lab Co	ode	ACSE0151	LTP	Credit	
Lab Ti	tle	Problem Solving using Python Lab	002	01	
	outcon		able to		
CO 1		mple python programs.		K ₂ , K ₃	
CO 2		ent python programs using decision control statements		K ₃ , K ₆	
CO 3		python programs using user defined functions and modu	les	K ₂	
CO 4					
CO 5					
List of	 Experii	ment·			
2150 01	Lapern	List of Fundamental Programs			
S.N.		Program Title		Category	
1	Python	Program to print "Hello Python"		Basic	
2	Python	Program to read and print values of variables of different	data types.	Basic	
3	Python Program to perform arithmetic operations on two integer numbers				
4	Python Program to Swap two numbers				
5	Python Program to convert degree Fahrenheit into degree Celsius				
6	Python Program to demonstrate the use of relational operators.				
7	Python Program to understand the working of bitwise and logical operators.			Operators	
8	Python	Program to calculate roots of a quadratic equation.	-	Conditional	
9	Python	Program to check whether a year is leap year or not.		Conditional	
10	Python	Program to find smallest number among three numbers.		Conditional	
11	Python	Program to make a simple calculator.		Conditional	
12	Python	Program to find the factorial of an integer number.		Loop	
13	Python	Program to find the reverse of an integer number.		Loop	
14	Python	Program to find and print all prime numbers in a list.		Loop	
15	Python	Program to Find the Sum of 'n' Natural Numbers		Loop	
16	Python	Program to print sum of series: $-1/2 + 2/3 + 3/4 + \dots + n/($	n+1)	Loop	
17	Python	Program to print pattern using nested loop		Loop	
18	Python	Program to Display the multiplication Table of an Integer	•	Loop	
19	Python	Program to Print the Fibonacci sequence		Loop	
20	Python Program to Check Armstrong Number			Loop	
21	Python	Program to Find Armstrong Number in an Interval		Loop	
22	Python Program to check Using function whether a passed string is palindrome or not				
23	Python	Program using function that takes a number as a parameter the number is prime or not.	er, check	Function	

24	PythonProgram using function that computes gcd of two given numbers.	Function
25	Python Program to Find LCM of two or more given numbers.	Function
26	Python Program to Convert Decimal to Binary, Octal and Hexadecimal	Function
27	Python Program To Find ASCII value of a character	Basic
28	Python Program to Display Calendar	Loop
29	Python Program to Add Two Matrices	Loop
30	Python Program to Multiply Two Matrices	Loop
31	Python Program to Transpose a Matrix	Loop
32	Python Program to Sort Words in Alphabetic Order	Sorting
33	Python Program to Display Fibonacci Sequence Using Recursion	Recursion
34	Python Program to Find Factorial of Number Using Recursion	Recursion
35	Python Program that implements different string methods.	String
36	Python Program that validates given mobile number. Number should start with 7, 8 or 9 followed by 9 digits.	String
37	Python Program to implement various methods of a list.	List
38	Python Program that has a nested list to store toppers details. Edit the details and reprint them.	List
39	Python Program to swap two values using tuple assignment.	Tuple
40	Python Program that has a set of words in English language and their	Dictionary
	corresponding Hindi words. Define dictionary that has a list of words in Hindi language and their corresponding Hindi Sanskrit. Take all words from English language and display their meaning in both languages.	
41	Python Program that inverts a dictionary.	Dictionary
42	Python Program that reads data from a file and calculates percentage of	File
	white spaces, lines, tabs, vowels and consonants in that file.	
43	Python Program that fetches data from a given url and write it in a file.	File
44	Python Program to understand the concept of Exception Handling	Exception Handling
45	Python Program to implement linear and binary search	Searching
46	Python Program to sort a set of given numbers using Bubble sort	Sorting
S.No.	Word Problem Experiments	
1.	String Rotation	
	Problem Description	
	Rotate a given String in the specified direction by specified magnitude.	
	After each rotation make a note of the first character of the rotated String, after	er all rotation
	are performed the accumulated first character as noted previously will form a say FIRSTCHARSTRING.	nother string,
	Check If FIRSTCHARSTRING is an Anagram of any substring of the Original If yes print "YES" otherwise "NO". Input	al string.
	The first line contains the original string s. The second line contains a single into	eger a. Theith

of the next q lines contains character d[i] denoting direction and integer r[i] denoting the magnitude.

Constraints

1 <= Length of original string <= 30

 $1 \le q \le 10$

Output

YES or NO

Explanation

Example 1

Input

carrace

3

L 2

R 2

L 3

Output

NO

Explanation

After applying all the rotations, the FIRSTCHARSTRING string will be "rcr" which is not anagram of any sub string of original string "carrace".

2. Jurassic Park

Problem Description

Smilodon is a ferocious animal which used to live during the Pleistocene epoch (2.5 mya—10,000 years ago). Scientists successfully created few smilodons in an experimental DNA research. A park is established and those smilodons are kept in a cage for visitors.

This park consists of Grasslands(G), Mountains(M) and Waterbodies(W) and it has three gates (situated in grasslands only). Below is a sample layout.

W	М	G	G	G	G
М	G	W	G	М	М
G	G	G	G	G	G
W	G	G	М	W	G

Before opening the park, club authority decides to calculate Safety index of the park. The procedure of the calculation is described below. Please help them to calculate.

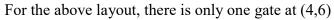
Safety Index calculation

Assume a person stands on grassland(x) and a Smilodon escapes from the cage situated on grassland(y). If the person can escape from any of those three gates before the Smilodon able to catch him, then the grassland(x) is called safe else it is unsafe. A person and a Smilodon both take 1 second to move from one area to another adjacent area(top, bottom, left or right) but a person can move only over grasslands though Smilodon can move over

grasslands and mountains.

If any grassland is unreachable for Smilodon(maybe it is unreachable for any person also), to increase safe index value Club Authority use to mark those grasslands as safe land. Explained below

W	М	G	G	G	G
M	G	W	G(x)	M	М
G	W	G	G(y)	G	G
W	G(z)	W	М	W	G



Y is the position of Smilodon's cage

X is not safe area

Z is a safe area as is it not possible for smilodon to reach z

Safety index=(total grassland areas which are safe*100)/total grassland area

Constraints

- i. $3 \le R, C \le 10^3$
- ii. Gates are situated on grasslands only and at the edge of the park
- iii. The cage is also situated in grassland only
- iv. The position of the cage and the position of three gates are different

Input Format

The first line of the input contains two space-separated integers R and C, denoting the size of the park (R*C)

The second line contains eight space-separated integers where

First two integers represent the position of the first gate

3rd and 4th integers represent the position of second gate

5th and 6th integers represent the position of third gate respectively

The last two integers represent the position of the cage

Next R lines, each contains space separated C number of characters. These R lines represent the park layout.

Output

Safety Index accurate up to two decimal places using Half-up Rounding method

Explanation

Example 1

Input

44

11213113

G GGG

GWWM

GGWW

MGMM

Output

75.00

3. Bank Compare

Problem Description

There are two banks; Bank A and Bank B. Their interest rates vary. You have received offers from both bank in terms of annual rate of interest, tenure and variations of rate of interest over the entire tenure.

You have to choose the offer which costs you least interest and reject the other.

Do the computation and make a wise choice.

The loan repayment happens at a monthly frequency and Equated Monthly Installment (EMI) is calculated using the formula given below:

EMI = loanAmount * monthlyInterestRate/(1 - 1 / (1

+monthlyInterestRate)^(numberOfYears * 12))

Constraints

i. $1 \le P \le 1000000$

ii. $1 \le T \le 50$

iii. 1<= N1 <= 30

iv. $1 \le N2 \le 30$

Input Format

First line : P – principal (Loan Amount) Second line : T – Total Tenure (in years).

Third Line: N1 is number of slabs of interest rates for a given period by Bank A. First slab starts from first year and second slab starts from end of first slab and so on.

Next N1 line will contain the interest rate and their period.

After N1 lines we will receive N2 viz. the number of slabs offered by second bank.

Next N2 lines are number of slabs of interest rates for a given period by Bank B. First slab starts from first year and second slab starts from end of first slab and so on.

The period and rate will be delimited by single white space.

Output

Your decision – either Bank A or Bank B.

Explanation

Example 1

Input

10000

20

3

5 9.5

10 9.6

5 8.5

3

10 6.9

5 8.5

5 7.9

Output

Bank B

4. Cross Words

Problem Description

A crossword puzzle is a square grid with black and blank squares, containing clue numbers (according to a set of rules) on some of the squares. The puzzle is solved by obtaining the solutions to a set of clues corresponding to the clue numbers.

The solved puzzle has one letter in each of the blank square, which represent a sequence of letters (consisting of one or more words in English or occasionally other languages) running along the rows (called "Across", or "A") or along the columns (called "Down" or "D"). Each numbered square is the beginning of an Across solution or a Down solution. Some of the across and down solutions will intersect at a blank square, and if the solutions are consistent, both of them will have the same letter at the intersecting square.

In this problem, you will be given the specifications of the grid, and the solutions in some random order. The problem is to number the grid appropriately, and associate the answers consistently with the clue numbers on the grid, both as Across solutions and as Down solutions, so that the intersecting blank squares have the same letter in both solutions.

Rules for Clue Numbering

The clue numbers are given sequentially going row wise (Row 1 first, and then row2 and so on)

Only blank squares are given a clue number

A blank square is given a clue number if either of the following conditions exist (only one number is given even if both the conditions are satisfied)

It has a blank square to its right, and it has no blank square to its left (it has a black square to its left, or it is in the first column). This is the beginning of an Across solution with that number

It has a blank square below it, and no blank square above it (it has a black square above it or it is in the first row). This is the beginning of a Down solution with that number

Constraints

- i. 5<=N<=15
- ii. 5<=M<=50

Input Format

The input consists of two parts, the grid part and the solution part

The first line of the grid part consists of a number, N, the size of the grid (the overall grid is N x N) squares. The next N lines correspond to the N rows of the grid. Each line is comma separated, and has number of pairs of numbers, the first giving the position (column) of the beginning of a black square block, and the next giving the length of the block. If there are no black squares in a row, the pair "0,0" will be specified. For example, if a line contains "2,3,7,1,14,2", columns 2,3,4 (a block of 3 starting with 2), 7 (a block of 1 starting with 7) and 14,15 (a block of 2 starting with 14) are black in the corresponding row.

The solution part of the input appears after the grid part. The first line of the solution part

contains M, the number of solutions. The M subsequent lines consist of a sequence of letters corresponding to a solution for one of the Across and Down clues. All solutions will be in upper case (Capital letters)

Output

The output is a set of M comma separated lines. Each line corresponds to a solution, and consists of three parts, the clue number, the letter A or D (corresponding to Across or Down) and the solution in to that clue (in upper case)

The output must be in increasing clue number order. If a clue number has both an Across and a Down solution, they must come in separate lines, with the Across solution coming before the Down solution.

Explanation

Example 1

Input

5

5,1

1,1,3,1,5,1

0,0

1,1,3,1,5,1

1.1

5

EVEN

ACNE

CALVE

PLEAS

EVADE

Output

1,A,ACNE

2,D,CALVE

3,D,EVADE

4,A,PLEAS

5,A,EVEN

5. Skateboard

Problem Description

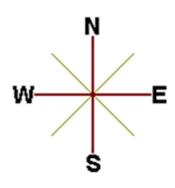
The amusement park at Patagonia has introduced a new skateboard competition. The skating surface is a grid of N x N squares. Most squares are so constructed with slopes that it is possible to direct the skateboard in any of up to three directions of the possible four (North ,East, South or West, represented by the letters N, E, S and W respectively). Some squares however have a deep drop from the adjacent square from which it is impossible to go to any adjacent square. These are represented by D (for Drop) in that square. The objective is to maneuver the skateboard to reach the South East corner of the grid, marked

F

Each contestant is given a map of the grid, which shows where the Drop squares are (marked D), where the Final destination is (marked F), and, for each other square, the directions it is possible to maneuver the skateboard in that square.

The contestant draws lots to determine which of the squares on the boundaries of the grid on the North or the West of the grid (the top or the left in the diagram) he or she should start in. Then, using a map of the grid, he or she needs to try to reach the South East corner destination by maneuvering the skateboard.

E	E	ME	E	E	F
SE	ES	D	WSE	MES	MS
ES	SE	ES	SE	E	D
ES	ES	SE	ES	SE	s
SE	ES	SE	ES	ES	s
ES	ES	SE	ES	ES	s



In some cases, it is impossible to reach the destination. For example, in the diagram above, if one starts at the North East corner (top right in the diagram), the only way is to go is South, until the Drop square is reached (three squares South), and the contestant is stuck there.

A contestant asks you to figure out the number of squares at the North or West boundary (top or left boundary in the map) from which it is feasible to reach the destination.

Constraints

Input Format

The first line of the input is a positive integer N, which is the number of squares in each side of the grid.

The next N lines have a N strings of characters representing the contents of the map for that corresponding row. Each string may be F, representing the Final destination, D, representing a drop square, or a set of up to three of the possible four directions (N,E,S,W) in some random order. These represent the directions in which the contestant can maneuver the skateboard when in that square.

Output

The output is one line with the number of North or West border squares from which there is a safe way to maneuver the skateboard to the final destination.

Explanation

Example 1

Input

6

ES,ES,SE,ES,ES,S

SE,ES,SE,ES,ES,S

ES,ES,SE,ES,SE,S

ES,SE,ES,SE,E,D

SE,ES,D,WSE,NES,NS

E,E,NE,E,E,F

Output

9

6. Chakravyuha

Problem Description

During the battle of Mahabharat, when Arjuna was far away in the battlefield, Guru Drona made a Chakravyuha formation of the Kaurava army to capture YudhisthirMaharaj. Abhimanyu, young son of Arjuna was the only one amongst the remaining Pandava army who knew how to crack the Chakravyuha. He took it upon himself to take the battle to the enemies.

Abhimanyu knew how to get power points when cracking the Chakravyuha. So great was his prowess that rest of the Pandava army could not keep pace with his advances. Worried at the rest of the army falling behind, YudhisthirMaharaj needs your help to track of Abhimanyu's advances. Write a program that tracks how many power points Abhimanyu has collected and also uncover his trail

A Chakravyuha is a wheel-like formation. Pictorially it is depicted as below




Fig 1. Chakravyuha

A Chakravyuha has a very well-defined co-ordinate system. Each point on the co-ordinate system is manned by a certain unit of the army. The Commander-In-Chief is always located at the centre of the army to better co-ordinate his forces. The only way to crack the Chakravyuha is to defeat the units in sequential order.

A Sequential order of units differs structurally based on the radius of the Chakra. The radius can be thought of as length or breadth of the matrix depicted above. The structure i.e. placement of units in sequential order is as shown below

1	2	3	4	5
1 6	17	18	19	6
15	24	25	20	7
14	23	22	21	8
13	12	11	10	9

Fig 2. Army unit placements in Chakravyuha of size 5

The entry point of the Chakravyuha is always at the (0,0) co-ordinate of the matrix above. This is where the 1st army unit guards. From (0,0) i.e. 1st unit Abhimanyu has to march towards the center at (2,2) where the 25th i.e. the last of the enemy army unit guards. Remember that he has to proceed by destroying the units in sequential fashion. After destroying the first unit, Abhimanyu gets a power point. Thereafter, he gets one after destroying army units which are multiples of 11. You should also be a in a position to tell YudhisthirMaharaj the location at which Abhimanyu collected his power points.

Input Format:

First line of input will be length as well as breadth of the army units, say N

Output Format:

- Print NxN matrix depicting the placement of army units, with unit numbers delimited by (\t) Tab character
- Print Total power points collected
- Print coordinates of power points collected in sequential fashion (one per line)
- Constraints: $0 < N \le 100$

Sample Input and Output

S.	Input	Output
NO.		
1	2	1 2
		4 3
		Total Power points : 1
		(0,0)
2	5	1 2 3 4 5
		16 17 18 19 6
		15 24 25 20 7
		14 23 22 21 8
		13 12 11 10 9
		Total Power points : 3
		(0,0)
		(4,2)
		(3,2)

7. Exam Efficiency

Problem Description

In an examination with multiple choice questions, the following is the exam question pattern.

- X1 number of One mark questions, having negative score of -1 for answering wrong
- X2 number of Two mark questions, having negative score of -1 and -2 for one or both options wrong
- X3 number of Three mark questions, having negative score of -1, -2 and -3 for one, two or all three options wrong
- Score Required to Pass the exam: Y
- For 1,2 and 3 mark questions, 1,2 and 3 options must be selected. Simply put, once has to attempt to answer all questions against all options.

Identify the minimum accuracy rate required for each type of question to crack the exam. Calculations must be done up to 11 precision and printing up to 2 digit precision with ceil value

Input Format:

First line contains number of one mark questions denoted by X1,

Second line contains number of two mark questions denoted by X2

Third line contains number of three mark questions denoted by X3

Fourth line contains number of marks required to pass the exam denoted by Y.

Output Format:

Minimum Accuracy rate required for one mark question is 80%

Minimum Accuracy rate required for Two mark question is 83.33%

Minimum Accuracy rate required for Three mark question is 90%

Note: - If the mark required to pass the exam can be achieved by attempting without attempting any particular type of question then show message similar to, One mark question need not be attempted, so no minimum accuracy rate applicable

Sample Input and Output

S.No.	Input	Output	Explanation
1	20	One mark questions need not be	If one got full marks in two
	30	attempted, so no minimum	marks question and three
	30	accuracy rate applicable.	marks question then total
	120	Minimum Accuracy rate required	accuracy can be 0 in one
		for Two mark question is 58.33%	mark question
		Minimum Accuracy rate required	
		for Three mark question is 72.23%	In same way it will be done
			for two marks and three
			marks question

2	20	Minimum Accuracy rate required	If one got full marks in two	
	30	for one mark question is 100%	marks question and three	
	30	Minimum Accuracy rate required	marks question then total	
	170	for Two mark question is 100%	accuracy should be 100% in	
		Minimum Accuracy rate required	one mark question to pass the	
		for Three mark question is 100%	exam.	
			In same way it will be done	
			for two marks and three	
			marks question	

8. Calculate Salary and PF

Problem Description

Calculate the Final Salary & Final Accumulated PF of an Employee working in ABC Company Pvt. Ltd. The Company gives two Increments (i.e. Financial Year Increment & Anniversary Increment) to an Employee in a Particular Year.

The Employee must have Completed 1 Year to be Eligible for the Financial Year Increment. The Employee who are joining in the month of Financial Year Change (i.e. April) are considered as the Luckiest Employee's, because after completion of 1 Year, they get Two Increments

(Financial Year Increment & Anniversary Increment).

Rate of Interest for the Financial Year Increment = 11%.

Rate of Interest for the Anniversary Increment = 12%.

From 4th Year, the Financial Year Increment will be revised to 9%.

From 8th Year, the Financial Year Increment will be revised to 6%.

The Company is giving special Increment for the Employee who have completed 4 years & 8 years respectively.

So, the Anniversary Increment of the Employee for the 4th Year will be 20% and the Anniversary Increment of the Employee for the 8th year will be 15%.

Calculate the Final Salary after N number of Years as well as Calculate the Accumulated PF of the Employee after N number of Years.

Please Note that, the Rate of Interest for calculating PF for a Particular Month is 12%. Moreover, take the upper Limit of the amount if it is in decimal (For e.g. - If any Amount turns out to be 1250.02, take 1251 for the Calculation.)

Input Format:

- i. Joining Date in dd/mm/yy format
- ii. Current CTC.
- iii. Number of Years for PF & Salary Calculation.

Output Format:

i. Salary after the Specified Number of Years (i.e. CTC after N number of Years) in the following format
 Final Salary =

ii. Accumulated PF of the Employee after N number of Years in the following format

Final Accumulated PF =

Constraints:

Calculation should be done upto 11-digit precision and output should be printed with ceil value

Sample Input and Output

S.No.	Input	Output
1	5	Final Salary = 13924
	01/01/2016 10000 2	Final Accumulated PF = 2665
2	19/01/2016 6500 4	Final Salary = 14718 Final Accumulated PF = 4343

9. ISL Schedule

Problem Description

The Indian Soccer League (ISL) is an annual football tournament.

The group stage of ISL features N teams playing against each other with following set of rules:

- i. N teams play against each other twice once at Home and once Away
- ii. A team can play only one match per day
- iii. A team cannot play matches on consecutive days
- iv. A team cannot play more than two back to back Home or Away matches
- v. Number of matches in a day has following constraints
 - a. The match pattern that needs to be followed is -
 - Day 1 has two matches and Day 2 has one match,
 - Day 3 has two matches and Day 4 has one match and so on
 - b. There can never be 3 or more matches in a day
- vi. Gap between two successive matches of a team cannot exceed floor(N/2) days where floor is the mathematical function floor()
- vii. Derby Matches (any one)
 - a. At least half of the derby matches should be on weekend
 - b. At least half of the weekend matches should be derby matches

Your task is to generate a schedule abiding to above rules.

Input Format:

First line contains number of teams (N).

Next line contains state ID of teams, delimited by space

Output Format:

Match format: Ta-vs-Tb

where Ta is the home team with id a and Tb is the away team with id b.

For each day print the match(es) in following format:-

Two matches:- "#D Ta-vs-Tb Tm-vs-Tn"

One match:- "#D Tx-vs-Ty"

where D is the day id and [a, b, m, n, x, y] are team ids.

Constraints:

i.
$$8 \le N \le 100$$

Note:

- Team ids are unique and have value between 1 to N
- Day id starts with 1
- Every 6th and 7th day are weekends
- Derby is a football match between two teams from the same state

Sample Input and Output

S.No.	Input	Output
1	8	#1 T1-vs-T6 T3-vs-T5
	12543166	#2 T7-vs-T4
		#3and so on

Note: - There can be multiple correct answers for the same test cases. For better understanding of test case refer this PDF. This PDF contains one of the correct answer for a test case.

Explanation:

There are 8 teams with following information: -

Team ID	1	2	3	4	5	6	7	8
State ID	1	2	5	4	3	1	6	6

10. | Longest Possible Route

Problem Description

Given an MxN matrix, with a few hurdles arbitrarily placed, calculate the cost of longest possible route from point A to point B within the matrix.

Input Format:

- i. First line contains 2 numbers delimited by whitespace where, first number M is number of rows and second number N is number of columns
- ii. Second line contains number of hurdles H followed by H lines, each line will contain one hurdle point in the matrix.
- iii. Next line will contain point A, starting point in the matrix.
- iv. Next line will contain point B, stop point in the matrix.

Output Format:

Output should display the length of the longest route from point A to point B in the matrix.

Constraints:

i. The cost from one position to another will be 1 unit.

- ii. A location once visited in a particular path cannot be visited again.
- **iii.** A route will only consider adjacent hops. The route cannot consist of diagonal hops.
- iv. The position with a hurdle cannot be visited.
- v. The values MxN signifies that the matrix consists of rows ranging from 0 to M-1 and columns ranging from 0 to N-1.
- vi. If the destination is not reachable or source/ destination overlap with hurdles, print cost as -1.

Sample Input and Output

S. No.	Input	Output	Explanation
1	3 10	24	Here matrix will be of size 3x10 matrix with a hurdle at
	3		(1,2),(1,5) and $(1,8)$ with starting point A(0,0) and stop point
	1 2		B(1,7)
	1 5		
	1 8		3 10
	0 0		3 (no. of hurdles)
	1 7		1 2
			15
			1 8
			0 0 (position of A)
			17 (position of B)
			(->) count is 24. So final answer will be 24. No other route
			longer than this one is possible in this matrix.
2	2 2	-1	No path is possible in this 2*2 matrix so answer is -1
	1		
	0 0		
	1 1		
	0 0		

11. Min Product array

Problem Description

The task is to find the minimum sum of Products of two arrays of the same size, given that k modifications are allowed on the first array. In each modification, one array element of the first array can either be increased or decreased by 2.

Note- the product sum is Summation (A[i]*B[i]) for all i from 1 to n where n is the size of both arrays

Input Format:

- i. First line of the input contains n and k delimited by whitespace
- ii. Second line contains the Array A (modifiable array) with its values delimited by spaces
- iii. Third line contains the Array B (non-modifiable array) with its values

delimited by spaces

Output Format:

Output the minimum sum of products of the two arrays

Constraints:

- i. $1 \le N \le 10^5$
- ii. $0 \le |A[i]|, |B[i]| \le 10^5$
- iii. $0 \le K \le 10^9$

Sample Input and Output

S.No.	Input	Output
1	3 5	-31
	1 2 -3	
	-2 3 -5	
2	5 3	25
	2 3 4 5 4	
	3 4 2 3 2	

Explanation for sample 1:

Here total numbers are 3 and total modifications allowed are 5. So we modified A[2], which is -3 and increased it by 10 (as 5 modifications are allowed). Now final sum will be

$$(1 * -2) + (2 * 3) + (7 * -5)$$

-31

-31 is final answer.

Explanation for sample 2:

Here total numbers are 5 and total modifications allowed are 3. So we modified A[1], which is 3 and decreased it by 6 (as 3 modifications are allowed).

Now final sum will be

$$(2*3) + (-3*4) + (4*2) + (5*3) + (4*2)$$

$$6 - 12 + 8 + 15 + 8$$

25

25 is final answer.

12. Consecutive Prime Sum

Problem Description

Some prime numbers can be expressed as a sum of other consecutive prime numbers. For example, 5 = 2 + 3, 17 = 2 + 3 + 5 + 7, 41 = 2 + 3 + 5 + 7 + 11 + 13. Your task is to find out how many prime numbers which satisfy this property are present in the range 3 to N subject to a constraint that summation should always start with number 2.

Write code to find out the number of prime numbers that satisfy the above-mentioned property in a given range.

ſ	S.	Input	Output	Comment
---	----	-------	--------	---------

No.			
1	20	2	(Below 20, there are 2 such members: 5 and 17)
			5 = 2+3
			17 = 2+3+5+7
2	15	1	

Input Format:

First line contains a number N

Output Format:

Print the total number of all such prime numbers which are less than or equal to N.

Constraints:

2<N<=12,000,000,000

13. kth largest factor of N

Problem Description

A positive integer d is said to be a factor of another positive integer N if when N is divided by d, the remainder obtained is zero. For example, for number 12, there are 6 factors 1, 2, 3, 4, 6, 12. Every positive integer k has at least two factors, 1 and the number k itself. Given two positive integers N and k, write a program to print the kth largest factor of N.

Input Format:

The input is a comma-separated list of positive integer pairs (N, k)

Output Format:

The kth highest factor of N. If N does not have k factors, the output should be 1.

Constraints:

1<N<10000000000. 1<k<600. You can assume that N will have no prime factors which are larger than 13.

Example 1

Input:

12,3

Output:

4

Explanation:

N is 12, k is 3. The factors of 12 are (1,2,3,4,6,12). The highest factor is 12 and the third largest factor is 4. The output must be 4

14. | Coins Distribution Question (or Coins Required Question)

Problem Description

Find the minimum number of coins required to form any value between 1 to N, both inclusive. Cumulative value of coins should not exceed N. Coin denominations are 1 Rupee, 2 Rupee and 5 Rupee.

Let's understand the problem using the following example. Consider the value of N is 13,

then the minimum number of coins required to formulate any value between 1 and 13, is 6. One 5 Rupee, three 2 Rupee and two 1 Rupee coins are required to realize any value between 1 and 13. Hence this is the answer.

However, if one takes two 5 Rupee coins, one 2 rupee coins and two 1 rupee coins, then to all values between 1 and 13 are achieved. But since the cumulative value of all coins equals 14, i.e., exceeds 13, this is not the answer.

Input Format

A single integer value

Output Format

Four Space separated Integer Values

1st – Total Number of coins

2nd – number of 5 Rupee coins.

3rd – number of 2 Rupee coins.

4th – number of 1 Rupee coins.

Constraints

0<n<1000

Sample Input:

13

Sample Output:

6132

S. NO.

Debugging Experiments

1. Write error/output in the following code.

```
# abc.py
deffunc(n):
return n + 10
```

func('Hello')

2. Write the output of the following code.

```
if not a or b:
   print 1
elif not a or not b and c:
   print 2
elif not a or b or not b and a:
   print 3
else:
   print 4
```

3. Write error/output in the following code.

```
count = 1
      defdoThis():
        global count
        for i in (1, 2, 3):
           count += 1
      doThis()
      print count
      Write the output of the following code.
4.
      check1 = ['Learn', 'Quiz', 'Practice', 'Contribute']
      check2 = check1
      check3 = check1[:]
      check2[0] = 'Code'
      check3[1] = 'Mcq'
      count = 0
      for c in (check1, check2, check3):
        if c[0] == 'Code':
           count += 1
        if c[1] == 'Mcq':
           count += 10
      print count
      What is the output of the following program?
5.
      D = dict()
      for x in enumerate(range(2)):
        D[x[0]] = x[1]
        D[x[1]+7] = x[0]
      print(D)
      What is the output/error in the following program?
6.
      D = \{1:1, 2:'2', '1':1, '2':3\}
      D['1'] = 2
      print(D[D[D[str(D[1])]])
```

```
What is the output/error in the following program?
7.
      D = \{1 : \{'A' : \{1 : "A"\}, 2 : "B"\}, 3 : "C", 'B' : "D", "D": 'E'\}
      print(D[D[D[1][2]]], end = " ")
      print(D[D[1]["A"][2]])
      What is the output/error in the following program?
8.
      D = dict()
      for i in range (3):
         for j in range(2):
           D[i] = j
      print(D)
      What is the output/error in the following program?
9.
      x = ['ab', 'cd']
      for i in x:
      x.append(i.upper())
      print(x)
      What is the output/error in the following program?
10.
      i = 1
      while True:
         if i\%3 == 0:
           break
        print(i)
      i + = 1
```

	B. TECH FIRST YEAR						
Cou	rse Co	de	AASL0151	LTP	Credit		
Cou	rse Tit	tle	Professional Communication Lab	0 0 2	1		
			Suggested list of Experiment	1			
Sr.	Name	e of E	Experiment				
No.							
1	Extem	pore s	peech& Jam Sessions (4 hrs)				
2	Group	Discu	ssion (4 hrs)				
3	Presen	tation	s (Individual and group) (4 hrs)				
4	Listeni	ing Pra	actice (2 hrs)				
5	News/	Book	Review (Presentation based) (4 hrs)				
Lab	Cour	se O	itcome:				
At th	e end of	the co	ourse students will be able to -				
CO 1 Learn to		Learn	to use English language for communicating ideas	S.			
CO 2 Dev		Develo	p interpersonal skills and leadership abilities.				
CO 3 Pra		Practic	e their public speaking skills and gain confidenc	e in it.			
CC	O 4 F	Realiz	e the importance of analytical listening during co	mmunication.			
CO 5 Apply critical thinking skills in interpreting texts and discourses.		iscourses.					

Course Code		AME0152	LTP	Credit
Course Ti	itle	Engineering Graphics & Solid Modelling (003	1.5
Course ob	jective:			1
1	To famili	arize the students with the concepts of Engineering Graphics and	provide	
	understan	ding of the drafting, principles, instruments, standards, conventio	ns of	
	drawings	scales, curves etc.		
2	To impar	knowledge about projections of point, lines and planes.		
3	To make	the students able tounderstandorthographic projections of simp	le solids ar	nd
	their secti	ons and development of curves for lateral surfaces		
4	To make	them capable to prepare engineering drawing using CAD software	e.	
5	To make	them capable to prepare engineering drawing using CREO softwa	ıre.	
Pre-requi	sites: Kno	wledge of basic geometry.		
		Course Contents / Syllabus	T	
UNIT-I		Introduction		hours
	_	ering graphics, Convention for Lines and their uses, Symbols for		materials
and surface	finish, Met	hods of dimensioning, Scales, Cycloidal curves and involutes. (1	Sheet)	
UNIT-II		Projection of points, lines and planes	(6 hours
Projection o	f points, lir	nes and planes. (1 Sheet)		
UNIT-III		Projection of solids and Sections of solids and		6 hours
		Development of surfaces		
Orthographi	c projectio	ns of regular solids. Projection of section of regular solids. De	velopment	of lateral
surfaces of r			-	
UNIT-IV		Introduction to CAD		9 hours
Introduction	to Compu	ter Aided Drawing: Drawing practice using various commands	(Array, blo	ck, scale,
	_	etc.), Absolute coordinate systems, Polar coordinate systems and	-	
systems, Dra	awing prac	tice using dimensioning, Drawing of 2D planes; circle, polygons,	ellipse etc,	Drawing
practice using	ng 3D prin	nitives; Drawing of cone Prism, pyramid etc.; Create solids us	ing extrude	, revolve
commands,	Working d	rawings of various mechanical systems. (4 Sheets)		
UNIT-V		Introduction to CREO		9 hours
Introduction	to CREO	Parametric, features of CREO, concepts- modeling, parametric,	, associativ	e, feature
hased skets	h entities-	inference lines, center lines, circle, arc, ellipse, rectangle, slots,	polygon, et	tc, sketch
baseu, skeit				
	chamfer, o	ffset, trim, extend, split, mirror, move, copy, rotate, scale, stretch	etc. dimens	sioning (4

B. TECH FIRST YEAR

Course outcome:	After completion of this course students will be able to	
CO 1	Apply the basic principles of engineering graphics to draw various	K_1, K_2
	types of Scales, Cycloidal and involutes curves.	
CO 2	Draw and develop the projections of points lines and planes.	K_1, K_2
CO 3 Draw orthographic projection of solids and their sections and draw the		K ₃
	lateral surfaces.	
CO 4	Apply CAD software to draw 2D and 3D drawing.	K ₂
CO 5	Apply CREO software to draw 2D and 3D drawing.	K ₂ , K ₃

A Textbook of Engineering Drawing- Dr R.K. Dhawan, S.Chand Publication, Revised edition-2015 Engineering Graphics and Design- P.S. Gill, Katson books, Revised edition-2018

Reference Books

- (1) **Engineering Drawing** N.D. Bhatt & V.M. Panchal, 48thedition, 2005- Charotar Publishing House, Gujarat.
- (2) **Computer Aided Engineering Drawing** S. Trymbaka Murthy, I.K. International Publishing House Pvt. Ltd., New Delhi, 3rdrevised edition-2006

Video links

Unit 1

https://www.youtube.com/watch?v=uojN7SOHPBw

https://youtu.be/w2-a EzO4-Q

https://www.youtube.com/watch?v=n9iQcttWHAo

Unit 2

https://www.youtube.com/watch?v=fK4h5gM73w8&list=PLIhUrsYr8yHxEk_Jv8yOatnDcr6KYK3j https://www.youtube.com/watch?v=FtugLo9DMw8&list=PLIhUrsYr8yHz_FkG5tGWXaNbIxVcibQvV https://www.youtube.com/watch?v=AoNIOxnxDO0&list=PLIhUrsYr8yHx7TVB51jN3HZVyW3R6RiBg

Unit 3

https://www.youtube.com/watch?v=YV4RZNQ2yB8&list=PLIhUrsYr8yHxARPzEFz1nXgt8j6xF_tEm https://www.youtube.com/watch?v=vlYAGkWmiW8&list=PLIhUrsYr8yHwdB96ft6c0Uwc4SDCLuG1v&i ndex=5

 $https://www.youtube.com/watch?v=Vo9LC9d7FQA\&list=PLIhUrsYr8yHxVky7bfrnbRcdXcHjT_K83\&index=1$

youtube.com/watch?v=t9gepMkey0w&list=PLItCiRV7ABU4SUL7gYOSiwmMlN1t -gQl&index=2

Unit 4

https://www.youtube.com/watch?v=ifM0JQ6-Nus

https://www.youtube.com/watch?v=tHrfxjgFQt8

https://www.youtube.com/watch?v=c1kGuiYEHh0

https://www.youtube.com/watch?v=UKpCFYWK7q4&t=14s

https://www.youtube.com/watch?v=R8Hd7DUZcF0

https://www.youtube.com/watch?v=rzXWDgfcxec

https://www.youtube.com/watch?v=QnN8A1mIUYY

https://www.youtube.com/watch?v=Gx3yy5lKumA

https://www.youtube.com/watch?v=tnylweRokkw

Unit 5

https://www.youtube.com/watch?v=sVWsUS 7V6s

https://www.youtube.com/watch?v=KsMil9ND5E8

https://www.youtube.com/watch?v=GGxmUWBoqcg

	B. TECH FIRST YEAR					
Course Co	irse Code AME0152		2	LTP	Credit	
Course Tit	tle	Engineer	ing Graphics & Solid Modelling	003	1.5	
			Suggested list of Experiment	I	l	
Sheet No.	Ex	periment	Name of Experiment			
	No	-)•				
1.	1		To draw plain scale and diagonal scale.			
2.	1		To draw projection of points, lines and planes.			
3.	1		To draw orthographic projection of regular solids			
	2		To draw section of regular solids.			
4.	1		To draw development of lateral surfaces of simple	e solids.		
	2		To draw cycloidal or involute curve.			
5.	1		Initiating the Graphics Package; Setting the pap	er size, spac	e; setting	
			the limits, units; use of snap and grid commands in	n AutoCAD		
	1		To create 2D view of a center pin with given dime	nsions in Au	toCAD.	
6.	2		To create 2D view of abase plate with given dimer	sions in Aut	oCAD.	
	3		To create 2D view of a bush with given dimension	s in AutoCA	D.	
7	1		To create 3D view of a washer in AutoCAD.			
7.	2		To create 3D view of a guide pin in AutoCAD.			
	3		To create 3D view of a lock nut in AutoCAD.			
8.	1		To create drawings of given machine components	in AutoCAD).	
9.	1		To understand basic of CREO			
	2		To understand basic sketching in CREO			
10.	1		To understand basic par modelling in CREO u	sing differen	t options	
			aiding constructions like extrude, hole, ribs, shell	etc.		
11.	1		Introduction to CREO Parametric 'sketch featu	res' (revolve	e, sweep,	
			helical sweep, sweep blend etc.			
12.	1		Introduction to CREO Parametric 'edit features'		y, mirror	
			tool) and 'place features' (holes, shells and drafts)	•		

B. TECH FIRST YEAR						
Course Code	AAS0204	L	T	P	Credit	
Course Title	Mathematical Foundations -II	3	1	0	4	

Course objective: The objective of this course is to familiarize the engineering students with techniques of solving Ordinary Differential Equations, Partial Differential Equation, Laplace Transform and Function of complex variable and its application in real world. It aims to equip the students with adequate knowledge of mathematics that will enable them in formulating problems and solving problems analytically.

Pre-requisites:Knowledge of Engineering Mathematics –I and Mathematics upto 12th standard.

Course Contents / Syllabus

UNIT-I Multivariable Calculus

8 hours

Multiple integration: Double integral, Triple integral, Change of order of integration, Change of variables, Application: Areas and volume, Improper integrals, Beta & Gama function and their properties, Dirichlet's integral and its applications.

UNIT-II Ordinary Differential Equation of Higher Order

10 hours

Linear differential equations of nth order with constant coefficients, Complementary function and Particular integral, Simultaneous linear differential equations, Solution of second order differential equations by changing dependent & independent variables, Method of variation of parameters, Application of ordinary differential equation.

UNIT-III Partial Differential Equation

8 hours

Solution of first order Lagrange's linear partial differential equations, Second order linear partial differential equations with constant coefficients(homogeneous and non-homogeneous), classification of second order partial differential equations.

UNIT-IV | Laplace Transform

8 hours

Laplace transform, Existence theorem, Laplace transforms of derivatives and integrals, Initial and final value theorems, Unit step function, Dirac- delta function, Laplace transform of periodic function, Inverse Laplace transform, Convolution theorem, Application to solve simple linear and simultaneous differential equations.

UNIT-V Aptitude-II

8 hours

Ratio, Proportion & Partnership, Problem of ages, Allegation & Mixture, Direction, Blood relation, Simple & Compound interest

Course outcome:

CO 1	Apply multiple integral to find area and volume.	K ₃
CO 2	Apply the concept of differentiation to solve differential equations.	K ₃

CO 3	Illustrate the solution of partial differential equation of second order.	K ₂
CO 4	Apply the Laplace transform to solve ordinary differential equations	K ₃
CO 5	Solve the problems of Proportion & Partnership, Problem of ages,	K ₃
	Allegation & Mixture, Direction, Blood relation, Simple & Compound	
	interest	

- (1) B. V. Ramana, Higher Engineering Mathematics, Tata McGraw-Hill Publishing Company Ltd..
- (2) B. S. Grewal, Higher Engineering Mathematics, Khanna Publisher.

Reference Books

- 1. E. Kreyszig, Advance Engineering Mathematics, John Wiley & Sons.
- 2. Peter V. O'Neil, Advance Engineering Mathematics, Thomson (Cengage) Learning.
- 3. Maurice D. Weir, Joel Hass, Frank R.Giordano, Thomas, Calculus, Eleventh Edition, Pearson.
- 4. G.B Thomas, R L Finney, Calculus and Analytical Geometry, Ninth Edition Pearson.
- 5. James Ward Brown and Ruel V Churchill, Fourier Series and Boundary Value Problems, 8th Edition-Tata McGraw-Hill
- 6. D. Poole, Linear Algebra: A Modern Introduction, 2nd Edition, Brooks/Cole.
- 7. Veerarajan T., Engineering Mathematics for first year, Tata McGraw-Hill, New Delhi.
- 8. Charles E Roberts Jr, Ordinary Diffrential Equations, Application, Model and Computing, CRC Press T&F Group.
- 9. Ray Wylie C and Louis C Barret, Advanced Engineering Mathematics, 6th Edition, Tata McGraw-Hill.
- 10. P. Sivaramakrishna Das and C. Vijayakumari, Engineering Mathematics, 1st Edition, Pearson India Education Services Pvt. Ltd.
- 11. Advanced Engineering Mathematics By Chandrika Prasad, Reena Garg Khanna Publishing House, Delhi.
- 12. Quantitative Aptitude by R.S. Aggrawal.

Link:

Unit 1	
	https://www.youtube.com/watch?v=3BbrC9JcjOU
	https://www.youtube.com/watch?v=-DduB46CoZY
	https://www.youtube.com/watch?v=VvKAuFBJLs0
	https://www.youtube.com/watch?v=4rc3w1sGoNU
	https://www.youtube.com/watch?v=X6kp2o3mGtA&t=1003s
	https://www.youtube.com/watch?v=wtY5fx6VMGQ&t=1151s
	https://www.youtube.com/watch?v=-I3HUeHi1Ys&t=1933s
	https://www.youtube.com/watch?v=kfv9h3c46CI
	https://www.youtube.com/watch?v=9 m36W3cK74
	https://www.youtube.com/watch?v=HQM7XMd5QQo

Unit 2	https://www.youtube.com/watch?v=Ql42qcOLKfo&t=7s
	https://www.youtube.com/watch?v=qIyx1kFTqT8
	https://www.youtube.com/watch?v=n_3ZmnVnrc4
	https://www.youtube.com/watch?v=19Vt7ds8Lvw
Unit 3	https://youtu.be/NmRQ3sjp8Eo
	https://youtu.be/gG_bDhPibQo
Unit 4	https://youtu.be/nmp-5tSp-UY
	https://youtu.be/6ANT4eD6fII
	https://youtu.be/c9NibpoQjDk
	https://www.youtube.com/playlist?list=PLNOGlXC4kCBT8G5pWCrH71hmwaAvwsBY3
Unit 5	https://www.GovernmentAdda.com

		B.TECH FIRST YEAR				
Course	Code	AAS0201A	L	T	P	Credit
Course '	Title	Engineering Physics	3	1	0	4
Course	object	ive:				1
1	То рі	rovide the knowledge of Relativistic Mechanics and their	uses	to en	gineer	ring
	applications.					
2	To pr	ovide the knowledge of Quantum Mechanics and to explore	e pos	sible		
engineering utilization.						
3 To provide the knowledge of interference and diffraction.						
4						
	engin	eering applications.				
5	To pr	ovide the basic knowledge of Optical Fiber and Laser whic	h is n	ecessa	ary to	
	under	estand the working of modern engineering tools and techniq	ues.			

Pre-requisites: Newton's laws of motions, scalar and vectors, electricity and magnetism, basic laws of optics.

Course Contents / Syllabus

UNIT-I Relativistic Mechanics

8 hours

Frame of reference, Inertial & non-inertial frames, Galilean transformations, Michelson Morley experiment, Postulates of special theory of relativity, Lorentz transformations, Length contraction, Time dilation, Velocity addition theorem, Variation of mass with velocity, Einstein's mass energy relation, Relativistic relation between energy and momentum, Massless particle.

Some engineering applications(qualitative): Global positioning system (GPS), Application to Satellites.

UNIT-II Quantum Mechanics

8 hours

Introduction to wave-particle duality, de Broglie matter waves, Phase and group velocities, Heisenberg's uncertainty principle and its applications, Wave function characteristics and significance, Time-dependent and time- independent Schrödinger's wave equations, Particle in one-dimensional rigid box, Theory of Quantum excitation of the Higgs field (Higgs Boson or GOD particle)(qualitative).

UNIT-III Wave Optics

10 hours

Coherent sources, Interference in uniform and wedge shaped thin films, Necessity of extended sources, Newton's Rings and its applications, Fraunhofer diffraction at single slit and at double slit, absent spectra, Diffraction grating, grating spectra, Rayleigh's criterion of resolution, Resolving power of grating, Optical filters.

UNIT-IV Semiconductor Physics and Information Storage

6 hours

- (a) Introduction to the concept of electrical conductivity, conductivity of conductors and semiconductors, Fermi-Dirac probability distribution function, Position of Fermi level in intrinsic semiconductors and extrinsic semiconductors, variation of Fermi level with temperature (qualitative), Photovoltaic effect, working of a solar cell on the basis of band diagrams and Applications.
- (b) Basics of magnetic, and semiconductor memories

UNIT-V Fiber Optics & Laser 8 hours

Fiber Optics: Introduction to fiber optics, Acceptance angle, Numerical aperture, Normalized frequency, Classification of fiber, Attenuation and Dispersion in optical fibers.

Laser: Absorption of radiation, Spontaneous and stimulated emission of radiation, Einstein's coefficients, Population inversion, Ruby Laser, He-Ne Laser.

Recent applications of optical fibers and Laser (Qualitative): Laser-guided UAV (Drone).

Course outcome: After completion of this course students will be able to:

CO 1	Solve the relativistic mechanics problems	K1,K2,K3
CO 2	Apply the concept of quantum mechanics	K1,K2,K3
CO 3	Apply the laws of optics and their application in various processes	K1,K2,K3
CO 4	Define the laws of semiconductors.	K1,K2
CO 5	Explain the working of modern engineering tools and techniques of optical	K1,K2
	fiber and laser.	

Text books

- 1. A. Beiser, Concepts of Modern Physics (McGraw Hill)
- 2. Brijlal&Subramanian,Optics (S. Chand)
- 3. Neeraj Mehta, Applied Physics for Engineers (PHI Learning, New)

Reference Books

- 1. Robert Resnick, Introduction to Special Theory of Relativity (Wiley)
- 2. Katiyar and Pandey, Engineering Physics: Theory and Practical (Wiley India)
- 3. H. K. Malik and A. K. Singh, Engineering Physics- (McGrawHill)
- 4. J.W. Jewett , Jr. and R. A. Serway , Physics for Scientists and Engineers with Modern Physics,7th Edn. (CENGAGE Learning)
- 5. C. Kittel, Solid State Physics,7th Edn. (Wiley Eastern)
- 6. V. Raghavan, Materials Science and Engineering (Prentice Hall, India)
- 7. S.O. Pillai, Solid State Physics,5th Edn (New Age International)
- 8. R. Booker and E. Boysen, Nanotechnology (Wiley Publ.)
- 9. K.Rajagopal, Engineering Physics, 2nd Edn. (PHI Learning)
- 10. G. Aruldhas, Engineering Physics (PHI Learning)
- 11. S.D. Jain and G.S. Sahasrabudhe, Engineering Physics (Universities Press)
- 12. L. F. Bates, Modern Magnetism, (Cambridge Univ. Press)
- 13. F.T.S.Yu, X.-Y.Yang, Introduction to Optical Engineering (Cambridge Univ. Press)
- 14. G.Keiser, Optical Communications Essentials (Tata McGrawHill)

B. TECH FIRST YEAR							
Course Code	ACSE0203	LTP	Credits				
Course Title	Design Thinking I	310	4				
C 01:	. •						

Course Objectives:

The objective of this course is to familiarize students with design thinking process as a tool for breakthrough innovation. It aims to equip students with design thinking skills and ignite the minds to create innovative ideas, develop solutions for real-time problems

Pre-requisites: None

Course Contents / Syllabus

UNIT-I Introduction 8 HOURS

Introduction to design thinking, traditional problem solving versus design thinking, history of design thinking, wicked problems. Innovation and creativity, the role of innovation and creativity in organizations, creativity in teams and their environments, design mindset. Introduction to elements and principles of design, 13 Musical Notes for Design Mindset, Examples of Great Design, Design Approaches across the world

UNIT-II Ethical Values and Empathy

8 HOURS

Understanding humans as a combination of I (self) and body, basic physical needs up to actualization, prosperity, the gap between desires and actualization. Understanding culture in family, society, institution, startup, socialization process. Ethical behavior: effects on self, society, understanding core values and feelings, negative sentiments and how to overcome them, definite human conduct: universal human goal, developing human consciousness in values, policy, and character. Understand stakeholders, techniques to empathize, identify key user problems. Empathy tools- Interviews, empathy maps, emotional mapping, immersion and observations, customer journey maps, and brainstorming, Classifying insights after Observations, Classifying Stakeholders, Do's &Don'ts for Brainstorming, Individual activity- 'Moccasin walk'

UNIT-III Problem Statement and Ideation

10 HOURS

Defining the problem statement, creating personas, Point of View (POV) statements. Research-identifying drivers, information gathering, target groups, samples, and feedbacks. Idea Generation-basic design directions, Themes of Thinking, inspirations and references, brainstorming, inclusion, sketching and presenting ideas, idea evaluation, double diamond approach, analyze – four W's, 5 why's, "How Might We",Defining the problem using Ice-Cream Sticks, Metaphor & Random Association Technique, Mind-Map,ideation activity games - six thinking hats, million-dollar idea, introduction to visual collaboration and brainstorming tools - Mural, JamBoard

UNIT-IV Critical Thinking

6 HOURS

Fundamental concepts of critical thinking, the difference between critical and ordinary thinking, characteristics of critical thinkers, critical thinking skills- linking ideas, structuring arguments, recognizing incongruences, five pillars of critical thinking, argumentation versus rhetoric, cognitive

bias, tribalism, and politics. Case study on applying critical thinking on different scenarios.

UNIT-V Logic and Argumentation

8 HOURS

The argument, claim, and statement, identifying premises and conclusion, truth and logic conditions, valid/invalid arguments, strong/weak arguments, deductive argument, argument diagrams, logical reasoning, scientific reasoning, logical fallacies, propositional logic, probability, and judgment, obstacles to critical thinking. Group activity/role plays on evaluating arguments

Course outcome: After completion of this course, students will be able to

CO 1	Develop a strong understanding of the design process and apply it in a variety of business settings	K2,K3
CO 2	Analyze self, culture, teamwork to work in a multidisciplinary environment and exhibit empathetic behavior	K3
CO 3	Formulate specific problem statements of real time issues and generate innovative ideasusing design tools	K3,K6
CO 4	Apply critical thinking skills in order to arrive at the root cause from a set of likely causes	K3
CO 5	Demonstrate an enhanced ability to apply design thinking skills for evaluation of claims and arguments	K3,K4

Textbooks

- 1. Arun Jain, UnMukt: Science & Art of Design Thinking, 2020, Polaris
- 2. Jeanne Liedta, Andrew King and Kevin Benett, Solving Problems with Design Thinking Ten Stories of What Works, 2013, Columbia Business School Publishing
- 3. RR Gaur, R Sangal, G P Bagaria, A Foundation Course in Human Values and Professional Ethics, First Edition, 2009, Excel Books: New Delhi

Reference Books

- 1. Vijay Kumar, 101 Design Methods: A Structured Approach for Driving Innovation in Your Organization, 2013, John Wiley and Sons Inc, New Jersey
- 2. BP Banerjee, Foundations of Ethics and Management, 2005, Excel Books
- 3. Gavin Ambrose and Paul Harris, Basics Design 08: Design Thinking, 2010, AVA Publishing SA
- 4. Roger L. Martin, Design of Business: Why Design Thinking is the Next Competitive Advantage, 2009, Harvard Business Press, Boston MA

NPTEL/ YouTube/ Web Link

Unit I

https://nptel.ac.in/courses/110/106/110106124/

https://nptel.ac.in/courses/109/104/109104109/

https://designthinking.ideo.com/

https://blog.hypeinnovation.com/an-introduction-to-design-thinking-for-innovation-managers

https://www.creativityatwork.com/design-thinking-strategy-for-innovation/

https://www.youtube.com/watch?v=GFffb2H-gK0

Unit II

https://aktu.ac.in/hvpe/

http://aktu.uhv.org.in/

https://nptel.ac.in/courses/110/106/110106124/

https://swayam.gov.in/nd1 noc19 mg60/preview

Unit III

https://nptel.ac.in/courses/110/106/110106124/

https://swayam.gov.in/nd1 noc19 mg60/preview

https://www.udemy.com/course/design-thinking-for-beginners/

https://www.designthinking-methods.com/en/

 $\underline{https://www.interaction-design.org/literature/article/personas-why-and-how-you-should-use-them}$

Unit IV

https://www.forbes.com/sites/sap/2016/08/25/innovation-with-design-thinking-demands-critical-

thinking/#340511486908

https://www.criticalthinking.org/pages/defining-critical-thinking/766

Unit V

https://www.udemy.com/course/critical-thinker-academy/

https://swayam.gov.in/nd2_aic19_ma06/preview

B. TECH FIRST YEAR						
Course Code	ACSE0202	L T P	Credit			
Course Title	Problem solving using Advanced Python	3 1	0 4			
Course object	tive: The objective of the course is to make its stu	dents	able			
1	1 To learn the Object Oriented Concepts in Python					
2	To learn the concept of reusability through inheritance and polymorphism					
3	To impart the knowledge of functional programming					
4	To learn the concepts of designing graphical user interfa	ices				
5	To explore the knowledge of standard Python libraries					
Pre-requisites of python progra	Students are expected to have basic knowledge of programming.	gramm	ing concepts			
	Course Contents / Syllabus					
UNIT-I	Classes and Objects		8 hours			
-		constructor in python, parametrized constructor, Magic Methods in python, Object as an argument, Instances as Return Values, namespaces UNIT-II Object Oriented Concepts 8 hours				
Introduction to 1			0 110 411 5			
Class's Method, Introspection: In	the Specialization, Inheritance, Types of inheritance, In Method overriding, abstract class, MRO and super (), Pontrospecting types, Introspecting objects, Introspecting ect tools	lymorp	the Parent			
Class's Method,	Method overriding, abstract class, MRO and super (), Pontrospecting types, Introspecting objects, Introspecting	lymorp	the Parent hism es, inspect			
Class's Method, Introspection: In modules, introsp UNIT-III Map, filter, Redu	Method overriding, abstract class, MRO and super (), Pontrospecting types, Introspecting objects, Introspecting ect tools	lymorp g scop	the Parent hism es, inspect			
Class's Method, Introspection: In modules, introsp UNIT-III Map, filter, Redu	Method overriding, abstract class, MRO and super (), Pontrospecting types, Introspecting objects, Introspecting ect tools Functional Programming Ince, Comprehensions, Immutability, Closures and Decorate	lymorp g scop	the Parent hism es, inspect 8 hours enerators,			
Class's Method, Introspection: In modules, introsp UNIT-III Map, filter, Redu Co-routines, itera UNIT-IV Ipywidgets Pack	Method overriding, abstract class, MRO and super (), Pontrospecting types, Introspecting objects, Introspecting ect tools Functional Programming Ice, Comprehensions, Immutability, Closures and Decorators, Declarative programming GUI Programming age, Numeric Widgets, Boolean Widgets, Selection Widgets, Color Picker, Container Widgets, Creating a GUI A	lymorp g scop ators, g gets, Str	the Parent hism es, inspect 8 hours enerators, 8 hours ring			
Class's Method, Introspection: In modules, introsp UNIT-III Map, filter, Redu Co-routines, itera UNIT-IV Ipywidgets Pack Widgets, Date Pi	Method overriding, abstract class, MRO and super (), Pontrospecting types, Introspecting objects, Introspecting ect tools Functional Programming Ice, Comprehensions, Immutability, Closures and Decorators, Declarative programming GUI Programming age, Numeric Widgets, Boolean Widgets, Selection Widgets, Color Picker, Container Widgets, Creating a GUI A	lymorp g scop ators, g gets, Str	the Parent hism res, inspect 8 hours renerators, 8 hours ring tion,			
Class's Method, Introspection: In modules, introspection: In modules, introspection: UNIT-III Map, filter, Redu Co-routines, iterative UNIT-IV Ipywidgets Pack Widgets, Date Particular, button, or UNIT-V	Method overriding, abstract class, MRO and super (), Pontrospecting types, Introspecting objects, Introspecting ect tools Functional Programming Ice, Comprehensions, Immutability, Closures and Decorators, Declarative programming GUI Programming age, Numeric Widgets, Boolean Widgets, Selection Widgets, Color Picker, Container Widgets, Creating a GUI Acanvas.	lymorp g scop ators, g gets, Str	the Parent hism ses, inspect 8 hours enerators, 8 hours sing tion, 8 hours			
Class's Method, Introspection: In modules, introspection: In modules, introspection: In Map, filter, Redu Co-routines, iterative UNIT-IV Ipywidgets Pack Widgets, Date Programmer Tkinter, button, or UNIT-V NumPy: Basic On Data types, Read aggregation, Me Manipulation of	Method overriding, abstract class, MRO and super (), Pontrospecting types, Introspecting objects, Introspecting ect tools Functional Programming Ice, Comprehensions, Immutability, Closures and Decorators, Declarative programming GUI Programming age, Numeric Widgets, Boolean Widgets, Selection Widgets, Color Picker, Container Widgets, Creating a GUI Actanvas. Libraries in Python Operation, Indexing, slicing and Iterating, multidimensional and writing data on Files, Pandas: Series and Data rge Data Frames, Generate summary tables, Group data data. SciPy: Introduction to SciPy, Create function,	gets, Strapplicate Frame into lo module	the Parent hism res, inspect 8 hours renerators, 8 hours ring tion, 8 hours rays, NumPy s, Grouping, gical pieces, es of SciPy.			
Class's Method, Introspection: In modules, introspection: In modules, introspection: In Map, filter, Redu Co-routines, iterative UNIT-IV Ipywidgets Pack Widgets, Date Programmer Tkinter, button, or UNIT-V NumPy: Basic On Data types, Read aggregation, Me Manipulation of Matplotlib: Sca subplots, Plotting	Method overriding, abstract class, MRO and super (), Pontrospecting types, Introspecting objects, Introspecting ect tools Functional Programming Ice, Comprehensions, Immutability, Closures and Decorators, Declarative programming GUI Programming age, Numeric Widgets, Boolean Widgets, Selection Widgets, Color Picker, Container Widgets, Creating a GUI Actanvas. Libraries in Python Decration, Indexing, slicing and Iterating, multidimensional and writing data on Files, Pandas: Series and Data rge Data Frames, Generate summary tables, Group data	gets, Strapplicate into lo module e Style, ave plot	the Parent hism les, inspect 8 hours enerators, 8 hours ling lion, 8 hours lays, NumPy list, Grouping, gical pieces, les of SciPy. Figures and			

At the end of course, the student will be able to

Course outcome:

CO 1	Define classes and create instances in python	K_1, K_2
CO 2	Implement concept of inheritance and polymorphism using python	K ₃
CO 3	Implement functional programming in python	K ₂
CO 4	Create GUI based Python application	K ₃
CO 5	Applythe concept of Python libraries to solve real world problems	K ₃ , K ₆

- (1) Magnus Lie Hetland, "Beginning Python-From Novice to Professional"—Third Edition, Apress
- (2) Peter Morgan, Data Analysis from Scratch with Python, AI Sciences
- (3) Allen B. Downey, "Think Python: How to Think Like a Computer Scientist", 2nd edition, Updated for Python 3, Shroff/O'Reilly Publishers, 2016
- (4) Miguel Grinberg, Developing Web applications with python, OREILLY

Reference Books

- (1) Dusty Phillips, Python 3 Object-oriented Programming Second Edition, O'Reilly
- (2) Burkhard Meier, Python GUI Programming Cookbook Third, Packt
- $(3)\ DOUG\ HELLMANN,\ THE\ PYTHON\ 3\ STANDARD\ LIBRARY\ BY\ EXAMPLE,\ :Pyth$
- 3 Stan Libr Exam 2 (Developer's Library) 1st Edition, Kindle Edition.
- (4) Kenneth A. Lambert, —Fundamentals of Python: First Programs, CENGAGE Learning, 2012.

E-books& E-Contents:

- (1)https://www.pdfdrive.com/a-python-book-beginning-python-advanced-python-and-python-exercises-e125280.html
- (2)https://www.pdfdrive.com/a-python-book-beginning-python-advanced-python-and-python-e9236005.html
- (3)https://www.pdfdrive.com/learn-python-in-one-day-and-learn-it-well-python-for-beginners-with-hands-on-project-the-only-book-you-need-to-start-coding-in-python-immediately-e183833259.html
- (4)https://www.pdfdrive.com/python-programming-python-programming-for-beginners-python-programming-for-intermediates-d180663309.html
- (5)https://www.pdfdrive.com/python-programming-python-programming-for-beginners-python-programming-for-intermediates-d180663309.html
- (6) https://realpython.com/tutorials/advanced/

Reference Links

Unit 1-https://nptel.ac.in/courses/106/106/106106145/

Unit-2-https://www.python-course.eu/python3 inheritance.php

Unit -3 https://realpython.com/courses/functional-programming-python/

Unit-4: https://realpython.com/python-gui-tkinter/

Unit-5: https://nptel.ac.in/courses/106/107/106107220/

https://nptel.ac.in/courses/106/106/106106212/

https://nptel.ac.in/courses/106/105/106105152/ https://www.youtube.com/watch?v=98YeQpmQeH8

https://www.youtube.com/watch?v=u9x475OGj U

https://www.youtube.com/watch?v=HFW7eA9wUxY

 $\underline{https://www.youtube.com/watch?v=byHcYRpMgI4}$

https://www.youtube.com/watch?v=9N6a-VLBa2I

https://www.youtube.com/watch?v=Ta1bAMOMFOI

https://www.youtube.com/watch?v=FsAPt 9Bf3U

https://www.youtube.com/watch?v=LwPTfwlry1s

https://www.youtube.com/watch?v=YXPyB4XeYLA

https://www.youtube.com/watch?v=dVr7r7QgLrk&t=21s

Students may follow Links given below to get certification in course of Advanced python

Link for Certification in Python

https://swayam.gov.in/nd1_noc20_cs36/preview

https://swayam.gov.in/nd1_noc20_cs46/preview

B.TECH FIRST YEAR(Foreign Language)					
Course Code	AASL0202	LTP	Credit		
Course Title	French	200	02		
Course objectiv	e:				
1	An introduction to French language and culture - Students will learn to understand and articulate in day to day, real-life situations.				
2	The course provides a foundation in the four basic skills LSRW (Listening, Speaking, Reading, and Writing) of language learning.				

Pre-requisite:

• The student should be able to communicate in English.

Course Contents / Syllabus

UNIT-I	Introduction to French	7 Hours
--------	-------------------------------	---------

- > Basic greetings and introductions
- > Differences and similarities between English and French alphabets
- > Recognize and spell simple words and phrases in French
- > Commonly used nouns and adjectives

UNIT-II	Vocabulary Building	8 Hours
---------	---------------------	---------

- > Introduce oneself and others
- > Identify, speak and understand the days of the week/ months/ seasons/colours
- > Speak and understand simple weather expressions
- > Understand, ask and answer about date of birth/ important dates and age
- > Identify, understand and write numbers from 1-60
- > Use the masculine and feminine of regular nouns and adjectives (petit/ grand/ blond/ rouge/ sympa)

Everyday Common Simple Sentences 7 Hours	UNIT-III	Everyday Common Simple Sentences	7 Hours
--	----------	---	---------

- ➤ In the city/ naming places and buildings
- > Means of transport / basic directions
- > Listen to, understand, and respond to everyday conversation
- > Respond to questions about ourselves and family members
- > Use the singular and plural of regular nouns (-s).

UNIT-IV	Reading	10 Hours

- > Food, drink, groceries and meal
- ➤ Everyday life/ telling time
- > Making appointments
- > Use definite and indefinite articles.

UNIT-V Writing 8 Hours

- >> Fill in a simple form (fiched'inscription/carte d'identité)
- ➤ Describe pictures (Speak and Write)
- > Write a short text on oneself

Course outcome

At the end of the course students will be able to

CO 1	Recognize the basic sounds, letters, numbers, words and phrases of French.	
CO 2	Develop basic French vocabulary	
CO 3	Use simple phrases in real life conversations	
CO 4	Read simple sentences	
CO 5	Write simple sentences and fill in a form	

	B.TECH FIRST YEAR (Foreign Language)		
Course Code	AASL0203	LTP	Credit
Course Title	German	200	02
Course objectiv	e:		
1	An introduction to German language and culture. Students will learn to understand and articulate in day to day real-life situations.		
2	The course provides a foundation in the four basic skills LSRW (Listening, Speaking, Reading, and Writing) of language learning.		
Pre-requisites: The student	should be able to communicate in basic English.	1	
	Course Contents / Syllabus		
UNIT-I	Introduction to German	5	Hours
 Grammar: V personal pro simple sente verb conjug 	onouns, ence,		
UNIT-II	Vocabulary building		6 Hour
hobbies,numbers, m	building – the alphabet, nonths, seasons articles, singular and plural forms	1	
UNIT-III	Everyday common simple sentences		5 Hour
means of transport	and indefinite articles;		
negation kem and	ment, imperative		

food, drink, family / groceries and meals

Grammar: the accusative

Everyday life, telling time, making appointments

Grammar: prepositions am, um, von. bis; modal verbs, possessive articles

Leisure activity, celebrations

Grammar: separable verbs, the accusative, past tense of to have and to be

UNIT-V Writing 7 Hours

Contacts, filling basic information and forms

Grammar: dative

A short text about oneself. Grammar: changing prepositions

Professions

Grammar: perfect tense Clothes Health and the body Grammar: perfect tense and dative

Grammar: the imperative and modal verbs

Course outcome:

At the end of the course students will be able to

CO 1	Understand and be familiar with basic German and the culture	
CO 2	Recognise the foundational vocabulary	
CO 3	Use simple phrases in everyday conversations	
CO 4	Read simple sentences	
CO 5	Write simple sentences	
Text books		

1. NETZWERK Deutsch alsFremdsprache A1(Goyal, New Delhi, 2015)

- 2. Lagune 1
- 3. Schulz-Griesbach: Deutsch alsFremdsprache. Grundstufe in einem Band (for Grammar)

Online Practice Material

- 1. https://www.goethe.de/en/spr/kup/prf/prf/sd1/ueb.html
- 2. http://www.deutschkurse.passau.de/JM/images/stories/SKRIPTEN/a1 skript gr.pdf
- 4. https://www.schubert-verlag.de/aufgaben/arbeitsblaetter a1 z/a1 arbeitsblaetter index z.htm

B.TECH FIRST YEAR (Foreign Language)						
Course Code	AASL0204	LTP	Credit			
Course Title	Japanese 200 02					
Course objective:						
1	An introduction to Japanese language and culture. Students will learn to understand and articulate in day to day real-life situations.					
2	The course provides a foundation in the four basic skills LSRW (Listening, Speaking, Reading, and Writing) of language learning.					

Pre-requisites:

The student should be able to communicate in basic English.

The student should be keen to learn the language.

Course Contents / Syllabus			
UNIT-I	Introduction to Japanese	8 Hours	

Introduction to Japanese alphabet (Hirangana), phonetics and pronunciation.

- Introducing ourselves and others,
- Introduction to Japanese Language
- Types of Japanese scripts- HIRANGANA, KATAKANA,
- Basic pronunciation rules
- Time and numbers telling and asking the time, counting cardinal numbers,
- Grammar different types of verbs, nouns number & gender, pronouns, present and simple past tense.

UNIT-II	Vocabulary building	8 Hours
Uga simple sentences	to anguar hasia parsanal quastions	

Use simple sentences to answer basic personal questions

- Expressing gratitude
- Invitations
- Talking about plans
- Holidays
- Hotels & restaurants
- Town & country

Word order – sentence, question, negative

TOTAL CIAGO	ones, question, negative	
UNIT-III	Everyday common simple sentences	8 Hours

- Customer and shopkeeper
- Making a request
- Home/ Relatives/ Fruits/ Vegetables/Animals Grammar- Singular vs. Plural Question formation

UNIT-IV

Reading

8 Hours

- Transportation
- Week /Month names
- Shopping

Basic Japanese grammar rules – particles: \mathfrak{D} (ka), \mathfrak{L} (wa), \mathfrak{D} (no), \mathfrak{L} (to), \mathfrak{E} (o), \mathfrak{L} (ni), \mathfrak{L} (mo), \mathfrak{D} (ga), \mathfrak{D} (ya).

Grammar- Present, Past, Future

UNIT-V

Writing

8 Hours

Write short text on oneself

Grammar- Pronouns – subject, object, possessive, Modal verbs

Course outcome:

At the end of the course students will be able to

CO1	understand the basics of Japanese Language and its script.
CO2	recognise the foundational vocabulary.
CO3	use simple phrases in everyday conversations.
CO4	read simple sentences.
CO5	write simple sentences

References:

- https://www.youtube.com/watch?v=6p9Il j0zjc&ab channel=LearnJapanesewithJapanesePod101.com
- https://books.google.co.in/books?id=4nHnMa4ZwMC&newbks=0&printsec=frontcover&dqminna+no+nihong o&hl=en&source=newbks_fb&redir_esc=y#v=onepage&q=minna%20no%20nihongo&f=false

Course	Course Code AAS0251A LTP Credit						
Course Title E		Engineering Physics Lab	002		1		
	Suggested list of Experiment						
Sr.	Name of Experiment						
No.	(Minimum Ten experiments should be performed)						
1	To determine the wavelength of monochromatic light by Newton's ring.						
2	To determine the focal length of two lenses by nodal slide and to verify the formula for the focal						
		of combination of two lenses.					
3		rmine the specific rotation of cane sugar					
4		rmine the wavelength of spectral lines u					
5		rmine the specific resistance of a given		-	_		
6		y the variation of magnetic field along	the axis of curr	ent carrying - 0	Circular coil and then to		
		e the radius of the coil.					
7		fy Stefan's Law by electrical method.					
8		ly the Hall effect and determine the Ha	ll Coefficient,	carrier density	and mobility of a given		
		nductor material using hall effect setup.					
9		rmine the energy band gap of a given se		aterial.			
10 11		mine the coefficient of viscosity of a liqu	aid.				
12		tion of a voltmeter using potentiometer.					
13		on of a ammeter using potentiometer. rmine E.C.E. of copper using Tangent o	" Halmhaltz gal	vanamatan			
14		ermine the magnetic susceptibility of a			av using Quinakala tuha		
14	method		Terromagnenc	San (FeC13) t	by using Quincke's tube		
15		ly the hysteresis curve and then to	estimate the r	etentively and	coercivity of a given		
-		gnetic material.	estimate the i	cicini very una	ecciently of a given		
16		rmine the angle of divergence of laser be	eam using He-N	le Laser.			
17		rmine the wavelength of laser using diff					
18	To dete	rmine the numerical aperture of optical	fiber.				
Lab Co		utcome: After completion of this		nts willbeable	e to:		
		1					
CO 1	Apply t	he practical knowledge of the phenomer	non of interferen	nce, diffraction	and polarization.		
CO 2		and energy band gap and resistivity.					
CO 3	Develop	the measurement techniques of magne	tism.				
CO 4	Analyze	e the flow of liquids.					
Link:	•						
Unit 1	https://w	/www.youtube.com/watch?v=lzBK1Y4f1XA	&list=PL10WTj2	ZXSIIHKMnU4U	JCxpPsH-		
	_	06&index=11					
Unit 2	http://np	tel.ac.in/, http://www.mit.edu/					
Unit 3	https://w	/ww.youtube.com/watch?v=bWTxf5dSUBI	E,http://ocw.mit.	.edu/			
	1						

	http://nptel.ac.in/
Unit 4	https://www.youtube.com/watch?v=6vyYRnLvnqI
Unit 5	https://www.youtube.com/watch?v=0GD-18Jqnro, https://www.youtube.com/watch?v=dQhhcgn8YZo
	ntips://www.youtube.com/watch?v=dQnncgn8 Y Zo

		B. TECH FIRST YEAR			
Lab C	ode	ACSE0252	LTP	Cr	edit
Lab T	itle	Problem Solving using Advanced Python Lab	0 0 2	0	1
Cours	e outcom	e:At the end of course, the student will be able	e to	'	
CO 1	Write pro	grams to create classes and instances in python			K ₁ , K ₃
CO 2	write pro	grams to Implement concept of inheritance and polyn	norphism ι	ısing	K ₂ , K ₃
	python				
CO 3	Write pro	grams using functional programming in python			K ₄
CO 4	write prog	grams to create GUI based Python application			K ₃ , K ₄
CO 5	Developin	ng real life applications using python libraries to so	olve real v	vorld	K4, K6
	problems				
List of	f Experin	nent:			
S.No.		Name of Experiment			
	Class and	d Methods			
1	Python pr	rogram to demonstrate instantiating a class.			
2	Python pr	ogram to demonstrate use of class method and static met	hod		
3	Python program to implement constructors.				
4	Python program to show that the variables with a value assigned in the class				
	declaration, are class variables and variables inside methods and constructors are				
	instance v				
5		ogram to create Bank-account class with deposit, withdra	w function		
	Inheritar				
6	_	rogram to demonstrate single inheritance			
7		ogram to demonstrate multilevel inheritance			
8		rogram to demonstrate multiple inheritance			
9	_	rogram to demonstrate hierarchical inheritance			
10	, ,	rogram to demonstrate hybrid inheritance			
	Polymor	•			
11		rogram to demonstrate in-built polymorphic function			
12		rogram to demonstrate user defined polymorphic function	S		
13		rogram to demonstrate method overriding			
1.1		al Programming			
14		rogram to demonstrate working of map			
15	-	rogram to demonstrate working of filter			
16		rogram to demonstrate working of reduce			
17	• •	rogram to demonstrate immutable data types			
18		rogram to demonstrate Monkey Patching in Python	242		
19		rogram to demonstrate decorators with parameters in pyth	OII		
20	_	rogram to demonstrate conditional decorators			
21	Pytnon pi	rogram to demonstrate nested decorators			

22	Python program to demonstrate chain multiple decorators	
23	Python program to demonstrate use of generators	
24	Python program to demonstrate working of iterators	
25	Write a Python program to create a table and insert some records in that table.	
	Finally selects all rows from the table and display the records.	
	GUI Programming	
26	Python Program to understand working of various Tkinter widgets	
27	Create a Distance-time GUI calculator using Tkinter	
28	Write a NumPy program to calculate the difference between the maximum and the	
	minimum values of a given array along the second axis.	
29	Write a Python program to create a 2-D array with ones on the diagonal and zeros	
	elsewhere. Now convert the NumPy array to a SciPy sparse matrix in CSR format.	
30	Write a Python program to add, subtract, multiple and divide two Pandas Series.	
31	Write a program to Create Your Plot using python. Also add and delete axes.	
32	Write a program to plot data using seaborn and show the plot.	

		B. TECH FIRST YEAR					
Course	Course Code AME0251 L T P Credit						
Course	Course Title Digital Manufacturing Practices 0 0 3 1.5						
Course	object	ive:					
1	1 -	part knowledge to students about the latest technologacturing technology.	gical deve	elopments in			
2	To ma	acturing of job/product.	ry machi	ne tools for			
3		te the students understand constructional features, perming of CNC machines.	orinciple	and coding/			
4		lain current and emerging 3D printing technologies in		•			
5.	To imp	part fundamental knowledge of Automation and Roboti	cs.				
Pre-req	uisites	: Basic knowledge about materials and their properties	I				
		Course Contents / Syllabus					
UNIT-I	[B	Basics of Manufacturing processes	3	Hours			
Introduct	ion to v	workshop layout, engineering materials, mechanical	properties	of metals,			
introduct	ion to m	anufacturing processes, concept of Industry 4.0.					
UNIT-II Machining processes 5 Hours							
		conventional and CNC machines, machining para programming- G& M Codes	meters a	nd primary			
UNIT-I	III A	Additive manufacturing (3D printing)	3	Hours			
		additive manufacturing, 3D printing technologies, jection moulding.	reverse (engineering,			
UNIT-I	IV A	Automation and Robotics	3	Hours			
Introduct	ion to ba	asics of automation and robotics, classification based of	on geome	try and path			
movemen	nts. PTP	motion using robot arm.					
Total h	ours :1	4					
		ne: After completion of this course students will be	_				
CO 1		Inderstand various manufacturing process which are opplied in the industry.	K_1, K_2				
CO 2	co	demonstrate the construction and working of conventional machine tools and computer controlled pachine tools.	-/ -				

CO 3	Understand the programming techniques of CNC	K_1, K_2
	machines and Robotic arms.	
CO 4	Use the different 3D printing techniques.	K_1, K_2

A course in Workshop technology by B.S. Raghuwanshi, Vol I & II, Dhanpat Rai & sons, New Delhi (30%)

Industrial automation and Robotics by A.K. Gupta., S K Arora, Laxmi publication (30%)

CNC Fundamentals and Programming by P.M Agarwal, V.J Patel, Charotar Publication (25%)

Reference Books

- (1) Kalpakjian S. And Steven S. Schmid, "Manufacturing Engineering and Technology", 4th edition, Pearson Education India Edition, 2002. (80% syllabus)
- (2) Rapid Product Development, Kimura Fumihiko(25% syllabus)
- (3) CNC Machines by M.Adhitan, B.S Pabla; New age international. (25% syllabus)
- (4) CAD/CAM, by Groover and Zimmers, Prentice Hall India Ltd(25% syllabus)

	NPTEL/Youtube /Faculty video links:				
Unit 1	https://youtu.be/b1U9W4iNDiQ , https://youtu.be/QZdY3ZRY9RA, https://youtu.be/KX1_NqNTIqw , https://youtu.be/deAIYwPns6w				
Unit2	https://youtu.be/jF4F8Zr2YO8 , https://youtu.be/bDpfTzV6StA, https://youtu.be/6G3sHym7YSo				
Unit3	https://youtu.be/TZmYTfPfhNE , https://youtu.be/yW4EbCWaJHE				
Unit4	https://youtu.be/K-Zg1-fR9kU , https://youtu.be/xrwz9IxpMJg , https://youtu.be/j8vYClEnyk0				

B. TECH FIRST YEAR				
Course Code	AME0251	LTP	Credit	
Course Title	Digital Manufacturing Practices	003	1.5	

Suggested list of Experiments (At least 10 experiments to be performed)

Sr. No.	Name of Experiments
1	To perform facing, turning, taper turning, knurling, grooving and threading operations as per given drawing on lathe machine.
2	To prepare a T-Shape and U-shape work piece by filing, sawing, drilling in Fitting shop.
3	To cast a component using a single piece pattern in foundry shop,
4	To study the G-M Codes for CNC machine and to perform different machining operations including facing, turning, grooving etc on CNC lathe.
5	To cut a slot on CNC milling machine as per given drawing.
6	To make a hole of given diameter on CNC drilling machine.
7	To study construction and working of FDM 3D printing machine.
8	To study construction and working of SLA 3D printing machine.
9	To study the development of drawings using 3D scanner.
10	To make an air tight bottle cap by using injection moulding.
11	. To study construction and working of six axis robot (KUKA Sim Pro 3.0.4).
12	Practice on pneumatic control system using single acting cylinder.