
# NOIDA INSTITUTE OF ENGINEERING AND TECHNOLOGY, GREATER NOIDA (An Autonomous Institute)



# Affiliated to

# DR. A.P.J. ABDUL KALAM TECHNICAL UNIVERSITY, LUCKNOW



# **Evaluation Scheme & Syllabus**

For

**B.Tech in Computer Science & Engineering (CSE) First Year** 

(Effective from the Session: 2021-22)

# NOIDA INSTITUTE OF ENGINEERING & TECHNOLOGY, GREATER NOIDA (An Autonomous Institute)

# B. TECH (CSE) Evaluation Scheme SEMESTER I

Sl.	Subject	Subject	P	erio	ds	E	valua	tion Schen	ne	En Seme		Total	Credit
No.	Codes			T	P	CT	TA	TOTAL	PS	TE	PE		
		3 WEEKS COMI	PUL	SOR	Y IN	DUC'	TION	PROGRA	M				
1	AAS0103	Engineering Mathematics-I	3	1	0	30	20	50		100		150	4
2	AEC0101	Basic Electrical and Electronics Engineering.	3	1	0	30	20	50		100		150	4
3	ACSE0101	Problem Solving using Python	3	0	0	30	20	50		100		150	3
4	AASL0101	Professional Communication	2	0	0	30	20	50		100		150	2
5	AEC0151	Basic Electrical and Electronics Engineering Lab	0	0	2				25		25	50	1
6	ACSE0151	Problem Solving using Python Lab	0	0	2				25		25	50	1
7	AASL0151	Professional Communication Lab	0	0	2				25		25	50	1
8	AME0151	Digital Manufacturing Practices	0	0	3				25		25	50	1.5
9		MOOCs ** (For B.Tech. Hons. Degree)											
		TOTAL										800	17.5

# \*\*List of MOOCs (Coursera) Based Recommended Courses for First Year (Semester-I) B. Tech Students

S. No.	Subject Code	Course Name	University / Industry Partner Name	No of Hours	Credits
1	AMC0001	Introduction to Artificial Intelligence (AI)	IBM	8	0.5
2	AMC0004	Python Basics	University of Michigan	36	3

#### **Abbreviation Used:-**

# NOIDA INSTITUTE OF ENGINEERING & TECHNOLOGY, GREATER NOIDA (An Autonomous Institute)

# B. TECH (CSE) Evaluation Scheme SEMESTER II

Sl.	Subject	Subject	P	erio	ds	F	Evalua	tion Schem	ie	Eı Seme		Total	Credit
No.	Codes		L	T	P	CT	TA	TOTAL	PS	TE	PE		
1	AAS0203	Engineering Mathematics-II	3	1	0	30	20	50		100		150	4
2	ACSE0203	Design Thinking-I	3	1	0	30	20	50		100		150	4
3	AAS0201A	Engineering Physics	3	1	0	30	20	50		100		150	4
		Problem Solving using											
4	ACSE0202	Advanced Python	3	1	0	30	20	50		100		150	4
5		Foreign Language*	2	0	0	30	20	50		50		100	2
6	AAS0251A	Engineering Physics Lab	0	0	2				25		25	50	1
7	ACSE0252	Problem Solving using Advanced Python Lab	0	0	2				25		25	50	1
8	AME0252	Engineering Graphics & Solid Modelling	0	0	3				25		25	50	1.5
		MOOCs** (For B.Tech. Hons. Degree)											
		TOTAL										850	21.5

#### \*Foreign Language:

- 1. AASL0202 French
- 2. AASL0203 German
- 3. AASL0204 Japanese

#### \*\*List of MOOCs (Coursera) Based Recommended Courses for First Year (Semester-II) B. Tech Students

S. No.	Subject Code	Course Name	University / Industry Partner Name	No of Hours	Credits
1	AMC0012	Human Centered Design for Inclusive Innovation	University of Toronto	14	1
2	AMC0013	Python for Data Science, AI & Development	IBM	17	1

#### **PLEASE NOTE:-**

• Internship (3-4 weeks) shall be conducted during summer break after II semester and will be assessed during III semester

#### **Abbreviation Used:-**

L: Lecture, T: Tutorial, P: Practical, CT: Class Test, TA: Teacher Assessment, PS: Practical Sessional, TE: Theory End Semester Exam., PE: Practical End Semester Exam.

# NOIDA INSTITUTE OF ENGINEERING & TECHNOLOGY, GREATER NOIDA (An Autonomous Institute)

#### B. TECH (CSE)

#### \* AICTE Guidelines in Model Curriculum:

A student will be eligible to get Under Graduate degree with Honours only, if he/she completes the additional MOOCs courses such as Coursera certifications, or any other online courses recommended by the Institute (Equivalent to 20 credits). During Complete B.Tech. Program Guidelines for credit calculations are as follows.

1.	For 6 to 12 Hours	=0.5 Credit
2.	For 13 to 18	=1 Credit
3.	For 19 to 24	=1.5 Credit
4.	For 25 to 30	=2 Credit
5.	For 31 to 35	=2.5 Credit
6.	For 36 to 41	=3 Credit
7.	For 42 to 47	=3.5 Credit
8.	For 48 and above	=4 Credit

For registration to MOOCs Courses, the students shall follow Coursera registration details as per the assigned login and password by the Institute these courses may be cleared during the B. Tech degree program (as per the list provided). After successful completion of these MOOCs courses, the students shall provide their successful completion status/certificates to the Controller of Examination (COE) of the Institute through their coordinators/Mentors only.

The students shall be awarded Honours Degree as per following criterion.

- i. If he / she secures 7.50 as above CGPA.
- ii. Passed each subject of that degree program in the single attempt without any grace.
- iii. Successful completion of MOOCs based 20 credits.

<b>Course Code</b>	AAS0103	L	T		Credit
		P			
<b>Course Title</b>	ENGINEERING MATHEMATICS-I	3	1	0	4
· ·	The objective of this course is to familiarize the graduate en	_			•
linear algebra, differ	ential calculus-I, differential calculus-II and multivariable calc	culus.	. It ai	ms	to equip the
students with standa	rd concepts and tools from intermediate to advanced level that	will	enabl	e th	em to tackle
more advanced level	of mathematics and applications that they would find useful in the	eir di	scipli	nes.	
Dra raquisitas V	powledge of Mathematics upto 12th standard				

**Pre-requisites:** Knowledge of Mathematics upto 12 standard.

# **Course Contents / Syllabus**

UNIT	-I	Mat	trices								8 hours
T	C 3 f	. •	~	 01		1.0.1	136.	1	3.6	т.	1.00 1

Types of Matrices: Symmetric, Skew-symmetric and Orthogonal Matrices; Complex Matrices, Inverse and Rank of matrix using elementary transformations, System of linear equations, Characteristic equation, Cayley-Hamilton Theorem and its application, Eigen values and eigenvectors; Diagonalisation of a Matrix.

#### Differential Calculus-I **UNIT-II**

8 hours

Successive Differentiation (nth order derivatives), Leibnitz theorem and its application, Asymptotes, Curve tracing: Cartesian and Polar co-ordinates. Partial derivatives, Total derivative, Euler's Theorem for homogeneous functions.

#### **Differential Calculus-II** UNIT-III

8 hours

Taylor and Maclaurin's theorems for a function of one and two variables, Jacobians, Approximation oferrors. Maxima and Minima offunctions of several variables, Lagrange Method of Multipliers.

#### **Multivariable Calculus UNIT-IV**

10 hours

Multiple integration: Double integral, Triple integral, Change of order of integration,

Change of variables, Application: Areas and volumes, Centre of mass and centre of gravity

(Constant and variable densities), Improper integrals, Beta & Gama function and their properties, Dirichlet's integral and its applications.

#### **UNIT-V** Aptitude-I 8 hours

Simplification, Percentage, Profit, loss & discount, Average, Number & Series, Coding & decoding

# **Course outcome:** After completion of this course students are able to:

CO 1	Apply the concept of matrices to solve linear simultaneous equations	$\mathbf{K}_3$
CO 2	Apply the concept of successive differentiation and partial differentiation to solve problems of Leibnitz theorems and total derivatives .	K <sub>3</sub>
CO 3	Apply partial differentiation for evaluating maxima, minima, Taylor's series and Jacobians.	K <sub>3</sub>
CO 4	Apply the concept of multiple integral to find area, volume, centre of mass and centre of gravity.	K <sub>3</sub>
CO 5	Solve the problems of Profit, Loss, Number & Series, Coding & decoding.	K <sub>3</sub>

# Text books

- (1) B. V. Ramana, Higher Engineering Mathematics, Tata Mc Graw-Hill Publishing Company Ltd..
- (2) B. S. Grewal, Higher Engineering Mathematics, Khanna Publisher.
- (3) R K. Jain & S R K. Iyenger, Advance Engineering Mathematics, Narosa Publishing House.

#### **Reference Books:**

- (1) E. Kreyszig, Advance Engineering Mathematics, John Wiley & Sons.
- (2) Peter V. O'Neil, Advance Engineering Mathematics, Thomson (Cengage) Learning.
- (3) Maurice D. Weir, Joel Hass, Frank R. Giordano, Thomas, Calculus, Eleventh Edition, Pearson.
- (4) D. Poole, Linear Algebra: A Modern Introduction, 2nd Edition, Brooks/Cole.
- (5) Veerarajan T., Engineering Mathematics for first year, Tata McGraw-Hill, New Delhi.
- (6) Ray Wylie C and Louis C Barret, Advanced Engineering Mathematics, Tata Mc-Graw-Hill; Sixth Edition.
- (7) P. Sivaramakrishna Das and C. Vijayakumari, Engineering Mathematics, 1st Edition, Pearson India Education Services Pvt. Ltd
- (8) Advanced Engineering Mathematics. Chandrika Prasad, ReenaGarg.
- (9) Engineering Mathemathics I. ReenaGarg.
- (10) Quantitative Aptitude by R.S. Aggrawal.

#### Link:

Unit 1	https://www.youtube.com/watch?v=kcL5WWJjmIU
	https://www.youtube.com/watch?v=VTHz4gjzsKI
	https://youtu.be/56dEt9EOZ M
	https://www.youtube.com/watch?v=njDiwB43w80
	https://www.youtube.com/watch?v=N33SOw1A5fo
	https://www.youtube.com/watch?v=yLi8RxqfowA
	www.math.ku.edu/~lerner/LAnotes/Chapter5.pdf
	http://www.math.hawaii.edu/~lee/linear/sys-eq.pdf
	https://youtu.be/41Y38WjHbtE
	https://www.youtube.com/watch?v=4jcvZmMK_28
	https://www.youtube.com/watch?v=G4N8vJpf7hM
	https://www.youtube.com/watch?v=r5dIXpssvrA
	https://youtu.be/ZX5YnDMzwbs
	http://web.mit.edu/2.151/www/Handouts/CayleyHamilton.pdf
	https://www.youtube.com/watch?v=iKQESPLDnnI
	https://math.okstate.edu/people/binegar/3013-S99/3013-116.pdf
	https://www.youtube.com/watch?v=kGdezES-bDU
Unit 2	https://www.youtube.com/watch?v=tQxk5IX9S_8&list=PLbu_fGT0MPstS3DTIyqkUecSW_7axd
	$\underline{xKe}$
	https://www.youtube.com/watch?v=U5sGFf0DjLs&t=34s
	https://www.youtube.com/watch?v=TCPPvRfHtXw
	https://www.youtube.com/watch?v=PkuPGKSacu0&list=PL2FUpm_Ld1Q3H00wVFuwjWOo1gt
	MXk1eb

	https://www.youtube.com/watch?v=QeWrQ9Fz3Wo&t=22s
	https://www.youtube.com/watch?v=5dFrWCE6bHg
	https://www.youtube.com/watch?v=WX6O9TiFYsA&t=110s
	https://www.youtube.com/watch?v=GII1ssdR2cg&list=PLhSp9OSVmeyK2yt8hdoo3Qze3O0Y67
	$\underline{\mathbf{qaY}}$
Unit 3	https://www.youtube.com/watch?v=6tQTRlbkbc8
	https://www.youtube.com/watch?v=McT-UsFx1Es
	https://www.youtube.com/watch?v=_1TNtFqiFQo
	https://www.youtube.com/watch?v=X6kp2o3mGtA
	https://www.youtube.com/watch?v=btLWNJdHzSQ
	https://www.youtube.com/watch?v=jiEaKYI0ATY
	https://www.youtube.com/watch?v=r6lDwJZmfGA
	https://www.youtube.com/watch?v=Jk9xMY4mPH8
	https://www.youtube.com/watch?v=fqq_UR4zhfI
	https://www.youtube.com/watch?v=G0V_yp0jz5c
	https://www.youtube.com/watch?v=9-tir2V3vYY
	https://www.youtube.com/watch?v=jGwA4hknYp4
Unit 4	https://www.youtube.com/watch?v=3BbrC9JcjOU
	https://www.youtube.com/watch?v=-DduB46CoZY
	https://www.youtube.com/watch?v=VvKAuFBJLs0
	https://www.youtube.com/watch?v=4rc3w1sGoNU
	https://www.youtube.com/watch?v=X6kp2o3mGtA&t=1003s
	https://www.youtube.com/watch?v=wtY5fx6VMGQ&t=1151s
	https://www.youtube.com/watch?v=-I3HUeHi1Ys&t=1933s
	https://www.youtube.com/watch?v=kfv9h3c46CI
	https://www.youtube.com/watch?v=9_m36W3cK74
	https://www.youtube.com/watch?v=HQM7XMd5QQo
	- https://www.GovernmentAdda.com
Unit 5	https://www.GovernmentAdda.com
	<u> </u>

Course Code	AEC0101	LTP	Credits
Course Title	Basic Electrical and Electronics Engineering	310	4
Course objec	etive:		
2 3 4	its application.	ficiency.  Compone	nts, Earthin
Pre-requisite	S: Basic knowledge of 12th Physics and Mathematics		
	Course Contents / Syllabus	N EC	
UNIT-I D	.C CIRCUIT ANALYSIS AND NETWORK THEORE	MS	10
cu au au th	oncept of network, Active and passive elements, voltaurrent sources, concept of linearity and linear network, und bilateral elements, source transformation, Kirchoff's Land nodal methods of analysis, star delta transformation, meorems: Superposition theorem, Thevenin's theorem, Meorem, maximum power transfer theorem.	milateral w: loop network	
UNIT-II S	TEADY STATE ANALYSIS OF AC CIRCUIT		10
pl an ty	ingle phase AC circuit: AC fundamentals, concept of phasor representation of sinusoidally varying voltage and nalysis of series and parallel RLC circuits, j-notation, Dependence of power, power factor, resonance in series and requits.	current, Different	
	hree phase AC circuit: Advantages of three phase oltage and current relations in star and delta connections.	circuit,	
P S E	INGLE PHASE TRANSFORMER AND ELEMEN' OWER SYSTEM ingle Phase Transformer: Principle of operation, const MF equation, equivalent circuit, losses and efficiency.  Introduction to Elements of Power System: General la ower system, Components of Distribution system: Swite init (SFU), MCB, ELCB, MCCB, Importance of E	ruction, ayout of ch Fuse	09

UNIT-IV	Introduction of Semiconductors: Intrinsic and Extrinsic, P-N Junction Diode: Depletion layer, V-I characteristics, Half and Full Ways protification Climpus Proceedings Machanisms Zenon and	10
	Wave rectification, Clippers, Breakdown Mechanism: Zener and Avalanche, Zener Diode as Shunt Regulator.	
	Display Devices Liquid Crystal Display (LCD), Light Emitting Diode (LED), Organic-Light Emitting Diode (O-LED), 7- segment display.	
	organic zigne zinimig z roue (o zzz), r segment display.	
UNIT-V	OPERATIONAL AMPLIFIERS Introduction, Op-Amp Basic, Practical Op-Amp Circuits (Inverting Amplifier, Noninverting Amplifier, Summing Amplifier, Integrator, Differentiator). Electronic Instrumentation	09
	Digital Multimeter (DMM), Types of sensor, Introduction to IoT and its application.	

CO 1	Apply the principle of KVL/KCL and network theorems for	
	analysis of D.C circuit.	
CO 2	Analyze the steady state behavior of single phase and three phase	
	AC electrical circuits.	
CO 3	Illustrate and analyze the working principles of a single phase	
	transformer, efficiency, and components of Power system, Earthing,	
	and energy calculation.	
CO 4	Explain the construction, working principle, and application of PN	
	junction diode, Zener diode and Display devices.	
CO 5	Explain the concept of Op-Amp, Digital multimeter, Sensors,IoT and	
	its applications.	

#### Text books (Atleast3)

- 1. D. P. Kothari and I. J. Nagrath, "Basic Electrical Engineering", Tata McGraw Hill.
- 2. D. C. Kulshreshtha, "Basic Electrical Engineering", McGraw Hill.
- 3. C.L. Wadhwa, Basic Electrical Engineering, Pearson Education
- 4. J.B. Gupta, Basic Electrical Engineering, Kataria& Sons
- 5. Robert L. Boylestad / Louis Nashelsky "Electronic Devices and Circuit Theory", Latest Edition, Pearson Education.
- 6. H S Kalsi, "Electronic Instrumentation", Latest Edition, TMH Publication.

# **Reference Books (Atleast 3)**

- 1. E. Hughes, "Electrical and Electronics Technology", Pearson, 2010.
- 2. L. S. Bobrow, "Fundamentals of Electrical Engineering", Oxford University Press.
- 3. V. D. Toro, "Electrical Engineering Fundamentals", Pearson India.
- 4. David A. Bell, "Electronic Devices and Circuits", Latest Edition, Oxford University Press.
- 5. Jacob Millman, C.C. Halkias, Stayabratajit, "Electronic Devices and Circuits", Latest Edition, TMH.

NPTEL/Youtube/ Faculty Video Link:  Unit 1  1. https://youtu.be/FjaJEo7knF4 2. https://youtu.be/UsLbB5k9iuY 3. https://youtu.be/1QfNg965OyE 4. https://youtu.be/wWihXHCOmUc  Unit 2  5. https://youtu.be/ulGKCeOoR88 1. https://youtu.be/YLGrugmDvc0 2. https://youtu.be/Of7YkVorOmY 3. https://youtu.be/LM2G3cunKp4	
2. https://youtu.be/UsLbB5k9iuY 3. https://youtu.be/1QfNg965OyE 4. https://youtu.be/wWihXHCOmUc  Unit 2 5. https://youtu.be/ulGKCeOoR88 1. https://youtu.be/YLGrugmDvc0 2. https://youtu.be/0f7YkVorOmY	
2. https://youtu.be/UsLbB5k9iuY 3. https://youtu.be/1QfNg965OyE 4. https://youtu.be/wWihXHCOmUc  Unit 2 5. https://youtu.be/ulGKCeOoR88 1. https://youtu.be/YLGrugmDvc0 2. https://youtu.be/0f7YkVorOmY	
3. https://youtu.be/1QfNg965OyE 4. https://youtu.be/wWihXHCOmUc  Unit 2 5. https://youtu.be/ulGKCeOoR88 1. https://youtu.be/YLGrugmDvc0 2. https://youtu.be/0f7YkVorOmY	
4. https://youtu.be/wWihXHCOmUc  Unit 2 5. https://youtu.be/ulGKCeOoR88 1. https://youtu.be/YLGrugmDvc0 2. https://youtu.be/0f7YkVorOmY	
Unit 2 5. https://youtu.be/ulGKCeOoR88 1. https://youtu.be/YLGrugmDvcO 2. https://youtu.be/0f7YkVorOmY	
1. <a href="https://youtu.be/YLGrugmDvc0">https://youtu.be/YLGrugmDvc0</a> 2. <a href="https://youtu.be/0f7YkVorOmY">https://youtu.be/0f7YkVorOmY</a>	
2. https://youtu.be/0f7YkVorOmY	
1 3 https://woiti.ho/l M/M 'Sounk n/l	
6. https://youtu.be/S5464NnKOq4	
Unit 3 1. <a href="https://youtu.be/GgckE4H5AJE">https://youtu.be/GgckE4H5AJE</a>	
2. https://youtu.be/OKkOif2JYRE	
3. <a href="https://youtu.be/qSyUFp3Qk2I">https://youtu.be/qSyUFp3Qk2I</a>	
4. https://youtu.be/GROtUE6ILc4	
7. https://youtu.be/k_FqhE0uNEU	
Unit 4 1. <a href="https://youtu.be/EdUAecpYVWQ?list">https://youtu.be/EdUAecpYVWQ?list</a> =PLwjK_iyK4LLBj2yTYPYKFKd	F6kIg0
ccP2	
2. <a href="https://youtu.be/MZPeRlst8rQ">https://youtu.be/MZPeRlst8rQ</a>	
3. https://youtu.be/qQucInufX-s	
4. https://youtu.be/tPFI2_PdCYA	
8. https://youtu.be/zA-UtZ-s9GA	
Unit 5 1. https://youtu.be/AuZ00cQ0UrE?list=PLwjK_iyK4LLDBB1E9MFbxGC	Enm
MMOAXOH	
2. https://youtu.be/aU24RWIgJVs?list=PLwjK_iyK4LLDBB1E	
3. https://youtu.be/c5NeTnp_poA	
4. https://youtu.be/KLGbPgls18k	
5. https://youtu.be/UFJzQH3G1Ko?list=PLVrieKUj5RceFRq5MKy-f-	
EHdumStFPLt	

Course Code	ACSE0101	L	T	P	Credit
Course Title	Problem solving using Python	3	00		3
Course object	ive:				·
1	1 To impart knowledge of basic building blocks of Python programming				
2	To provide skills to design algorithms for problem solving				
3	To impart the knowledge of implementation and debugging of basic programs in Python				
4	To disseminate the knowledge of basic data structur	es			
5	To provide the knowledge of file system concepts and data handling	d its	s ар	plicati	ion in

**Pre-requisites:** Students are expected to be able to open command prompt window or terminal window, edit a text file, download and install software, and understand basic programming concepts.

# Course Contents / Syllabus

UNIT-I	Basics of python programming	8 hours

Introduction: Introduction to computer system, algorithms, Ethics and IT policy in company, Feature of object-oriented programming, A Brief History of Python, Applications areas of python, The Programming Cycle for Python, Python IDE, Interacting with Python Programs.

Elements of Python:keywords and identifiers, variables, data types and type conversion, operators in python, expressions in python, strings.

# UNIT-II Decision Control Statements 8 hours

Conditionals: Conditional statement in Python (if-else statement, its working and execution),

Nested-if statement and elif statement in Python, Expression Evaluation & Float Representation.

Loops: Purpose and working of loops, while loop, For Loop, Nested Loops, Break and Continue, pass statement.

UNIT-III	Function and Modules	8 hours
Introduction of	Function, calling a function, Function arguments, built in fur	iction, scope

rules, Passing function to a function, recursion, Lambda functions

Modules and Packages: Importing Modules, writing own modules, Standard library modules, dir() Function, Packages in Python

# UNIT-IV BasicData structures in Python 8 hours

Strings: Basic operations, IndexingandSlicing of Strings, Comparing strings, Regular expressions.

Python BasicData Structure: Sequence, Unpacking Sequences, Mutable Sequences, Lists, ListComprehension, Looping in lists, Tuples, Sets, Dictionaries

# UNIT-V File and Exception handling 8 hours

Files and Directories: Introduction to File Handling in Python, Reading and Writing files, Additional file methods, Working with Directories.

Exception Handling, Errors, Run Time Errors, Handling IO Exception, Try-except statement, Raise, Assert

Searching & Sorting: Simple search & Binary search, Selection Sort, Merge Sort

Course outcome: At the end of course, the student will be able to				
CO 1	Write simple python programs.	$K_2$ , $K_3$		
CO 2	Develop python programs using decision control statements	$K_3, K_6$		
CO 3	Implement user defined functions and modules in python	$K_2$		
CO 4	Implement python data structures —lists, tuples, set, dictionaries	$K_3$		
CO 5	Perform input/output operations with files in python and implement searching, sorting and merging algorithms	$K_3$ , $K_4$		

#### Text books

- (1) Magnus Lie Hetland, "Beginning Python-From Novice to Professional"—Third Edition, Apress
- (2) Python Programming using Problem solving approach by ReemaThareja OXFORD Higher education
- (3) Kenneth A. Lambert, —Fundamentals of Python: First Programs, CENGAGE Learning,

2012.

# Reference Books

- (1) John V Guttag, —Introduction to Computation and Programming Using Python", Revised and expanded Edition, MIT Press, 2013
- (2) Charles Dierbach, —Introduction to Computer Science using Python: A Computational Problem Solving Focus, Wiley India Edition, 2013.
- (3) Allen B. Downey, "Think Python: How to Think Like a Computer Scientist", 2nd edition, Updated for Python 3, Shroff/O Reilly Publishers, 2016
- (4) Robert Sedgewick, Kevin Wayne, Robert Dondero: Introduction to Programming in Python: An Inter-disciplinary Approach, Pearson India Education Services Pvt. Ltd., 2016.
- (5) Timothy A. Budd, —Exploring Python<sup>II</sup>, Mc-Graw Hill Education (India) Private Ltd.,2015.
- (6) Guido van Rossum and Fred L. Drake Jr, —An Introduction to Python Revised and updated for Python 3.2, Network Theory Ltd., 2011.

# E-book and E-Content

- (1) https://www.pdfdrive.com/hacking-hacking-practical-guide-for-beginners-hacking-with-pythn-e182434771.html
- (2) https://www.pdfdrive.com/python-programming-python-programming-for-beginners-python-programming-for-intermediates-e180663309.html
- (3)<u>https://www.pdfdrive.com/python-algorithms-mastering-basic-algorithms-in-the-python-language-e175246184.html</u>
- (4) https://www.pdfdrive.com/python-algorithms-mastering-basic-algorithms-in-the-python-language-e160968277.html
- (5) <a href="https://docs.python.org/3/library/index.html">https://docs.python.org/3/library/index.html</a>
- (6) https://www.w3schools.com/python/
- (7) https://www.py4e.com/materials

# Reference Links

*Unit-1 https://nptel.ac.in/courses/106/106/106106182/* 

Unit-2 <u>https://nptel.ac.in/courses/106/106/106106212/</u>
Unit-3 https://nptel.ac.in/courses/106/106/106106145/
Unit-4- https://nptel.ac.in/courses/106/106/106106145/
Unit-5- https://nptel.ac.in/courses/106/106/106106145/
[Unit-2]- https://www.youtube.com/watch?v=PqFKRqpHrjw
[Unit - 3]- https://www.youtube.com/watch?v=m9n2f9lhtrw
https://www.youtube.com/watch?v=oSPMmeaiQ68
[Unit 4]- https://www.youtube.com/watch?v=ixEeeNjjOJ0&t=4s
[Unit-5]- https://www.youtube.com/watch?v=NMTEjQ8-AJM
After Completing Course Student may get certification in python using following links:
Link for Certification:
https://swayam.gov.in/nd1_noc19_cs41/preview
https://aktu.ict.iitk.ac.in/courses/python-programming-a-practical-approach/

		B TECH FIRST YEAR		
Course Co	ode	AASL0101	LTP	Credit
Course Ti	itle	<b>Professional Communication</b>	200	02
Course of	ojective:			
1	co	ne objective of the course is to ensure that the students can immunicate effectively, in clear and correct English, in a sty propriate to the occasion.	rle	
2	(L	the course provides a foundation in the four basic skills LSR istening, Speaking, Reading, Writing) of language learning, an International Business English Certification.		
Pre-requi	sites:			1
_		hould be able to communicate in basic English and have	control ov	er simple
_		tructures of English.		
		ts must take an assessment exam to ascertain their level of	skill in E	nglish and
unde	ergo a brie	ef induction course in it.  Course Contents / Syllabus		
UNIT-I	Int	<u> </u>	7 11	01116
		roduction & Reading Skills	/ П	ours
	duction to	s (skimming, scanning, churning, & assimilation)		
	_	orehension		
		for paraphrasing & note making; diagram, chart, picture re	ading	
		ng of texts through suggested list of books	ading	
UNIT-II		riting Skills	1	0 Hours
anto:  Requ Com punc Para	nyms; hor uisites of amon err ctuation graph wri	building - word formation; root words, prefixes &sumophones abbreviations; one-word substitutes a good sentence ors - subject-verb agreement and concord, tenses, arting er &email writing; notice & memo writing		
UNIT-III		tening Skills		5 Hours
	ess of list			
> Type	es of lister	ning		
		parriers to listening		
		tive listening		
		istening skills		
UNIT-IV		eaking Skills		8 Hours
		tive speaking		
	_	etics – phoneme, syllable, word accent		
> Stres	ss, rhythm	a& intonation in English		

- ➤ Neutral accent difficulties of non-native speakers of English
- > Speaking with confidence

# **UNIT-V** | Public Speaking

10 Hours

- ➤ Components of effective speaking in the workplace
- ➤ Public speaking Kinesics, Chronemics, Proxemics
- ➤ Voice dynamics
- ➤ Basics of Presentation, PPT support
- ➤ Online Presentations & Etiquette
- > Facing an Interview

#### **Course outcome:**

At the end of the course students will be able to

CO 1	Understand the basic objective of the course and
	comprehend texts for professional reading tasks in
	preparation for an International Certification in Business
	English.
CO 2	Write professionally in simple and correct English.
CO 3	Interpret listening tasks for better professional competence.
CO 4	Recognize the elements of effective speaking with emphasis
	on applied phonetics.
CO 5	Apply the skill of speaking at the workplace.
Text books	

- 1. Cambridge English Business Benchmark (Pre-intermediate to Intermediate), 2nd edition, Norman Whitby, Cambridge University Press, 2006, UK.
- 2. Improve Your Writing ed. V.N. Arora and Laxmi Chandra, Oxford Univ. Press, 2001, New Delhi.
- 3. Technical Communication Principles and Practices by Meenakshi Raman &Sangeeta Sharma, Oxford Univ. Press, 2016, New Delhi.

#### **Reference Books**

- 1. Talbot, Fiona. Improve Your Global Business English Kogan Page, 2012.
- 2. Leech Geoffrey. Communicative Grammar of English Pearson Education Harlow, United Kingdom, 1994.
- 3. Sethi J. Course in Phonetics and Spoken EnglishPrentice Hall India Learning Private Limited; 2 edition (1999)
- 4. Rebecca Corfield. Preparing the Perfect CV. Kogan Page Publishers, 2009.
- 5. Anderson, Paul V. Technical communication. 8th ed. Cengage Learning, 2011.
- 6. IELTS 11: General Training with answers. Cambridge English

Course	Code	AEC0151	LTP	Credit
Course	ourse Title Basic Electrical and Electronics Engineering Lab 002		002	01
		Suggested list of Experiment		
Sr. No.	Name	of Experiment		CO
1	To Verify Kirchhoff's laws of a circuit		1	
2	To Veri	fy Superposition Theorem of a circuit		1
3	To Veri	fy Thevenin's Theorem of a circuit		1
4	To Veri	fy Norton's Theorem of a circuit		1
5	To Veri	fy Maximum Power Transfer Theorem of a circuit		1
6		ement of power and power factor in a single phase ac so and study improvement of power factor using capacitor	eries inductive	2
7	Study of phenomenon of resonance in RLC series circuit and obtain resonant frequency.			2
8	Determination of efficiency by load test on a single phase transformer having constant input voltage using stabilizer.			3
9	Study a	nd Calibration of single phase energy meter.		3
10	To design half wave rectifier circuits using diode.			4
11	To generate random numbers using 7-Segment display.		4	
12	Study of Cathode Ray Oscilloscope and measurement of different parameters using CRO.		4	
13	To design	gn and perform Adder and Subtractor circuit using Op-Amp.		5
14	To understand the concept of Wireless Home Automation System based on IoT for controlling lights and fans.		5	
15	To calculate and draw different electrical parameter using MATLAB/Simulink for a circuit.		B/Simulink for	1,4
16	6 Energy audit of labs and rooms of different blocks.		3	
		utcome: After successful completion of this course stud		ole to:
CO 1		ne principle of KVL/KCL and theorem to analysis DC Electronic		
CO 2		trate the behavior of AC circuits connected to single phase	AC supply an	d measure
	power in single phase as well as three phase electrical circuits.			
CO 3	Calculat	e efficiency of a single phase transformer and energy consum	mption.	
CO 4	Underst	and the concept and applications of diode, Op-Amp,sensors	and IoT.	

# NPTEL/ YouTube/ Faculty Video Link:

1. Virtual Lab Website"<a href="http://www.vlab.co.in/">http://www.vlab.co.in/</a>

B.TECH. FIRST YEAR					
Lab Code	e ACSE0151	LTP	Credit		
Lab Title	Problem Solving using Python Lab	002	1		
Course outcome: At the end of course, the student will be able to					
CO 1	Write simple python programs.		$K_2, K_3$		
CO 2	CO 2 Implement python programs using decision control statements		K <sub>3</sub> , K <sub>6</sub>		
CO 3 Writing python programs using user defined functions and modules			$\mathbf{K}_2$		
CO 4 Implement programs using python data structures –lists, tuples, set, dictionaries			<b>K</b> <sub>3</sub>		
CO 5 Write programs to perform input/output operations on files			K <sub>3</sub> , K <sub>4</sub>		

# **List of Experiment:**

	List of Fundamental Programs					
S.N.	Program Title	Catagory				
1	Python Program to print "Hello Python"	Basic				
2	Python Program to read and print values of variables of different data types.	Basic				
3	Python Program to perform arithmetic operations on two integer numbers	Basic				
4	Python Program to Swap two numbers	Basic				
5	Python Program to convert degree Fahrenheit into degree Celsius	Operators				
6	Python Program to demonstrate the use of relational operators.	Operators				
7	Python Program to understand the working of bitwise and logical operators.	Operators				
8	Python Program to calculate roots of a quadratic equation.	Conditio				
		nal				
9	Python Program to check whether a year is leap year or not.	Conditio				
		nal				
10	Python Program to find smallest number among three numbers.	Conditio				
		nal				
11	Python Program to make a simple calculator.	Conditio				
		nal				
12	Python Program to find the factorial of an integer number.	Loop				
13	Python Program to find the reverse of an integer number.	Loop				
14	Python Program to find and print all prime numbers in a list.	Loop				
15	Python Program to Find the Sum of 'n' Natural Numbers	Loop				
16	Python Program to print sum of series: $-1/2 + 2/3 + 3/4 + \dots + n/(n+1)$	Loop				
17	Python Program to print pattern using nested loop	Loop				
18	Python Program to Display the multiplication Table of an Integer	Loop				
19	Python Program to Print the Fibonacci sequence	Loop				

20	Python Program to Check Armstrong Number	Loop
21	Python Program to Find Armstrong Number in an Interval	Loop
22	Python Program to check Using function whether a passed string is palindrome	Function
22	or not	Tunction
23	Python Program using function that takes a number as a parameter, check	Function
23	whether the number is prime or not.	Function
24	PythonProgram using function that computes gcd of two given numbers.	Function
25	Python Program to Find LCM of two or more given numbers.	Function
	<u> </u>	
26	Python Program to Convert Decimal to Binary, Octal and Hexadecimal	Function
27	Python Program To Find ASCII value of a character	Basic
28	Python Program to Display Calendar	Loop
29	Python Program to Add Two Matrices	Loop
30	Python Program to Multiply Two Matrices	Loop
31	Python Program to Transpose a Matrix	Loop
32	Python Program to Sort Words in Alphabetic Order	Sorting
33	Python Program to Display Fibonacci Sequence Using Recursion	Recursio
		n
34	Python Program to Find Factorial of Number Using Recursion	Recursio
		n
35	Python Program that implements different string methods.	String
36	Python Program that validates given mobile number. Number should start with	String
	7, 8 or 9 followed by 9 digits.	
37	Python Program to implement various methods of a list.	List
38	Python Program that has a nested list to store toppers details. Edit the details	List
	and reprint them.	
39	Python Program to swap two values using tuple assignment.	Tuple
40	Python Program that has a set of words in English language and their	Dictionar
	corresponding Hindi words. Define dictionary that has a list of words in Hindi	y
	language and their corresponding Hindi Sanskrit. Take all words from English	
	language and display their meaning in both languages.	
41	Python Program that inverts a dictionary.	Dictionar
		y
42	Python Program that reads data from a file and calculates percentage of white	File
	spaces, lines, tabs, vowels and consonants in that file.	
43	Python Program that fetches data from a given url and write it in a file.	File
44	Python Program to understand the concept of Exception Handling	Exceptio
		n
		Handling
	1	88
45	Python Program to implement linear and binary search	Searchin
45	Python Program to implement linear and binary search	Searchin g

S.No	Word Problem Experiments
•	
1.	String Rotation
	Problem Description
	Rotate a given String in the specified direction by specified magnitude.
	After each rotation make a note of the first character of the rotated String, after all rotation
	are performed the accumulated first character as noted previously will form another string, say FIRSTCHARSTRING.
	Check If FIRSTCHARSTRING is an Anagram of any substring of the Original string.
	If yes print "YES" otherwise "NO". Input
	The first line contains the original string s. The second line contains a single integer q. The
	ith of the next q lines contains character d[i] denoting direction and integer r[i] denoting
	the magnitude.
	Constraints
	1 <= Length of original string <= 30
	$1 \le q \le 10$
	Output
	YES or NO
	Explanation
	Example 1
	Input
	carrace
	R 2
	L 3
	Output
	NO Evalenation
	<b>Explanation</b> After applying all the rotations, the FIRSTCHARSTRING string will be "rcr" which is not
	anagram of any sub string of original string "carrace".
2.	Jurassic Park
2.	Problem Description
	Smilodon is a ferocious animal which used to live during the Pleistocene epoch (2.5 mya–
	10,000 years ago). Scientists successfully created few smilodons in an experimental DNA
	research. A park is established and those smilodons are kept in a cage for visitors.
	This park consists of Grasslands(G), Mountains(M) and Waterbodies(W) and it has three
	gates (situated in grasslands only). Below is a sample layout.
	9 (

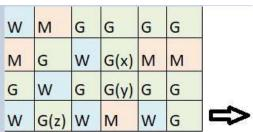
W	М	G	G	G	G
М	G	W	G	М	М
G	G	G	G	G	G
W	G	G	M	W	G

Before opening the park, club authority decides to calculate Safety index of the park. The procedure of the calculation is described below. Please help them to calculate.

Safety Index calculation

Assume a person stands on grassland(x) and a Smilodon escapes from the cage situated on grassland(y). If the person can escape from any of those three gates before the Smilodon able to catch him, then the grassland(x) is called safe else it is unsafe. A person and a Smilodon both take 1 second to move from one area to another adjacent area(top, bottom, left or right) but a person can move only over grasslands though Smilodon can move over grasslands and mountains.

If any grassland is unreachable for Smilodon(maybe it is unreachable for any person also), to increase safe index value Club Authority use to mark those grasslands as safe land. Explained below



For the above layout, there is only one gate at (4,6)

Y is the position of Smilodon's cage

X is not safe area

Z is a safe area as is it not possible for smilodon to reach z

Safety index=(total grassland areas which are safe\*100)/total grassland area

#### **Constraints**

- i.  $3 \le R.C \le 10^3$
- ii. Gates are situated on grasslands only and at the edge of the park
- iii. The cage is also situated in grassland only
- iv. The position of the cage and the position of three gates are different

#### **Input Format**

The first line of the input contains two space-separated integers R and C, denoting the size of the park (R\*C)

The second line contains eight space-separated integers where

First two integers represent the position of the first gate

3rd and 4th integers represent the position of second gate

5th and 6th integers represent the position of third gate respectively

The last two integers represent the position of the cage

Next R lines, each contains space separated C number of characters. These R lines represent the park layout.

#### Output

Safety Index accurate up to two decimal places using Half-up Rounding method

# Explanation

## Example 1

# Input

44

11213113

G GGG

GWWM

GGWW

MGMM

#### **Output**

75.00

# 3. Bank Compare

#### **Problem Description**

There are two banks; Bank A and Bank B. Their interest rates vary. You have received offers from both bank in terms of annual rate of interest, tenure and variations of rate of interest over the entire tenure.

You have to choose the offer which costs you least interest and reject the other.

Do the computation and make a wise choice.

The loan repayment happens at a monthly frequency and Equated Monthly Installment (EMI) is calculated using the formula given below:

EMI = loanAmount \* monthlyInterestRate/( 1 - 1 / (1

+monthlyInterestRate)^(numberOfYears \* 12))

#### **Constraints**

```
i. 1 \le P \le 1000000
```

ii. 
$$1 \le T \le 50$$

iii. 
$$1 \le N1 \le 30$$

iv. 
$$1 \le N2 \le 30$$

# **Input Format**

First line : P – principal (Loan Amount)

Second line: T – Total Tenure (in years).

Third Line: N1 is number of slabs of interest rates for a given period by Bank A. First slab starts from first year and second slab starts from end of first slab and so on.

Next N1 line will contain the interest rate and their period.

After N1 lines we will receive N2 viz. the number of slabs offered by second bank.

Next N2 lines are number of slabs of interest rates for a given period by Bank B. First slab starts from first year and second slab starts from end of first slab and so on.

The period and rate will be delimited by single white space.

#### **Output**

Your decision – either Bank A or Bank B.

### **Explanation**

#### Example 1

# Input

10000

20

3

5 9.5

10 9.6

5 8.5

3

10 6.9

5 8.5

5 7.9

#### Output

Bank B

#### 4. Cross Words

# **Problem Description**

A crossword puzzle is a square grid with black and blank squares, containing clue numbers (according to a set of rules) on some of the squares. The puzzle is solved by obtaining the solutions to a set of clues corresponding to the clue numbers.

The solved puzzle has one letter in each of the blank square, which represent a sequence of letters (consisting of one or more words in English or occasionally other languages) running along the rows (called "Across", or "A") or along the columns (called "Down" or "D"). Each numbered square is the beginning of an Across solution or a Down solution. Some of the across and down solutions will intersect at a blank square, and if the solutions are consistent, both of them will have the same letter at the intersecting square.

In this problem, you will be given the specifications of the grid, and the solutions in some random order. The problem is to number the grid appropriately, and associate the answers consistently with the clue numbers on the grid, both as Across solutions and as Down solutions, so that the intersecting blank squares have the same letter in both solutions.

Rules for Clue Numbering

The clue numbers are given sequentially going row wise (Row 1 first, and then row2 and so on)

Only blank squares are given a clue number

A blank square is given a clue number if either of the following conditions exist (only one number is given even if both the conditions are satisfied)

It has a blank square to its right, and it has no blank square to its left (it has a black square to its left, or it is in the first column). This is the beginning of an Across solution with that number

It has a blank square below it, and no blank square above it (it has a black square above it or it is in the first row). This is the beginning of a Down solution with that number

#### **Constraints**

- i. 5<=N<=15
- ii. 5<=M<=50

#### **Input Format**

The input consists of two parts, the grid part and the solution part

The first line of the grid part consists of a number, N, the size of the grid (the overall grid is N x N) squares. The next N lines correspond to the N rows of the grid. Each line is comma separated, and has number of pairs of numbers, the first giving the position (column) of the beginning of a black square block, and the next giving the length of the block. If there are no black squares in a row, the pair "0,0" will be specified. For example, if a line contains "2,3,7,1,14,2", columns 2,3,4 (a block of 3 starting with 2), 7 (a block of 1 starting with 7) and 14,15 (a block of 2 starting with 14) are black in the corresponding row.

The solution part of the input appears after the grid part. The first line of the solution part contains M, the number of solutions. The M subsequent lines consist of a sequence of letters corresponding to a solution for one of the Across and Down clues. All solutions will be in upper case (Capital letters)

#### **Output**

The output is a set of M comma separated lines. Each line corresponds to a solution, and consists of three parts, the clue number, the letter A or D (corresponding to Across or Down) and the solution in to that clue (in upper case)

The output must be in increasing clue number order. If a clue number has both an Across and a Down solution, they must come in separate lines, with the Across solution coming before the Down solution.

#### **Explanation**

#### Example 1

#### Input

5

5.1

1,1,3,1,5,1

0.0

1,1,3,1,5,1

1,1

5

**EVEN** 

**ACNE** 

CALVE

**PLEAS** 

**EVADE** 

#### Output

1,A,ACNE

2,D,CALVE

3,D,EVADE

4,A,PLEAS

5.A.EVEN

#### 5. Skateboard

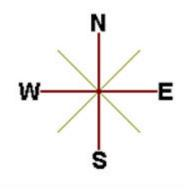
#### **Problem Description**

The amusement park at Patagonia has introduced a new skateboard competition. The skating surface is a grid of N x N squares. Most squares are so constructed with slopes that it is possible to direct the skateboard in any of up to three directions of the possible four (North ,East, South or West, represented by the letters N, E, S and W respectively). Some squares however have a deep drop from the adjacent square from which it is impossible to go to any adjacent square. These are represented by D (for Drop) in that square. The objective is to maneuver the skateboard to reach the South East corner of the grid, marked F.

Each contestant is given a map of the grid, which shows where the Drop squares are (marked D), where the Final destination is (marked F), and, for each other square, the directions it is possible to maneuver the skateboard in that square.

The contestant draws lots to determine which of the squares on the boundaries of the grid on the North or the West of the grid (the top or the left in the diagram) he or she should start in. Then, using a map of the grid, he or she needs to try to reach the South East corner destination by maneuvering the skateboard.

ES	ES	SE	ES	ES	s
SE	ES	SE	ES	ES	S
ES	ES	SE	ES	SE	S
ES	SE	ES	SE	E	D
SE	ES	D	WSE	MES	MS
E	E	ME	E	E	F



In some cases, it is impossible to reach the destination. For example, in the diagram above, if one starts at the North East corner (top right in the diagram), the only way is to go is South, until the Drop square is reached (three squares South), and the contestant is stuck there.

A contestant asks you to figure out the number of squares at the North or West boundary (top or left boundary in the map) from which it is feasible to reach the destination.

#### **Constraints**

i. 5<=N<=50

### **Input Format**

The first line of the input is a positive integer N, which is the number of squares in each side of the grid.

The next N lines have a N strings of characters representing the contents of the map for that corresponding row. Each string may be F, representing the Final destination, D, representing a drop square, or a set of up to three of the possible four directions (N,E,S,W) in some random order. These represent the directions in which the contestant can maneuver the skateboard when in that square.

#### **Output**

The output is one line with the number of North or West border squares from which there is a safe way to maneuver the skateboard to the final destination.

# **Explanation**

#### Example 1

# Input

6

ES,ES,SE,ES,ES,S

SE,ES,SE,ES,ES,S

ES,ES,SE,ES,SE,S

ES,SE,ES,SE,E,D

SE,ES,D,WSE,NES,NS

E,E,NE,E,E,F

# **Output**

9


#### 6. Chakravyuha

#### **Problem Description**

During the battle of Mahabharat, when Arjuna was far away in the battlefield, Guru Drona made a Chakravyuha formation of the Kaurava army to capture YudhisthirMaharaj. Abhimanyu, young son of Arjuna was the only one amongst the remaining Pandava army who knew how to crack the Chakravyuha. He took it upon himself to take the battle to the enemies.

Abhimanyu knew how to get power points when cracking the Chakravyuha. So great was his prowess that rest of the Pandava army could not keep pace with his advances. Worried at the rest of the army falling behind, YudhisthirMaharaj needs your help to track of Abhimanyu's advances. Write a program that tracks how many power points Abhimanyu has collected and also uncover his trail

A Chakravyuha is a wheel-like formation. Pictorially it is depicted as below



A Chakravyuha has a very well-defined co-ordinate system. Each point on the co-ordinate system is manned by a certain unit of the army. The Commander-In-Chief is always located at the centre of the army to better co-ordinate his forces. The only way to crack the Chakravyuha is to defeat the units in sequential order.

A Sequential order of units differs structurally based on the radius of the Chakra. The radius can be thought of as length or breadth of the matrix depicted above. The structure i.e. placement of units in sequential order is as shown below

1	2	3	4	5
16	17	18	19	6
15	24	25	20	7
14	23	22	21	8
13	12	11	10	9

Fig 2. Army unit placements in Chakravyuha of size 5

The entry point of the Chakravyuha is always at the (0,0) co-ordinate of the matrix above. This is where the 1st army unit guards. From (0,0) i.e. 1st unit Abhimanyu has to march towards the center at (2,2) where the 25th i.e. the last of the enemy army unit guards. Remember that he has to proceed by destroying the units in sequential fashion. After destroying the first unit, Abhimanyu gets a power point. Thereafter, he gets one after destroying army units which are multiples of 11. You should also be a in a position to tell YudhisthirMaharaj the location at which Abhimanyu collected his power points.

#### **Input Format:**

First line of input will be length as well as breadth of the army units, say N

# **Output Format:**

- Print NxN matrix depicting the placement of army units, with unit numbers delimited by (\t) Tab character
- Print Total power points collected
- Print coordinates of power points collected in sequential fashion (one per line)

• Constraints: 0 < N <=100

#### **Sample Input and Output**

S.	Input	Output
NO.		
1	2	1 2
		4 3
		Total Power points: 1
		(0,0)
2	5	1 2 3 4 5
		16 17 18 19 6
		15 24 25 20 7
		14 23 22 21 8
		13 12 11 10 9
		Total Power points : 3
		(0,0)
		(4,2)
		(3,2)

# 7. Exam Efficiency

#### **Problem Description**

In an examination with multiple choice questions, the following is the exam question pattern.

- X1 number of One mark questions, having negative score of -1 for answering wrong
- X2 number of Two mark questions, having negative score of -1 and -2 for one or both options wrong
- X3 number of Three mark questions, having negative score of -1, -2 and -3 for one, two or all three options wrong
- Score Required to Pass the exam: Y
- For 1,2 and 3 mark questions, 1,2 and 3 options must be selected. Simply put, once has to attempt to answer all questions against all options.

Identify the minimum accuracy rate required for each type of question to crack the exam. Calculations must be done up to 11 precision and printing up to 2 digit precision with ceil value

#### **Input Format:**

First line contains number of one mark questions denoted by X1,

Second line contains number of two mark questions denoted by X2

Third line contains number of three mark questions denoted by X3

Fourth line contains number of marks required to pass the exam denoted by Y.

#### **Output Format:**

Minimum Accuracy rate required for one mark question is 80%

Minimum Accuracy rate required for Two mark question is 83.33%

Minimum Accuracy rate required for Three mark question is 90%

**Note:** - If the mark required to pass the exam can be achieved by attempting without attempting any particular type of question then show message similar to, One mark question need not be attempted, so no minimum accuracy rate applicable

# **Sample Input and Output**

S.N	Inp	Output	Explanation
0.	ut		
1	20	One mark questions need not be	If one got full marks in two
	30	attempted, so no minimum accuracy	marks question and three
	30	rate applicable.	marks question then total
	120	Minimum Accuracy rate required for	accuracy can be 0 in one mark
		Two mark question is 58.33%	question
		Minimum Accuracy rate required for	
		Three mark question is 72.23%	In same way it will be done for
			two marks and three marks
			question
2	20	Minimum Accuracy rate required for	If one got full marks in two
	30	one mark question is 100%	marks question and three
	30	Minimum Accuracy rate required for	marks question then total
	170	Two mark question is 100%	accuracy should be 100% in
		Minimum Accuracy rate required for	one mark question to pass the
		Three mark question is 100%	exam.
			In same way it will be done for
			two marks and three marks
			question

# 8. | Calculate Salary and PF

#### **Problem Description**

Calculate the Final Salary & Final Accumulated PF of an Employee working in ABC Company Pvt. Ltd. The Company gives two Increments (i.e. Financial Year Increment & Anniversary Increment) to an Employee in a Particular Year.

The Employee must have Completed 1 Year to be Eligible for the Financial Year Increment. The Employee who are joining in the month of Financial Year Change (i.e. April) are considered as the Luckiest Employee's, because after completion of 1 Year, they get Two Increments

(Financial Year Increment & Anniversary Increment).

Rate of Interest for the Financial Year Increment = 11%.

Rate of Interest for the Anniversary Increment = 12%.

From 4th Year, the Financial Year Increment will be revised to 9%.

From 8th Year, the Financial Year Increment will be revised to 6%.

The Company is giving special Increment for the Employee who have completed 4 years

& 8 years respectively.

So, the Anniversary Increment of the Employee for the 4th Year will be 20% and the Anniversary Increment of the Employee for the 8th year will be 15%.

Calculate the Final Salary after N number of Years as well as Calculate the Accumulated PF of the Employee after N number of Years.

Please Note that, the Rate of Interest for calculating PF for a Particular Month is 12%. Moreover, take the upper Limit of the amount if it is in decimal (For e.g. - If any Amount turns out to be 1250.02, take 1251 for the Calculation.)

# **Input Format:**

- i. Joining Date in dd/mm/yy format
- ii. Current CTC.
- iii. Number of Years for PF & Salary Calculation.

# **Output Format:**

- i. Salary after the Specified Number of Years (i.e. CTC after N number of Years) in the following format
  - Final Salary =
- ii. Accumulated PF of the Employee after N number of Years in the following format

Final Accumulated PF =

#### **Constraints:**

Calculation should be done upto 11-digit precision and output should be printed with ceil value

# **Sample Input and Output**

S.N	Input	Output
0.		
1	5	Final Salary = 13924
	01/01/2016	Final Accumulated PF = 2665
	10000	
	2	
2	19/01/2016	Final Salary = 14718
	6500	Final Accumulated PF = 4343
	4	

#### 9. ISL Schedule

#### **Problem Description**

The Indian Soccer League (ISL) is an annual football tournament.

The group stage of ISL features N teams playing against each other with following set of rules:

- i. N teams play against each other twice once at Home and once Away
- ii. A team can play only one match per day
- iii. A team cannot play matches on consecutive days
- iv. A team cannot play more than two back to back Home or Away matches

- v. Number of matches in a day has following constraints
  - a. The match pattern that needs to be followed is -
    - Day 1 has two matches and Day 2 has one match,
    - Day 3 has two matches and Day 4 has one match and so on
  - b. There can never be 3 or more matches in a day
- vi. Gap between two successive matches of a team cannot exceed floor(N/2) days where floor is the mathematical function floor()
- vii. Derby Matches (any one)
  - a. At least half of the derby matches should be on weekend
  - b. At least half of the weekend matches should be derby matches

Your task is to generate a schedule abiding to above rules.

#### **Input Format:**

First line contains number of teams (N).

Next line contains state ID of teams, delimited by space

#### **Output Format:**

Match format: Ta-vs-Tb

where Ta is the home team with id a and Tb is the away team with id b.

For each day print the match(es) in following format:-

Two matches:- "#D Ta-vs-Tb Tm-vs-Tn"

One match:- "#D Tx-vs-Ty"

where D is the day id and [a, b, m, n, x, y] are team ids.

#### **Constraints:**

#### Note:

- Team ids are unique and have value between 1 to N
- Day id starts with 1
- Every 6th and 7th day are weekends
- Derby is a football match between two teams from the same state

#### **Sample Input and Output**

S.No.	Input	Output
1	8	#1 T1-vs-T6 T3-vs-T5
	12543166	#2 T7-vs-T4
		#3and so on

**Note:** - There can be multiple correct answers for the same test cases. For better understanding of test case refer this PDF. This PDF contains one of the correct answer for a test case.

#### **Explanation:**

There are 8 teams with following information: -

Team ID	1	2	3	4	5	6	7	8
State ID	1	2	5	4	3	1	6	6

# 10. Longest Possible Route

#### **Problem Description**

Given an MxN matrix, with a few hurdles arbitrarily placed, calculate the cost of longest possible route from point A to point B within the matrix.

## **Input Format:**

- i. First line contains 2 numbers delimited by whitespace where, first number M is number of rows and second number N is number of columns
- ii. Second line contains number of hurdles H followed by H lines, each line will contain one hurdle point in the matrix.
- iii. Next line will contain point A, starting point in the matrix.
- iv. Next line will contain point B, stop point in the matrix.

#### **Output Format:**

Output should display the length of the longest route from point A to point B in the matrix.

#### **Constraints:**

- i. The cost from one position to another will be 1 unit.
- ii. A location once visited in a particular path cannot be visited again.
- **iii.** A route will only consider adjacent hops. The route cannot consist of diagonal hops.
- iv. The position with a hurdle cannot be visited.
- v. The values MxN signifies that the matrix consists of rows ranging from 0 to M-1 and columns ranging from 0 to N-1.
- vi. If the destination is not reachable or source/ destination overlap with hurdles, print cost as -1.

#### **Sample Input and Output**

S. No.	Input	Output	Explanation
1	3 10	24	Here matrix will be of size 3x10 matrix with a hurdle at (1,2),(1
	3		and $(1,8)$ with starting point $A(0,0)$ and stop point $B(1,7)$
	1 2		
	1 5		3 10
	18		3 (no. of hurdles )
	0.0		1 2
	1 7		15
			1 8
			0 0 (position of A)
			17 (position of B)
			(->) count is 24. So final answer will be 24. No other route long
			than this one is possible in this matrix.
2	2 2	-1	No path is possible in this 2*2 matrix so answer is -1

	1		Ī
	0 0		l
	1 1		
	0 0		

# 11. Min Product array

#### **Problem Description**

The task is to find the minimum sum of Products of two arrays of the same size, given that k modifications are allowed on the first array. In each modification, one array element of the first array can either be increased or decreased by 2.

**Note-** the product sum is Summation (A[i]\*B[i]) for all i from 1 to n where n is the size of both arrays

# **Input Format:**

- i. First line of the input contains n and k delimited by whitespace
- ii. Second line contains the Array A (modifiable array) with its values delimited by spaces
- iii. Third line contains the Array B (non-modifiable array) with its values delimited by spaces

# **Output Format:**

Output the minimum sum of products of the two arrays

#### **Constraints:**

- i.  $1 \le N \le 10^5$
- ii.  $0 \le |A[i]|, |B[i]| \le 10^5$
- iii.  $0 < K < 10^{9}$

#### **Sample Input and Output**

S.No.	Input	Output
1	3 5	-31
	1 2 -3	
	-2 3 -5	
2	5 3	25
	2 3 4 5 4	
	3 4 2 3 2	

#### **Explanation for sample 1:**

Here total numbers are 3 and total modifications allowed are 5. So we modified A[2], which is -3 and increased it by 10 (as 5 modifications are allowed). Now final sum will be (1 \* -2) + (2 \* 3) + (7 \* -5)

$$-2 + 6 - 35$$

-31

-31 is final answer.

#### **Explanation for sample 2:**

Here total numbers are 5 and total modifications allowed are 3. So we modified A[1],

which is 3 and decreased it by 6 (as 3 modifications are allowed).

Now final sum will be

25 is final answer.

#### 12. Consecutive Prime Sum

#### **Problem Description**

Some prime numbers can be expressed as a sum of other consecutive prime numbers. For example, 5 = 2 + 3, 17 = 2 + 3 + 5 + 7, 41 = 2 + 3 + 5 + 7 + 11 + 13. Your task is to find out how many prime numbers which satisfy this property are present in the range 3 to N subject to a constraint that summation should always start with number 2.

Write code to find out the number of prime numbers that satisfy the above-mentioned property in a given range.

S.	Inp	Outpu	Comment
No.	ut	t	
1	20	2	(Below 20, there are 2 such members: 5 and 17)
			5 = 2+3
			17 = 2+3+5+7
2	15	1	

#### **Input Format:**

First line contains a number N

#### **Output Format:**

Print the total number of all such prime numbers which are less than or equal to N.

#### **Constraints:**

2<N<=12,000,000,000

#### 13. kth largest factor of N

#### **Problem Description**

A positive integer d is said to be a factor of another positive integer N if when N is divided by d, the remainder obtained is zero. For example, for number 12, there are 6 factors 1, 2, 3, 4, 6, 12. Every positive integer k has at least two factors, 1 and the number k itself. Given two positive integers N and k, write a program to print the kth largest factor of N.

#### **Input Format:**

The input is a comma-separated list of positive integer pairs (N, k)

#### **Output Format:**

The kth highest factor of N. If N does not have k factors, the output should be 1.

#### **Constraints:**

1<N<10000000000. 1<k<600. You can assume that N will have no prime factors which are

larger than 13.

# Example 1

### **Input:**

12,3

# **Output:**

4

#### **Explanation:**

N is 12, k is 3. The factors of 12 are (1,2,3,4,6,12). The highest factor is 12 and the third largest factor is 4. The output must be 4

# 14. Coins Distribution Question (or Coins Required Question)

# **Problem Description**

Find the minimum number of coins required to form any value between 1 to N, both inclusive. Cumulative value of coins should not exceed N. Coin denominations are 1 Rupee, 2 Rupee and 5 Rupee.

Let's understand the problem using the following example. Consider the value of N is 13, then the minimum number of coins required to formulate any value between 1 and 13, is 6. One 5 Rupee, three 2 Rupee and two 1 Rupee coins are required to realize any value between 1 and 13. Hence this is the answer.

However, if one takes two 5 Rupee coins, one 2 rupee coins and two 1 rupee coins, then to all values between 1 and 13 are achieved. But since the cumulative value of all coins equals 14, i.e., exceeds 13, this is not the answer.

#### **Input Format**

A single integer value

#### **Output Format**

Four Space separated Integer Values

1st – Total Number of coins

2nd – number of 5 Rupee coins.

3rd – number of 2 Rupee coins.

4th – number of 1 Rupee coins.

#### **Constraints**

0<n<1000

# **Sample Input:**

13

#### **Sample Output:**

6132

S. NO.	Debugging Experiments	
1.	Write error/output in the following code.	
	# abc.py	

```
deffunc(n):
                  return n + 10
               func('Hello')
               Write the output of the following code.
2.
               if not a or b:
                  print 1
               elif not a or not b and c:
                  print 2
               elif not a or b or not b and a:
                  print 3
               else:
                  print 4
               Write error/output in the following code.
3.
               count = 1
               defdoThis():
                  global count
                  for i in (1, 2, 3):
                    count += 1
               doThis()
               print count
               Write the output of the following code.
4.
               check1 = ['Learn', 'Quiz', 'Practice', 'Contribute']
               check2 = check1
               check3 = check1[:]
               check2[0] = 'Code'
               check3[1] = 'Mcq'
               count = 0
               for c in (check1, check2, check3):
                  if c[0] == 'Code':
                    count += 1
                  if c[1] == 'Mcq':
                    count += 10
               print count
```

```
What is the output of the following program?
5.
               D = dict()
               for x in enumerate(range(2)):
                 D[x[0]] = x[1]
                 D[x[1]+7] = x[0]
               print(D)
               What is the output/error in the following program?
6.
               D = \{1:1,2:'2','1':1,'2':3\}
               D['1'] = 2
               print(D[D[Str(D[1])]])
               What is the output/error in the following program?
7.
               D = \{1 : \{'A' : \{1 : "A"\}, 2 : "B"\}, 3 : "C", 'B' : "D", "D" : 'E'\}
               print(D[D[1][2]]], end = " ")
               print(D[D[1]["A"][2]])
               What is the output/error in the following program?
8.
               D = dict()
               for i in range (3):
                  for j in range(2):
                    D[i] = i
               print(D)
               What is the output/error in the following program?
9.
               x = ['ab', 'cd']
               for i in x:
               x.append(i.upper())
               print(x)
               What is the output/error in the following program?
10.
               i = 1
               while True:
                 if i\%3 == 0:
                    break
                 print(i)
               i += 1
```

B. TECH FIRST YEAR				
Course	Code	AASL0151	LTP	Credit
<b>Course Title</b>		<b>Professional Communication Lab</b>	0 0 2	1
		Suggested list of Experiment		
Sr. No.	Nan	ne of Experiment		
1	Exter	mpore speech& Jam Sessions (4 hrs)		
2	Grou	p Discussion (4 hrs)		
3	Prese	entations (Individual and group) (4 hrs)		
4	Lister	ning Practice (2 hrs)		
5	News	s/ Book Review (Presentation based) (4 hrs)		
Lab Co	ourse C	Outcome:		
At the end	At the end of the course students will be able to -			
CO 1	Learn t	to use English language for communicating ideas.		
CO 2	Develop interpersonal skills and leadership abilities.			
CO 3	Practice their public speaking skills and gain confidence in it.			
CO 4	Realize the importance of analytical listening during communication.			
CO 5	Apply	critical thinking skills in interpreting texts and disco	urses.	

	B. TECH FIRST YEAR				
G G I			G 124		
Course Cod		LTP	Credit		
Course Title	e Digital Manufacturing Practices	0 03	1.5		
Course objective:					
1	To impart knowledge to students about the latest tec	hnologica	al developments		
	in manufacturing technology.				
To make the students capable to identify and use prima		rimary m	achine tools for		
	manufacturing of job/product.				
3	Tomake the students understand constructional feature	res, princ	iple and coding/		
	programming of CNC machines.				
4	To explain current and emerging 3D printing technol				
5.	To impart fundamental knowledge of Automation an	d Robotic	es.		
Pre-requisit	tes: Basic knowledge about materials and their proper	ties			
	Course Contents / Syllabus				
UNIT-I	Basics of Manufacturing processes		3 Hours		
Introduction to	o workshop layout, engineering materials, mechanic	cal prope	rties of metals,		
introduction to	manufacturing processes, concept of Industry 4.0.				
UNIT-II	Machining processes		5 Hours		
Introduction t	o conventional and CNC machines, machining 1	parameter	rs and primary		
operations, CN	IC programming- G& M Codes				
UNIT-III	Additive manufacturing (3D printing)		3 Hours		
Introduction t	o additive manufacturing, 3D printing technologic	es, rever	se engineering,		
introduction to	injection moulding.				
UNIT-IV	Automation and Robotics		3 Hours		
Introduction to	basics of automation and robotics, classification bas	ed on geo	ometry and path		
movements. P'	ΓP motion using robot arm.				
Total hours	Total hours :14				
~					
	come: After completion of this course students will				
CO 1	Understand various manufacturing process which are the industry.	e applied	in $K_1, K_2$		
	•				
CO 2	Demonstrate the construction and working of conventional $K_1, K_2$				
	machine tools and computer controlled machine tools.				
CO 3	Understand the programming techniques of CNC m	achines a	$M_1$ $M_2$		

	Robotic arms.				
CO 4	Use the different 3D printing techniques.	$K_1, K_2$			
Text books	Text books				
A course in Workshop technology by B.S. Raghuwanshi, Vol I & II, Dhanpat Rai & sons,					
New Delhi (3	80%)				

Industrial automation and Robotics by A.K. Gupta., S K Arora, Laxmi publication (30%)

CNC Fundamentals and Programming by P.M Agarwal, V.J Patel, Charotar Publication (25%)

### **Reference Books**

- (1) Kalpakjian S. And Steven S. Schmid, "Manufacturing Engineering and Technology", 4th edition, Pearson Education India Edition, 2002.(80% syllabus)
- (2) Rapid Product Development, Kimura Fumihiko(25% syllabus)
- (3) CNC Machines by M.Adhitan, B.S Pabla; New age international. (25% syllabus)
- (4) CAD/CAM, by Groover and Zimmers, Prentice Hall India Ltd(25% syllabus)

	NPTEL/Youtube /Faculty video links:			
Unit 1	https://youtu.be/b1U9W4iNDiQ , https://youtu.be/QZdY3ZRY9RA, https://youtu.be/KX1 NqNTIqw , https://youtu.be/deAIYwPns6w			
Unit2	https://youtu.be/jF4F8Zr2YO8 , https://youtu.be/bDpfTzV6StA, https://youtu.be/6G3sHym7YSo			
Unit3	https://youtu.be/TZmYTfPfhNE , https://youtu.be/yW4EbCWaJHE			
Unit4	https://youtu.be/K-Zg1-fR9kU, https://youtu.be/xrwz9IxpMJg, https://youtu.be/j8vYClEnyk0			

	B. TECH FIRST YEAR		
`Course Code	AME0151	LTP	Credit
Course Title	Digital Manufacturing Practices	00 3	1.5

# **Suggested list of Experiments**

# (At least 10 experiments to be performed)

Sr. No.	Name of Experiments
1	To perform facing, turning, taper turning, knurling, grooving and threading operations as per given drawing on lathe machine.
2	To prepare a T-Shape and U-shape work piece by filing, sawing, drilling in Fitting shop.
3	To cast a component using a single piece pattern in foundry shop,
4	To study the G-M Codes for CNC machine and to perform different machining operations including facing, turning, grooving etc on CNC lathe.
5	To cut a slot on CNC milling machine as per given drawing.
6	To make a hole of given diameter on CNC drilling machine.
7	To study construction and working of FDM 3D printing machine.
8	To study construction and working of SLA 3D printing machine.
9	To study the development of drawings using 3D scanner.
10	To make an air tight bottle cap by using injection moulding.
11	. To study construction and working of six axis robot (KUKA Sim Pro 3.0.4).
12	Practice on pneumatic control system using single acting cylinder.

B. TECH. FIRST YEAR					
Course (	Code	AAS0203 L	,	Γ	Credit
Course 7	Title	ENGINEERING MATHEMATICS-II 3	1	0	4
techniques Transform adequate k problems a	of solving and vector anowledge analytically		exj quip prob	pansion the stu lems a	n, Laplacedents with address with the solving solving the solving
standard.	nsites: Kn	owledge of Engineering Mathematics –I and Ma	itnei	natics	upto 12
		<b>Course Contents / Syllabus</b>			
UNIT-I	Ordinary	y Differential Equation of Higher Order			10 hour
Simultaneo	ous lineard	quation of nth order with constant coefficients, Cau differential equations, Second order linear different Solution by changing independent variable, Reduction	ntial	equa	tions wit
Simultaneo	ous lineard pefficients, nod of varia	differential equations, Second order linear different	ntial on	equa	tions wit
Simultaneovariable coform, Methal UNIT-II Definition for convergence of the same convergence of the sa	ous lineard pefficients, nod of varia Sequence of Sequence gence of se	differential equations, Second order linear different Solution by changing independent variable, Reductivation of parameters, Series solutions (Frobenius Methodences and series)  ce and series with examples, Convergence of sequence eries, (Ratio test, D' Alembert's test, Raabe's test). Four	ntial on d).	equator of order	tions with the r. Norma  8 hour  Tests
Simultaneovariable coform, Methal UNIT-II Definition for convergence of the same convergence of the sa	ous lineard pefficients, nod of varia Sequence of Sequence gence of section and	differential equations, Second order linear different Solution by changing independent variable, Reductivation of parameters, Series solutions (Frobenius Methodenees and series with examples, Convergence of sequence	ntial on d).	equator of order	tions with the r. Norma  8 hour  Tests
Simultaneovariable coform, Methodorn, Method	ous lineard perficients, and of variation of Sequence of sequence of sequence iter sine and Laplansform, Ealue theore inverse Laplaneous difference of the sequence of the seq	differential equations, Second order linear differential Solution by changing independent variable, Reductionation of parameters, Series solutions (Frobenius Methodences and series)  ce and series with examples, Convergence of sequence eries, (Ratio test, D' Alembert's test, Raabe's test). Found cosine series.  ace Transform  Existence theorem, Laplace transforms of derivatives ems, Unit step function, Dirac-delta function, Laplace teleplace transform, Convolution theorem, Application to ferential equations.	and tran	equator of order series, series, integral sform	8 hour Tests Half 8 hour als, Initia
Simultaneovariable control form, Method UNIT-II Definition for convergange Four UNIT-II Laplace trand final volunction, I and simult UNIT-IX	ous lineard perficients, and of variation of Sequence	differential equations, Second order linear differential Solution by changing independent variable, Reductivation of parameters, Series solutions (Frobenius Methodences and series)  ce and series with examples, Convergence of sequence eries, (Ratio test, D' Alembert's test, Raabe's test). Found cosine series.  ace Transform  Existence theorem, Laplace transforms of derivatives ems, Unit step function, Dirac- delta function, Laplace explace transform, Convolution theorem, Application to ferential equations.  or Calculus	and tran	equator of order series, series, integral sform live sim	8 hour Tests Half 8 hour als, Initia of periodicate linea 8 hour
Simultaneovariable conform, Methodological VIII-II Definition for converging Four UNIT-II Laplace transfer final valuation, I and simult UNIT-IV Vector difficultational Vector Integration, I theorem, I theorem	ous lineard perficients, and of variations of Sequence of sequence of sequence iter sine and Laple ansform, Ealue theore inverse Laple aneous differentiation of derivative egration: Legration: Legration: Legration: Legration of the control of the	differential equations, Second order linear differential Solution by changing independent variable, Reductivation of parameters, Series solutions (Frobenius Methodereces and series)  ce and series  ce and series with examples, Convergence of sequence eries, (Ratio test, D' Alembert's test, Raabe's test). Found cosine series.  ace Transform  Existence theorem, Laplace transforms of derivatives erms, Unit step function, Dirac- delta function, Laplace explace transform, Convolution theorem, Application to ferential equations.  or Calculus  a: Gradient, Curl and Divergence and their Physical interes, Tangent and Normal planes.  ine integral, Surface integral, Volume integral, Gauss's eorem, Stoke's theorem ( without proof) and their application to the core of the core	and rier and transo so	equator of order of order of order o	8 hour Tests Half 8 hour als, Initia of periodi apple linea
Simultaneovariable conform, Methodology UNIT-II Definition for convergange Four UNIT-II Laplace trand final valuation, I and simult UNIT-IV Vector difficultational vector Integration (UNIT-V) UNIT-V	ous lineard perficients, and of variation of Sequence of the s	differential equations, Second order linear differential Solution by changing independent variable, Reductivation of parameters, Series solutions (Frobenius Methodences and series)  ce and series  ce and series with examples, Convergence of sequence eries, (Ratio test, D' Alembert's test, Raabe's test). Found cosine series.  ace Transform  Existence theorem, Laplace transforms of derivatives ems, Unit step function, Dirac- delta function, Laplace eplace transform, Convolution theorem, Application to ferential equations.  or Calculus  a: Gradient, Curl and Divergence and their Physical interes, Tangent and Normal planes.  ine integral, Surface integral, Volume integral, Gauss's series and their planes.	and transo so	equator of order order of order order of order order of order orde	8 hour Tests Half 8 hour als, Initia of periodic apple linea 8 hour ce 8 hour

Apply the concept of differentiation to solve differential equations.

 $K_3$ 

CO 1

CO 2	Apply the concept of convergence of sequence and series to evaluate	$K_3$
	Fourier series	
CO 3	Apply the Laplace transform to solve ordinary differential equations	K <sub>3</sub>
CO 4	Apply the concept of vector calculus to evaluate line, surface and volume	<b>K</b> <sub>3</sub>
	integrals.	
CO 5	Solve the problems of Proportion & Partnership, Problem of ages,	<b>K</b> <sub>3</sub>
	Allegation & Mixture, Direction, Blood relation, Simple & Compound	
	interest	

#### **Text books:**

- (1) B. V. Ramana, Higher Engineering Mathematics, Tata McGraw-Hill Publishing Company Ltd
- (2) B. S. Grewal, Higher Engineering Mathematics, Khanna Publisher.

#### **Reference Books:**

- 1. E. Kreyszig, Advance Engineering Mathematics, John Wiley & Sons.
- 2. Peter V. O'Neil, Advance Engineering Mathematics, Thomson (Cengage) Learning.
- 3. Maurice D. Weir, Joel Hass, Frank R.Giordano, Thomas, Calculus, Eleventh Edition, Pearson.
- 4. G.B Thomas, R L Finney, Calculus and Analytical Geometry, Ninth Edition Pearson.
- 5. James Ward Brown and Ruel V Churchill, Fourier Series and Boundary Value Problems, 8th Edition-Tata McGraw-Hill
- 6. D. Poole, Linear Algebra: A Modern Introduction, 2nd Edition, Brooks/Cole.
- 7. Veerarajan T., Engineering Mathematics for first year, Tata McGraw-Hill, New Delhi.
- 8. Charles E Roberts Jr, Ordinary Diffrential Equations, Application, Model and Computing, CRC Press T&F Group.
- 9. Ray Wylie C and Louis C Barret, Advanced Engineering Mathematics, 6th Edition, Tata McGraw-Hill.
- 10. James Ward Brown and Ruel V Churchill, Complex Variable and Applications, 8th Edition, Tata McGraw-Hill.
- 11. P. Sivaramakrishna Das and C. Vijayakumari, Engineering Mathematics, 1st Edition, Pearson India Education Services Pvt. Ltd.
- 12. Advanced Engineering Mathematics By Chandrika Prasad, Reena Garg Khanna Publishing House, Delhi.
- 13. Quantitative Aptitude by R.S. Aggrawal.

#### Link:

Unit 1	https://www.youtube.com/watch?v=Ql42qcOLKfo&t=7s https://www.youtube.com/watch?v=qIyx1kFTqT8 https://www.youtube.com/watch?v=n_3ZmnVnrc4 https://www.youtube.com/watch?v=19Vt7ds8Lvw
Unit 2	https://www.youtube.com/watch?v=HUKR4LWrZ14&t=74s https://www.youtube.com/watch?v=uei7JPnPpVg

	https://www.youtube.com/watch?v=ummJvI0Ax2Q
	https://www.youtube.com/watch?v=bWTmUWWZnhQ
	https://www.youtube.com/watch?v=wpN1wn98XiA
	https://www.youtube.com/watch?v=gK1Y11UxOhw
	https://www.youtube.com/watch?v=Clwkvn77QrE&t=10s
	https://www.youtube.com/watch?v=LGxE_yZYigI
Unit 3	https://youtu.be/nmp-5tSp-UY
	https://youtu.be/6ANT4eD6fII
	https://youtu.be/c9NibpoQjDk
	https://www.youtube.com/playlist?list=PLNOGIXC4kCBT8G5pWCrH71hmwaAvwsBY3
Unit 4	https://youtu.be/IwgqKjA6wko
	https://youtu.be/d4OyeuRTZNA
	https://youtu.be/j36lJKSJMQk
	https://youtu.be/DhwMOrl6Q9g
	https://youtu.be/DhwMOrl6Q9g
	https://youtu.be/fsMouTxce A
	https://youtu.be/yq5olnzDCGc
	https://youtu.be/2SB3IVCwW1w
	https://www.khanacademy.org/math/multivariable-calculus/integrating-multivariable-
	functions/line-integrals-vectors/v/line-integra
	https://www.khanacademy.org/math/multivariable-calculus/integrating-multivariable-
	functions/3d-flux/v/vector-representation-of-a-su
	http://nucinkis-lab.cc.ic.ac.uk/HELM/workbooks/workbook_29/29_2_surfac
	https://www.youtube.com/watch?v=Mb6Yb-SGqio
	https://www.khanacademy.org/math/multivariable-calculus/greens-theorem-and-stokes-
	theorem/stokes-theorem/v/stokes-theorem-intuition
	https://www.youtube.com/watch?v=eSqznPrtzS4
Unit 5	https://www.GovernmentAdda.com

B. TECH FIRST YEAR			
<b>Course Code</b>	ACSE0203	LTP	Credits
<b>Course Title</b>	DESIGN THINKING I	310	4
G 01.4		<u> </u>	

#### **Course Objectives:**

The objective of this course is to familiarize students with design thinking process as a tool for breakthrough innovation. It aims to equip students with design thinking skills and ignite the minds to create innovative ideas, develop solutions for real-time problems.

Pre-requisites: None

### **Course Contents / Syllabus**

### UNIT-I Introduction 8 HOURS

Introduction to design thinking, traditional problem solving versus design thinking, history of design thinking, wicked problems. Innovation and creativity, the role of innovation and creativity in organizations, creativity in teams and their environments, design mindset. Introduction to elements and principles of design, 13 Musical Notes for Design Mindset, Examples of Great Design, Design Approaches across the world

### **UNIT-II** Ethical Values and Empathy

8 HOURS

Understanding humans as a combination of I (self) and body, basic physical needs up to actualization, prosperity, the gap between desires and actualization. Understanding culture in family, society, institution, startup, socialization process. Ethical behavior: effects on self, society, understanding core values and feelings, negative sentiments and how to overcome them, definite human conduct: universal human goal, developing human consciousness in values, policy, and character. Understand stakeholders, techniques to empathize, identify key user problems. Empathy tools- Interviews, empathy maps, emotional mapping, immersion and observations, customer journey maps, and brainstorming, Classifying insights after Observations, Classifying Stakeholders, Do's &Don'ts for Brainstorming, Individual activity- 'Moccasin walk'

# **UNIT-III** Problem Statement and Ideation

10 HOURS

Defining the problem statement, creating personas, Point of View (POV) statements. Research-identifying drivers, information gathering, target groups, samples, and feedbacks. Idea Generation-basic design directions, Themes of Thinking, inspirations and references, brainstorming, inclusion, sketching and presenting ideas, idea evaluation, double diamond approach, analyze – four W's, 5 why's, "How Might We",Defining the problem using Ice-Cream Sticks, Metaphor & Random Association Technique, Mind-Map,ideation activity games - six thinking hats, million-dollar idea, introduction to visual collaboration and brainstorming tools - Mural, JamBoard.

# UNIT-IV Critical Thinking

**6 HOURS** 

Fundamental concepts of critical thinking, the difference between critical and ordinary thinking, characteristics of critical thinkers, critical thinking skills- linking ideas, structuring arguments, recognizing incongruences, five pillars of critical thinking, argumentation versus rhetoric, cognitive

bias, tribalism, and politics. Case study on applying critical thinking on different scenarios.

### **UNIT-V** Logic and Argumentation

8 HOURS

The argument, claim, and statement, identifying premises and conclusion, truth and logic conditions, valid/invalid arguments, strong/weak arguments, deductive argument, argument diagrams, logical reasoning, scientific reasoning, logical fallacies, propositional logic, probability, and judgment, obstacles to critical thinking. Group activity/role plays on evaluating arguments

### **Course outcome:** After completion of this course, students will be able to

	•	
CO 1	Develop a strong understanding of the design process and apply it in a variety of business settings	K2,K3
CO 2	Analyze self, culture, teamwork to work in a multidisciplinary environment and exhibit empathetic behavior	K3
CO 3	Formulate specific problem statements of real time issues and generate innovative ideasusing design tools	K3,K6
CO 4	Apply critical thinking skills in order to arrive at the root cause from a set of likely causes	К3
CO 5	Demonstrate an enhanced ability to apply design thinking skills for evaluation of claims and arguments	K3,K4

#### **Textbooks**

- 1. Arun Jain, UnMukt : Science & Art of Design Thinking, 2020, Polaris
- 2. Jeanne Liedta, Andrew King and Kevin Benett, Solving Problems with Design Thinking Ten Stories of What Works, 2013, Columbia Business School Publishing
- 3. RR Gaur, R Sangal, G P Bagaria, A Foundation Course in Human Values and Professional Ethics, First Edition, 2009, Excel Books: New Delhi

#### Reference Books

- 1. Vijay Kumar, 101 Design Methods: A Structured Approach for Driving Innovation in Your Organization, 2013, John Wiley and Sons Inc, New Jersey
- 2. BP Banerjee, Foundations of Ethics and Management, 2005, Excel Books
- 3. Gavin Ambrose and Paul Harris, Basics Design 08: Design Thinking, 2010, AVA Publishing SA
- 4. Roger L. Martin, Design of Business: Why Design Thinking is the Next Competitive Advantage, 2009, Harvard Business Press, Boston MA

#### NPTEL/ YouTube/ Web Link

Unit I

https://nptel.ac.in/courses/110/106/110106124/

https://nptel.ac.in/courses/109/104/109104109/

https://designthinking.ideo.com/

https://blog.hypeinnovation.com/an-introduction-to-design-thinking-for-innovation-managers

https://www.creativityatwork.com/design-thinking-strategy-for-innovation/

https://www.youtube.com/watch?v=GFffb2H-gK0

Unit II

https://aktu.ac.in/hvpe/

http://aktu.uhv.org.in/

https://nptel.ac.in/courses/110/106/110106124/

https://swayam.gov.in/nd1\_noc19\_mg60/preview

Unit III

https://nptel.ac.in/courses/110/106/110106124/

https://swayam.gov.in/nd1\_noc19\_mg60/preview

https://www.udemy.com/course/design-thinking-for-beginners/

https://www.designthinking-methods.com/en/

https://www.interaction-design.org/literature/article/personas-why-and-how-you-should-use-them

Unit IV

https://www.forbes.com/sites/sap/2016/08/25/innovation-with-design-thinking-demands-critical-

thinking/#340511486908

https://www.criticalthinking.org/pages/defining-critical-thinking/766

Unit V

https://www.udemy.com/course/critical-thinker-academy/

https://swayam.gov.in/nd2\_aic19\_ma06/preview

B.TECH FIRST YEAR							
Cour	se Code	AAS0201A		L	T	P	Credit
Cour	se Title	ENGINEERING PHYSICS	,	3	1	0	4
Cour	se objective	e:					•
1 To provide the		the knowledge of Relativistic Mechanics and	their use	es	to	engir	neering
	applications	i.					
2	To provide	the knowledge of Quantum Mechanics and to explo	ore possil	ble	eng	ginee	ring
	utilization.						
3	To provide	the knowledge of interference and diffraction.					
4	To provide	the knowledge of the phenomenon of semiconductor	ors and it	sυ	ises	to	
	engineering	applications.					
5	To provide	the basic knowledge of Optical Fiber and Laser wh	ich is ned	ces	sary	/ to	
	understand	the working of modern engineering tools and techn	iques.				

**Pre-requisites:** Newton's laws of motions, scalar and vectors, electricity and magnetism, basic laws of optics.

### **Course Contents / Syllabus**

#### **UNIT-I** Relativistic Mechanics

8 hours

Frame of reference, Inertial & non-inertial frames, Galilean transformations, Michelson Morley experiment, Postulates of special theory of relativity, Lorentz transformations, Length contraction, Time dilation, Velocity addition theorem, Variation of mass with velocity, Einstein's mass energy relation, Relativistic relation between energy and momentum, Massless particle.

Some engineering applications(qualitative): Global positioning system (GPS), Application to Satellites.

## UNIT-II Quantum Mechanics

8 hours

Introduction to wave-particle duality, de Broglie matter waves, Phase and group velocities, Heisenberg's uncertainty principle and its applications, Wave function characteristics and significance, Time-dependent and time- independent Schrödinger's wave equations, Particle in one-dimensional rigid box, Theory of Quantum excitation of the Higgs field (Higgs Boson or GOD particle)(qualitative).

### **UNIT-III** Wave Optics

10 hours

Coherent sources, Interference in uniform and wedge shaped thin films, Necessity of extended sources, Newton's Rings and its applications, Fraunhofer diffraction at single slit and at double slit, absent spectra, Diffraction grating, grating spectra, Rayleigh's criterion of resolution, Resolving power of grating, Optical filters.

#### **UNIT-IV**

**Semiconductor Physics and Information Storage** 

6 hours

- (a) Introduction to the concept of electrical conductivity, conductivity of conductors and semiconductors, Fermi-Dirac probability distribution function, Position of Fermi level in intrinsic semiconductors and extrinsic semiconductors, variation of Fermi level with temperature (qualitative), Photovoltaic effect, working of a solar cell on the basis of band diagrams and Applications.
- (b) Basics of magnetic, and semiconductor memories

UNIT-V	Fiber Optics & Laser	8 hours
--------	----------------------	---------

Fiber Optics: Introduction to fiber optics, Acceptance angle, Numerical aperture, Normalized frequency, Classification of fiber, Attenuation and Dispersion in optical fibers.

Laser: Absorption of radiation, Spontaneous and stimulated emission of radiation, Einstein's coefficients, Population inversion, Ruby Laser, He-Ne Laser.

Recent applications of optical fibers and Laser (Qualitative): Laser-guided UAV (Drone).

# **Course outcome:** After completion of this course students will be able to:

CO 1	Solve the relativistic mechanics problems	K1,K2,K3
CO 2	Apply the concept of quantum mechanics	K1,K2,K3
CO 3	Apply the laws of optics and their application in various processes	K1,K2,K3
CO 4	Define the laws of semiconductors.	K1,K2
CO 5	Explain the working of modern engineering tools and techniques of optical fiber and laser.	K1,K2

#### **Text books**

- 1. A. Beiser, Concepts of Modern Physics (McGraw Hill)
- 2. Brijlal&Subramanian,Optics (S. Chand)
- 3. Neeraj Mehta, Applied Physics for Engineers (PHI Learning, New)

#### **Reference Books**

- 1. Robert Resnick, Introduction to Special Theory of Relativity (Wiley)
- 2. Katiyar and Pandey, Engineering Physics: Theory and Practical (Wiley India)
- 3. H. K. Malik and A. K. Singh, Engineering Physics- (McGrawHill)
- 4. J.W. Jewett , Jr. and R. A. Serway , Physics for Scientists and Engineers with Modern Physics,7th Edn. (CENGAGE Learning)
- 5. C. Kittel, Solid State Physics,7th Edn. (Wiley Eastern)
- 6. V. Raghavan, Materials Science and Engineering (Prentice Hall, India)
- 7. S.O. Pillai, Solid State Physics,5th Edn (New Age International)
- 8. R. Booker and E. Boysen, Nanotechnology (Wiley Publ.)
- 9. K.Rajagopal, Engineering Physics, 2nd Edn. (PHI Learning)
- 10. G. Aruldhas, Engineering Physics (PHI Learning)
- 11. S.D. Jain and G.S. Sahasrabudhe, Engineering Physics (Universities Press)
- 12. L. F. Bates, Modern Magnetism, (Cambridge Univ. Press)
- 13. F.T.S.Yu, X.-Y.Yang, Introduction to Optical Engineering (Cambridge Univ.Press)
- 14. G.Keiser, Optical Communications Essentials (Tata McGrawHill)

	B. TECH FIRST YEAR					
Course	Course Code   ACSE0202   L T   Cred					Credit
Course '	Title	Problem solving using Advanced Python	3	1	0	4
Course	bject	ive: The objective of the course is to make its s	tude	ents	abl	e
1	To lea	rn the Object Oriented Concepts in Python				
2	To lea	rn the concept of reusability through inheritance and p	olyr	norp	hist	n
3	To im	part the knowledge of functional programming				
4	To lea	rn the concepts of designing graphical user interfaces				
5	To ex	plore the knowledge of standard Python libraries				
Pre-requ	uisites	Students are expected to have basic knowledge of pa	rogra	amn	ning	concepts
of python						
		Course Contents / Syllabus				
UNIT-I		Classes and Objects			8	hours
Introduction	on: Pyt	non Classes and objects, User-Defined Classes, Encap	sula	tion	, Da	ta hiding
, Class Va	Class Variables and Instance Variables, Instance methods, Class method, static methods,					
constructo	structor in python, parametrized constructor, Magic Methods in python, Object as an					
argument,	gument, Instances as Return Values, namespaces					
UNIT-II	UNIT-II Object Oriented Concepts 8 hours					
Introduction	on to tl	ne Specialization, Inheritance, Types of inheritance,	Invo	kin	g th	e Parent
		Method overriding, abstract class, MRO and super (), l	•		-	
_		trospecting types, Introspecting objects, Introspect	ing	sco	pes,	inspect
modules, i	ntrospe	ct tools				
UNIT-III	I	Functional Programming				8 hours
Map, filter	r, Redu	ce, Comprehensions, Immutability, Closures and Deco	orato	ors, g	gene	rators,
Co-routine	es, itera	tors, Declarative programming				
UNIT-IV	T	GUI Programming				8 hours
1.5		ge, Numeric Widgets, Boolean Widgets, Selection Wi	_		_	•
_		cker, Color Picker, Container Widgets, Creating a GUI	Ap	plica	ition	1,
Tkinter, bu						O houng
UNIT-V		Libraries in Python				8 hours
	NumPy: Basic Operation, Indexing, slicing and Iterating, multidimensional arrays, NumPy					
• -	Pata types, Reading and writing data on Files, <b>Pandas:</b> Series and Data Frames, Grouping, ggregation, Merge Data Frames, Generate summary tables, Group data into logical pieces,					
. •	7. /			, 1	•	1 .

NumPy: Basic Operation, Indexing, slicing and Iterating, multidimensional arrays, NumPy Data types, Reading and writing data on Files, Pandas: Series and Data Frames, Grouping, aggregation, Merge Data Frames, Generate summary tables, Group data into logical pieces, Manipulation of data. SciPy: Introduction to SciPy, Create function, modules of SciPy. Matplotlib: Scatter plot, Bar charts, histogram, Stack charts, Legend title Style, Figures and subplots, Plotting function in pandas, Labelling and arranging figures, Save plots. Seaborn: style function, color palettes, distribution plots, category plot, regression plot.

Course	outcome: At the end of course, the student will be abl	e to
CO 1	Define classes and create instances in python	$K_1, K_2$
CO 2	Implement concept of inheritance and polymorphism using python	<b>K</b> <sub>3</sub>
CO 3	Implement functional programming in python	$\mathbf{K}_2$
CO 4	Create GUI based Python application	$K_3$
CO 5	Applythe concept of Python libraries to solve real world problems	$K_3, K_6$

#### Text books

- (1) Magnus Lie Hetland, "Beginning Python-From Novice to Professional"—Third Edition, Apress
- (2) Peter Morgan, Data Analysis from Scratch with Python, AI Sciences
- (3) Allen B. Downey, "Think Python: How to Think Like a Computer Scientist", 2nd edition, Updated for Python 3, Shroff/O'Reilly Publishers, 2016
- (4) Miguel Grinberg, Developing Web applications with python, OREILLY

#### **Reference Books**

- (1) Dusty Phillips, Python 3 Object-oriented Programming Second Edition, O'Reilly
- (2) Burkhard Meier, Python GUI Programming Cookbook Third ,Packt
- (3) DOUG HELLMANN, THE PYTHON 3 STANDARD LIBRARY BY EXAMPLE, :Pyth 3 Stan Libr Exam \_2 (Developer's Library) 1st Edition, Kindle Edition.
- (4) Kenneth A. Lambert, —Fundamentals of Python: First Programs, CENGAGE Learning, 2012.

#### E-books& E-Contents:

- (1)https://www.pdfdrive.com/a-python-book-beginning-python-advanced-python-and-python-exercises-e125280.html
- $(2) \underline{https://www.pdfdrive.com/a-python-book-beginning-python-advanced-python-and-python-e9236005.html$
- (3) <a href="https://www.pdfdrive.com/learn-python-in-one-day-and-learn-it-well-python-for-beginners-with-hands-on-project-the-only-book-you-need-to-start-coding-in-python-immediately-e183833259.html">https://www.pdfdrive.com/learn-python-in-one-day-and-learn-it-well-python-for-beginners-with-hands-on-project-the-only-book-you-need-to-start-coding-in-python-immediately-e183833259.html</a>
- $(4) \underline{https://www.pdfdrive.com/python-programming-python-programming-for-beginners-python-programming-for-intermediates-d180663309.html}$
- (5)<u>https://www.pdfdrive.com/python-programming-python-programming-for-beginners-python-programming-for-intermediates-d180663309.html</u>
- (6) https://realpython.com/tutorials/advanced/

#### **Reference Links**

- Unit 1-https://nptel.ac.in/courses/106/106/106106145/
- Unit-2-https://www.python-course.eu/python3\_inheritance.php
- Unit -3 https://realpython.com/courses/functional-programming-python/
- Unit-4: https://realpython.com/python-gui-tkinter/
- Unit-5: https://nptel.ac.in/courses/106/107/106107220/

https://nptel.ac.in/courses/106/106/106106212/
https://nptel.ac.in/courses/106/105/106105152/
https://www.youtube.com/watch?v=98YeQpmQeH8
https://www.youtube.com/watch?v=u9x475OGj_U
https://www.youtube.com/watch?v=HFW7eA9wUxY
https://www.youtube.com/watch?v=byHcYRpMgI4
https://www.youtube.com/watch?v=9N6a-VLBa2I
https://www.youtube.com/watch?v=Ta1bAMOMFOI
https://www.youtube.com/watch?v=FsAPt 9Bf3U
https://www.youtube.com/watch?v=LwPTfwlry1s
https://www.youtube.com/watch?v=YXPyB4XeYLA
https://www.youtube.com/watch?v=dVr7r7QgLrk&t=21s
Students may follow Links given below to get certification in course of Advanced python
Link for Certification in Python
https://swayam.gov.in/nd1_noc20_cs36/preview

https://swayam.gov.in/nd1 noc20 cs46/preview

	itle French 200 02		
Course Code	AASL0202	LTP	Credit
Course Title	French	200	02
Course objective:	Course objective:		
1	An introduction to French language and culture learn to understand and articulate in day to situations.		
2	The course provides a foundation in the four basic (Listening, Speaking, Reading, and Writing) of lan		

# **Pre-requisite:**

• The student should be able to communicate in English.

# **Course Contents / Syllabus**

UNIT-I	Introduction to French	7 Hours

- ➤ Basic greetings and introductions
- > Differences and similarities between English and French alphabets
- > Recognize and spell simple words and phrases in French
- > Commonly used nouns and adjectives

UNIT-II	Vocabulary Building	8 Hours
---------	---------------------	---------

- ➤ Introduce oneself and others
- > Identify, speak and understand the days of the week/ months/ seasons/colours
- >> Speak and understand simple weather expressions
- > Understand, ask and answer about date of birth/ important dates and age
- > Identify, understand and write numbers from 1-60
- > Use the masculine and feminine of regular nouns and adjectives (petit/ grand/ blond/ rouge/ sympa)

UNIT-III	<b>Everyday Common Simple Sentences</b>	7 Hours
➤ In the city/ n	aming places and buildings	
➤ Means of tra	nsport / basic directions	
>> Listen to, un	derstand, and respond to everyday conversation	
> Respond to q	uestions about ourselves and family members	
> Use the sing	ular and plural of regular nouns (-s).	
UNIT-IV	Reading	10 Hours
	groceries and meal	
> Everyday life	-	
➤ Making appo		
➤ Use definite	and indefinite articles.	
UNIT-V	Writing	8 Hours
➤ Fill in a simp	ole form ( fiched'inscription/ carte d' identité)	
➤ Describe pict	tures (Speak and Write)	
>> Write a short	text on oneself	
Course outcome At the end of the co	ourse students will be able to	
CO 1	Recognize the basic sounds, letters, numbers, words and phrases of French.	
CO 2	Develop basic French vocabulary	
CO 3	Use simple phrases in real life conversations	
CO 4	Read simple sentences	

Write simple sentences and fill in a form

CO 5

		<b>B.TECH FIRST YEAR (Foreign Language)</b>		
Course (	Code	AASL0203	LTP	Credit
Course 7	Γitle	German	200	02
Course	objective:		<b>,</b>	
1		ntroduction to German language and culture. Students wil stand and articulate in day to day real-life situations.	ll learn to	
2		ourse provides a foundation in the four basic skills LSRW (Listing, Reading, and Writing) of language learning.	ening,	
	<b>quisites:</b> The student sh	nould be able to communicate in basic English.		
		Course Contents / Syllabus		
UNIT-	[	Introduction to German	5 Ho	ours
> si	ersonal pronomple sentencerb conjugati	ce,		6 Hou
<ul><li>&gt; h</li><li>&gt; r</li></ul>	obbies, numbers, mor	nilding – the alphabet,  nths, seasons  icles, singular and plural forms		
UNIT-	III	Everyday common simple sentences		5 Houi
means of Grammar	transport, bas : definite and	ces and buildings, ic directions indefinite articles; ht; imperative		
UNIT-	IV	Reading		7 Hou
Grammar Everyday Grammar Leisure a	the accusative life, telling times: prepositions ctivity, celebr	me, making appointments am, um, von. bis; modal verbs, possessive articles		

Contacts, filling basic information and forms

Grammar: dative

A short text about oneself. Grammar: changing prepositions

Professions

Grammar: perfect tense Clothes Health and the body Grammar: perfect tense and dative Grammar: the imperative and modal verbs

#### **Course outcome:**

At the end of the course students will be able to

CO 1	Understand and be familiar with basic German and the culture	
CO 2	Recognise the foundational vocabulary	
CO 3	Use simple phrases in everyday conversations	
CO 4	Read simple sentences	
CO 5	Write simple sentences	

#### Text books

- 1. NETZWERK Deutsch alsFremdsprache A1(Goyal, New Delhi, 2015)
- 2. Lagune 1
- 3. Schulz-Griesbach: Deutsch alsFremdsprache. Grundstufe in einem Band (for Grammar)

#### **Online Practice Material**

- 1. https://www.goethe.de/en/spr/kup/prf/prf/sd1/ueb.html
- 2. <a href="http://www.deutschkurse.passau.de/JM/images/stories/SKRIPTEN/a1\_skript\_gr.pdf">http://www.deutschkurse.passau.de/JM/images/stories/SKRIPTEN/a1\_skript\_gr.pdf</a>
- 4. https://www.schubert-verlag.de/aufgaben/arbeitsblaetter\_a1\_z/a1\_arbeitsblaetter\_index\_z.htm

В.Т	TECH FIRST YEAR (Foreign	Language)	
<b>Course Code</b>	AASL0204	LTP	Credit
Course Title	Japanese	2 00	02
Course objective:			
1	An introduction to Japanese lan	guage and cultur	e. Students will
	learn to understand and articulate	in day to day rea	l-life situations.
2	The course provides a foundation	n in the four bas	sic skills LSRW
	(Listening, Speaking, Reading, ar	nd Writing) of lan	nguage learning.

## **Pre-requisites:**

The student should be able to communicate in basic English.

The student should be keen to learn the language.

# **Course Contents / Syllabus**

e e e e e e e e e e e e e e e e e e e		
UNIT-I	Introduction to Japanese	8 Hours

Introduction to Japanese alphabet (Hirangana), phonetics and pronunciation.

- Introducing ourselves and others,
- Introduction to Japanese Language
- Types of Japanese scripts- HIRANGANA, KATAKANA,
- Basic pronunciation rules
- Time and numbers telling and asking the time, counting cardinal numbers,
- Grammar different types of verbs, nouns number & gender, pronouns, present and simple past tense.

# UNIT-II Vocabulary building 8 Hours

Use simple sentences to answer basic personal questions

- Expressing gratitude
- Invitations
- Talking about plans
- Holidays
- Hotels & restaurants
- Town & country

Word order – sentence,	question,	negative
------------------------	-----------	----------

UNIT-III	Everyday common simple sentences	8 Hours
UNII-III	Everyuay common simple sentences	0 110u1 S

- Customer and shopkeeper
- Making a request
- Home/ Relatives/ Fruits/ Vegetables/Animals Grammar- Singular vs. Plural Question formation

#### **UNIT-IV**

# Reading

8 Hours

- Transportation
- Week /Month names
- Shopping

Basic Japanese grammar rules – particles:  $\mathfrak{D}$  (ka),  $\mathfrak{L}$  (wa),  $\mathfrak{O}$  (no),  $\mathfrak{L}$  (to),  $\mathfrak{T}$  (o),  $\mathfrak{L}$  (ni),  $\mathfrak{L}$  (mo),  $\mathfrak{D}$  (ga),  $\mathfrak{D}$  (ya).

Grammar- Present, Past, Future

#### **UNIT-V**

### Writing

8 Hours

• Write short text on oneself

Grammar- Pronouns – subject, object, possessive, Modal verbs

#### **Course outcome:**

At the end of the course students will be able to

CO1	understand the basics of Japanese Language and its script.
CO2	recognise the foundational vocabulary.
CO3	use simple phrases in everyday conversations.
CO4	read simple sentences.
CO5	write simple sentences

#### **References:**

- https://www.youtube.com/watch?v=6p9Il\_j0zjc&ab\_channel=LearnJapanesewithJapanesePod101.com
- <a href="https://books.google.co.in/books?id=4nHnMa4ZwMC&newbks=0&printsec=frontcover&dqminna+no+nih-ongo&hl=en&source=newbks\_fb&redir\_esc=y#v=onepage&q=minna%20no%20nihongo&f=false">https://books.google.co.in/books?id=4nHnMa4ZwMC&newbks=0&printsec=frontcover&dqminna+no+nih-ongo&hl=en&source=newbks\_fb&redir\_esc=y#v=onepage&q=minna%20no%20nihongo&f=false</a>

			B. TECH F	TRST YEA	AR		
Course	e Code	AAS0251A	4			LTP	Credit
Course	e Title	ENGINEER	RING PHYSIC	S LAB		002	1
		S	Suggested list	of Experi	ment		
Sr.	Name of H	Experiment					
No.	(Minimum	Ten experin	ments should	be perform	ed)		
1	To determin	e the waveleng	gth of monochro	omatic light b	y Newton's ring	g.	
2		the focal length mbination of two	gth of two lense wo lenses.	es by nodal sl	ide and to verif	y the formula	for the focal
3	To determine	e the specific r	rotation of cane	sugar solutio	n using Polarim	neter.	
4			gth of spectral li				
5	To determin	e the specific r	resistance of a g	iven wire usi	ng Carey Foster	r's bridge.	
6		e variation of nate the radius	magnetic field	along the ax	is of current ca	arrying - Circu	lar coil and
	then to estim	nate the radius	of the con.				
7	To verify Sto	efan's Law by	electrical metho	od.			
8	To Study th	e Hall effect a	and determine t	he Hall Coe	fficient, carrier	density and m	nobility of a
	given semice	onductor mater	rial using hall et	ffect setup.			
9	To determin	e the energy ba	and gap of a giv	en semicond	uctor material.		
10			t of viscosity of				
11	Calibration of	of a voltmeter	using potention	neter.			
12	Calibration o	of a ammeter us	sing potentiome	ter.			
13	To determin	e E.C.E. of co	pper using Tang	gent or Helml	noltz galvanome	eter.	
14	To determin method.	e the magnetic	susceptibility of	of a ferromag	netic salt (FeCl	3) by using Qu	incke's tube
15	To study the ferromagnet	=	urve and then	to estimate 1	he retentively a	and coercivity	of a given
16	To determin	e the angle of	divergence of la	ser beam usi	ng He-Ne Lasei	r.	
17	To determin	e the waveleng	gth of laser usin	g diffraction	grating.		
18	To determin	e the numerica	al aperture of op	tical fiber.			

Lab C	ourse Outcome: After completion of this course students willbeable to:
CO 1	Apply the practical knowledge of the phenomenon of interference, diffraction and polarization.
CO 2	Understand energy band gap and resistivity.
CO 3	Develop the measurement techniques of magnetism.
CO 4	Analyze the flow of liquids.
Link:	
Unit 1	https://www.youtube.com/watch?v=lzBKlY4f1XA&list=PL10WTjZXSIlHKMnU4UCxpPsH-yAf_n1O6&index=11
Unit 2	http://nptel.ac.in/, http://www.mit.edu/
Unit 3	https://www.youtube.com/watch?v=bWTxf5dSUBE ,http://ocw.mit.edu/ http://nptel.ac.in/
Unit 4	https://www.youtube.com/watch?v=6vyYRnLvnqI
Unit 5	https://www.youtube.com/watch?v=0GD-18Jqnro, https://www.youtube.com/watch?v=dQhhcgn8YZo

B. TECH FIRST YEAR				
Lab Co	de ACSE0252	LTP	Credit	
Lab Tit	le Problem Solving using Advanced Python Lab	002	1	
Course	outcome: At the end of course, the student will be ab	le to		
CO 1	Write programs to create classes and instances in python		$K_1, K_3$	
CO 2	write programs to Implement concept of inheritance and polusing python	ymorphism	K <sub>2</sub> , K <sub>3</sub>	
CO 3	Write programs using functional programming in python		K <sub>4</sub>	
CO 4	write programs to create GUI based Python application		K <sub>3</sub> , K <sub>4</sub>	
CO 5	Developing real life applications using python libraries to solve problems	real world	K <sub>4</sub> , K <sub>6</sub>	

# **List of Experiment:**

S.No.	Name of Experiment
	Class and Methods
1	Python program to demonstrate instantiating a class.
2	Python program to demonstrate use of class method and static method
3	Python program to implement constructors.
4	Python program to show that the variables with a value assigned in the class
	declaration, are class variables and variables inside methods and constructors are
	instance variables.
5	Python program to create Bank-account class with deposit, withdraw function
	Inheritance
6	Python program to demonstrate single inheritance
7	Python program to demonstrate multilevel inheritance
8	Python program to demonstrate multiple inheritance
9	Python program to demonstrate hierarchical inheritance
10	Python program to demonstrate hybrid inheritance
	Polymorphism
11	Python program to demonstrate in-built polymorphic function
12	Python program to demonstrate user defined polymorphic functions
13	Python program to demonstrate method overriding
	Functional Programming
14	Python program to demonstrate working of map

15	Python program to demonstrate working of filter
16	Python program to demonstrate working of reduce
17	Python program to demonstrate immutable data types
18	Python program to demonstrate Monkey Patching in Python
19	Python program to demonstrate decorators with parameters in python
20	Python program to demonstrate conditional decorators
21	Python program to demonstrate nested decorators
22	Python program to demonstrate chain multiple decorators
23	Python program to demonstrate use of generators
24	Python program to demonstrate working of iterators
25	Write a Python program to create a table and insert some records in that table. Finally
	selects all rows from the table and display the records.
	GUI Programming
26	Python Program to understand working of various Tkinter widgets
27	Create a Distance-time GUI calculator using Tkinter
28	Write a NumPy program to calculate the difference between the maximum and the
	minimum values of a given array along the second axis.
29	Write a Python program to create a 2-D array with ones on the diagonal and zeros
	elsewhere. Now convert the NumPy array to a SciPy sparse matrix in CSR format.
30	Write a Python program to add, subtract, multiple and divide two Pandas Series.
31	Write a program to Create Your Plot using python. Also add and delete axes.
32	Write a program to plot data using seaborn and show the plot.

			B. TECH FIRST YEAR		
Cou	rse Code	AME0252		LTP	Credit
Cou	rse Title	Engineeri	ng Graphics & Solid Modelling	003	1.5
Cou	rse object	ive:	<u>,                                      </u>		
1	To famili	arize the stu	idents with the concepts of Engineering Graphics and p	orovide	
	understar scales, cu	•	drafting, principles, instruments, standards, convention	ns of drawii	ngs,
2	To impar	t knowledge	e about projections of point, lines and planes.		
3			s able tounderstandorthographic projections of simple s	solids and t	heir
			ment of curves for lateral surfaces		
4			le to prepare engineering drawing using CAD software		
5	l .		le to prepare engineering drawing using CREO softwar	re.	
Pre-	requisites	: Knowledg	ge of basic geometry.		
			Course Contents / Syllabus		
UNI	T-I		Introduction		6 hours
Introd	duction to er	ngineering g	raphics, Convention for Lines and their uses, Symbols	for differe	ent materials
and si	urface finish	, Methods o	of dimensioning, Scales, Cycloidal curves and involutes	s. (1 Sheet)	
UNI	T-II		Projection of points, lines and planes		6 hours
Projec	ction of poir	nts, lines and	l planes. (1 Sheet)	<u>'</u>	
UNI	T-III		Projection of solids and Sections of solids a	nd	6 hours
			Development of surfaces		
Ortho	graphic pro	jections of r		 Developme	ent of lateral
	ographic process of regula	=	regular solids. Projection of section of regular solids.	Developme	ent of lateral
surfac		=	regular solids. Projection of section of regular solids.	Developme	ent of lateral  9 hours
surfac UNI	ces of regula	r solids(2sh	regular solids. Projection of section of regular solids.		9 hours
surface UNI Introd	ces of regula  T-IV  duction to Co	omputer Aic	regular solids. Projection of section of regular solids. eet)  Introduction to CAD	ds (Array,	9 hours
uni Uni Introd fillet,	T-IV duction to Contampler, ha	omputer Aichtch etc.), A	regular solids. Projection of section of regular solids.  eet)  Introduction to CAD  ded Drawing: Drawing practice using various comman	ds (Array, and relativ	9 hours block, scale, e coordinate
UNI Introd fillet, system	T-IV duction to Contamination chamfer, hams, Drawin	omputer Aich etc.), A	regular solids. Projection of section of regular solids. eet)  Introduction to CAD ded Drawing: Drawing practice using various comman bsolute coordinate systems, Polar coordinate systems	ds (Array, and relativ polygons,	9 hours block, scale, e coordinate ellipse etc,
UNI Introd fillet, system Draw	T-IV duction to Contample, hams, Drawing practice	omputer Aich etc.), A g practice u using 3D p	regular solids. Projection of section of regular solids.  eet)  Introduction to CAD  ded Drawing: Drawing practice using various comman bsolute coordinate systems, Polar coordinate systems using dimensioning, Drawing of 2D planes; circle,	ds (Array, and relativ polygons,	9 hours block, scale, e coordinate ellipse etc,
UNI Introd fillet, system Draw	T-IV duction to Contample, has, Drawing practice we command	omputer Aich etc.), A g practice u using 3D p	regular solids. Projection of section of regular solids.  eet)  Introduction to CAD  ded Drawing: Drawing practice using various comman bsolute coordinate systems, Polar coordinate systems using dimensioning, Drawing of 2D planes; circle, primitives; Drawing of cone Prism, pyramid etc.; Creater of the coordinate systems are considered by the coordinate systems are coordinate systems.	ds (Array, and relativ polygons,	9 hours block, scale, e coordinate ellipse etc,
UNI Introc fillet, system Draw revolution	T-IV duction to Contact chamfer, hams, Drawing ing practice we command	omputer Aich etc.), A g practice u using 3D p	regular solids. Projection of section of regular solids.  eet)  Introduction to CAD  ded Drawing: Drawing practice using various comman bsolute coordinate systems, Polar coordinate systems using dimensioning, Drawing of 2D planes; circle, primitives; Drawing of cone Prism, pyramid etc.; Crea drawings of various mechanical systems. (4 Sheets)	ds (Array, and relativ polygons, te solids us	9 hours block, scale, e coordinate ellipse etc. sing extrude. 9 hours
UNI Introd fillet, system Draw revolution UNI Introd	T-IV duction to Contample chamfer, hams, Drawing ing practice we command T-V duction to Contample chamfer.	omputer Aichtch etc.), A g practice u using 3D p ls, Working	regular solids. Projection of section of regular solids.  eet)  Introduction to CAD  ded Drawing: Drawing practice using various comman bsolute coordinate systems, Polar coordinate systems using dimensioning, Drawing of 2D planes; circle, primitives; Drawing of cone Prism, pyramid etc.; Crea drawings of various mechanical systems. (4 Sheets)  Introduction to CREO	ds (Array, and relativ polygons, te solids us	9 hours block, scale, e coordinate ellipse etc. sing extrude, 9 hours tive, feature
UNI Introd fillet, system Draw revolu UNI Introd based	T-IV duction to Contain the Co	omputer Aid atch etc.), A g practice using 3D p ls, Working REO Paramaties- inferent	regular solids. Projection of section of regular solids.  eet)  Introduction to CAD  ded Drawing: Drawing practice using various comman bsolute coordinate systems, Polar coordinate systems using dimensioning, Drawing of 2D planes; circle, primitives; Drawing of cone Prism, pyramid etc.; Creat drawings of various mechanical systems. (4 Sheets)  Introduction to CREO  metric, features of CREO, concepts- modeling, parameters.	ds (Array, and relativ polygons, te solids us	9 hours block, scale e coordinate ellipse etc. sing extrude  9 hours tive, feature n, etc, sketch
UNI Introd fillet, system Draw revolu UNI Introd based	ces of regula  T-IV  duction to Contample, has ms, Drawin ing practice we command  T-V  duction to Contample, has the command in the command	omputer Aid atch etc.), A g practice using 3D p ls, Working REO Paramaties- inferent	regular solids. Projection of section of regular solids.  eet)  Introduction to CAD  ded Drawing: Drawing practice using various comman bsolute coordinate systems, Polar coordinate systems using dimensioning, Drawing of 2D planes; circle, primitives; Drawing of cone Prism, pyramid etc.; Creat drawings of various mechanical systems. (4 Sheets)  Introduction to CREO  metric, features of CREO, concepts- modeling, parametrice lines, center lines, circle, arc, ellipse, rectangle, slo	ds (Array, and relativ polygons, te solids us	9 hours block, scale e coordinate ellipse etc. sing extrude  9 hours tive, feature n, etc, sketch
UNI Introd fillet, syster Draw revolv UNI Introd based tools- (4 She	ces of regula  T-IV  duction to Contample, has ms, Drawing ing practice we command  T-V  duction to Color sketch entire fillet, chambeets)	omputer Aid omputer Aid ontch etc.), A g practice u using 3D p lls, Working REO Param ities- inferentier, offset, t	regular solids. Projection of section of regular solids.  eet)  Introduction to CAD  ded Drawing: Drawing practice using various comman bsolute coordinate systems, Polar coordinate systems using dimensioning, Drawing of 2D planes; circle, primitives; Drawing of cone Prism, pyramid etc.; Creat drawings of various mechanical systems. (4 Sheets)  Introduction to CREO  etric, features of CREO, concepts- modeling, parametrice lines, center lines, circle, arc, ellipse, rectangle, slottrim, extend, split, mirror, move, copy, rotate, scale, strim, extend, split, mirror, move, copy, rotate, scale, strim.	ds (Array, and relativ polygons, te solids us ric, associants, polygor retch etc. d	9 hours block, scale, e coordinate ellipse etc., sing extrude.  9 hours tive, feature n, etc, sketch
UNI Introd fillet, syster Draw revolv UNI Introd based tools- (4 She	rse outcor	omputer Aid atch etc.), A g practice using 3D p ls, Working REO Paramaties- inferenter, offset, the control of	regular solids. Projection of section of regular solids.  eet)  Introduction to CAD  ded Drawing: Drawing practice using various comman bsolute coordinate systems, Polar coordinate systems using dimensioning, Drawing of 2D planes; circle, primitives; Drawing of cone Prism, pyramid etc.; Creat drawings of various mechanical systems. (4 Sheets)  Introduction to CREO  metric, features of CREO, concepts- modeling, parametrice lines, center lines, circle, arc, ellipse, rectangle, slo	ds (Array, and relativ polygons, te solids us	9 hours block, scale e coordinate ellipse etc. ing extrude  9 hours ative, feature a, etc, sketch imensioning

CO 2	Draw and develop the projections of points lines and planes.	$K_1, K_2$
CO 3	Draw orthographic projection of solids and their sections and draw the lateral surfaces.	K <sub>3</sub>
CO 4	Apply CAD software to draw 2D and 3D drawing.	K <sub>2</sub>
CO 5	Apply CREO software to draw 2D and 3D drawing.	$K_2, K_3$

#### **Text books**

A Textbook of Engineering Drawing- Dr R.K. Dhawan, S.Chand Publication, Revised edition-2015

Engineering Graphics and Design- P.S. Gill, Katson books, Revised edition-2018

#### **Reference Books**

- (1) **Engineering Drawing** N.D. Bhatt & V.M. Panchal, 48thedition, 2005- Charotar Publishing House, Gujarat.
- (2) **Computer Aided Engineering Drawing** S. Trymbaka Murthy, I.K. International Publishing House Pvt. Ltd., New Delhi, 3<sup>rd</sup>revised edition-2006

#### Video links

Unit 1

https://www.youtube.com/watch?v=uojN7SOHPBw

https://youtu.be/w2-a\_EzO4-Q

https://www.youtube.com/watch?v=n9iQcttWHAo

Unit 2

https://www.youtube.com/watch?v=fK4h5gM73w8&list=PLIhUrsYr8yHxEk\_Jv8yOatnDcr6KYK3j https://www.youtube.com/watch?v=FtugLo9DMw8&list=PLIhUrsYr8yHz\_FkG5tGWXaNbIxVcibQvV https://www.youtube.com/watch?v=AoNIOxnxDO0&list=PLIhUrsYr8yHx7TVB51jN3HZVyW3R6RiBg

Unit 3

https://www.youtube.com/watch?v=YV4RZNQ2yB8&list=PLIhUrsYr8yHxARPzEFz1nXgt8j6xF\_tEm https://www.youtube.com/watch?v=vlYAGkWmiW8&list=PLIhUrsYr8yHwdB96ft6c0Uwc4SDCLuG1v&index=5 https://www.youtube.com/watch?v=Vo9LC9d7FQA&list=PLIhUrsYr8yHxVky7bfrnbRcdXcHjT\_K83&index=1 youtube.com/watch?v=t9gepMkey0w&list=PLItCiRV7ABU4SUL7gYOSiwmMlN1t -gQl&index=2

#### Unit 4

https://www.youtube.com/watch?v=ifM0JQ6-Nus

https://www.youtube.com/watch?v=tHrfxjgFQt8

https://www.youtube.com/watch?v=c1kGuiYEHh0

https://www.youtube.com/watch?v=UKpCFYWK7q4&t=14s

https://www.youtube.com/watch?v=R8Hd7DUZcF0

https://www.youtube.com/watch?v=rzXWDgfcxec

https://www.youtube.com/watch?v=QnN8A1mIUYY

https://www.youtube.com/watch?v=Gx3yy5lKumA

https://www.youtube.com/watch?v=tnylweRokkw

Unit 5

https://www.youtube.com/watch?v=sVWsUS 7V6s

https://www.youtube.com/watch?v=KsMil9ND5E8

 $\underline{https://www.youtube.com/watch?v=GGxmUWBoqcg}$ 

B. TECH FIRST YEAR							
<b>Course Co</b>	de AME025	52	LTP	Credit			
<b>Course Tit</b>	le Engineer	Engineering Graphics & Solid Modelling		1.5			
	1	Suggested list of Experiment					
Sheet No.	Experiment	Name of Experiment					
	No.						
1.	1	To draw plain scale and diagonal scale.					
2.	1	To draw projection of points, lines and planes.					
3.	1	To draw orthographic projection of regular so	lids.				
	2	To draw section of regular solids.					
4.	1	To draw development of lateral surfaces of sir	nple solids.				
	2	To draw cycloidal or involute curve.					
5.	1	Initiating the Graphics Package; Setting the I	paper size, space	e; setting the			
		limits, units; use of snap and grid commands in	n AutoCAD				
6.	1	To create 2D view of a center pin with given di					
	2	To create 2D view of abase plate with given dimensions in AutoCAD.					
	3	To create 2D view of a bush with given dimens	sions in AutoCA	D.			
7.	1	To create 3D view of a washer in AutoCAD.					
, · · · · · · · · · · · · · · · · · · ·	2	To create 3D view of a guide pin in AutoCAD	•				
	3	To create 3D view of a lock nut in AutoCAD.					
8.	1	To create drawings of given machine compone	ents in AutoCAL	).			
9.	1	To understand basic of CREO					
	2	To understand basic sketching in CREO					
10.	1	To understand basic par modelling in CREO u	=	ptions aiding			
		constructions like extrude, hole, ribs, shell etc.					
11.	1	Introduction to CREO Parametric 'sketch feat	ures' (revolve, s	weep, helical			
		sweep, sweep blend etc.					
12.	1	Introduction to CREO Parametric 'edit feature	es' (group, copy	, mirror tool)			
		and 'place features' (holes, shells and drafts).					